Vishay Angstrohm



Hermetic Metal Film Resistors, Military/Established Reliability, MIL-PRF-55182 Qualified, Type RNR, Characteristics E and C



For the highest degree of reliability, stability and uniformity of construction, Vishay Angstrohm hermetically-sealed metal film resistors are unquestionably the first choice. The true glass-to-metal hermetic enclosure seals the resistor element in an inert gas atmosphere and protects it from virtually all adverse environmental influences. The glass enclosure will withstand in excess of 3000 psi external pressure without leakage. The reliability and stability of Vishay Angstrohm hermetically-sealed resistors have been established by their use in nearly every military, missile, aerospace and oceangraphy program having the most demanding applications and the most hostile environments.

FEATURES

- Qualified to MIL-PRF-55182 Characteristics E and C (E only for RNR75)
- Performance exceeds the requirements of MIL-PRF-55182
- · "S" Level reliability
- Hermetic glass enclosure is impervious to harmful environments
- · Inert gas filled
- Low noise (- 40 dB)
- Standard lead on the RNR product is solderable and on the RNN is weldable
- MODEL RNC: For characteristics E and C (per MIL-PRF-55182) terminal model RNR shall be used as a substitute.
- For MIL-PRF-55182 Characteristics J, H and K product, see Vishay Dale's ERC (Military RNC/RNR) data sheet

STANDARD ELECTRICAL SPECIFICATIONS									
VISHAY ANGSTROHM MODEL	MIL- PRF- 55182 STYLE	POWER RATING		MAXIMUM WORKING	TEMPERATURE CHARACTERISTIC (1)	RESISTANCE TOLERANCE	QUALIFIED RESISTANCE RANGE $^{(2)}(\Omega)$		LIFE FAILURE
		<i>P</i> _{70 °C} W	<i>P</i> _{125 °C} W	VOLTAGE	(ppm/°C)	(%)	MIN.	MAX.	RATE (3)
HDN55	RNR55, RNN55	0.125	0.10	200	E = ± 25 C = ± 50	$B = \pm 0.1$ $D = \pm 0.5$ $F = \pm 1.0$	10	1.21M	M, P, R, S
HDN57	RNR57, RNN57	0.25	0.125	250	E = ± 25 C = ± 50	F = ± 1.0	49.9	200K	M, P, R, S
HDN60	RNR60, RNN60	0.25	0.125	250	E = ± 25 C = ± 50	$B = \pm 0.1$ $D = \pm 0.5$ $F = \pm 1.0$	10	2.49M	M, P, R, S
HDN65	RNR65, RNN65	0.50	0.25	300	E = ± 25 C = ± 50	$B = \pm 0.1$ $D = \pm 0.5$ $F = \pm 1.0$	24.9	4.99M	M, P
HDN70	RNR70, RNN70	0.75	0.50	350	E = ± 25 C = ± 50	$B = \pm 0.1$ $D = \pm 0.5$ $F = \pm 1.0$	24.9	4.99M	M, P
HDN75	RNR75, RNN75	2.0	1.0	750	E = ± 25	$B = \pm 0.1$ $D = \pm 0.5$ $F = \pm 1.0$	49.9	1.21M	М

Notes:

Document Number: 66001 Revision: 03-Jul-08

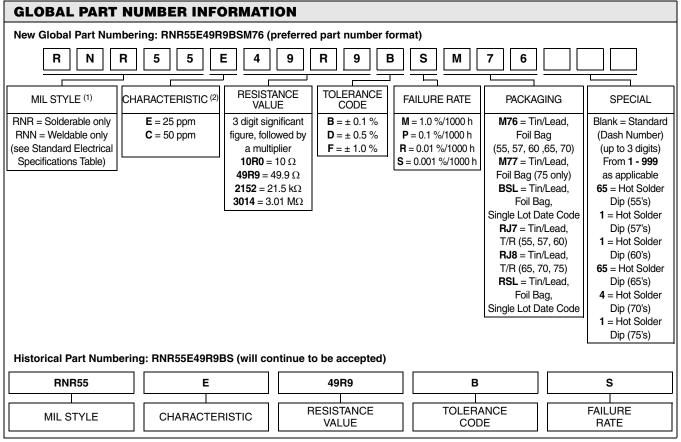
⁽¹⁾ Temperature characteristics E and C designate hermetically-sealed enclosure.

⁽²⁾ Standard resistance values should be selected from the Resistance-Tolerance Decade table. B tolerance available in all values.

⁽³⁾ Contact factory for current QPL failure rates.

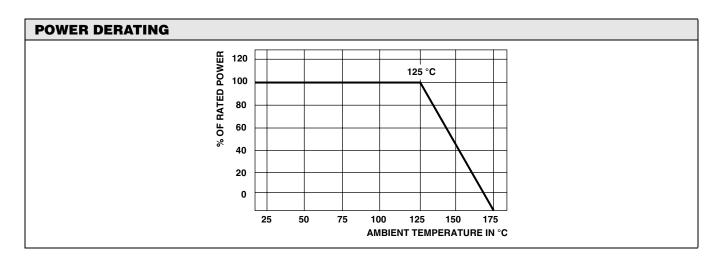
HDN (Military RNR/RNN)

Hermetic Metal Film Resistors, Military/Established Reliability, MIL-PRF-55182 Qualified, Type RNR, Characteristics E and C Vishay Angstrohm



Notes

- (1) MODEL RNC: For characteristics C and E (per MIL-PRF-55182) terminal model RNR shall be used as a substitute
- (2) For RNR75 only: Characteristic J (± 25 ppm/°C) is also available



CAGE CODE: 17745

HDN (Military RNR/RNN)

Vishay Angstrohm

Hermetic Metal Film Resistors, Military/Established Reliability, MIL-PRF-55182 Qualified, Type RNR, Characteristics E and C



MARKING				
55, 57	EXAMPLE RNR55C1002FS			
- Date Code, RTC Code	005C			
- Resistance Code	1002			
- Tolerance, Failure Rate, Terminal, JAN	FSRJ			
- Manufacturer Identification	Α			
60, 65, 70, 75	EXAMPLE RNR60E2501FS			
- Source Code	17745			
- Date Code, JAN	0005J			
- Style, Size, RTC Code	RNR60E			
- Resistance Code, Tolerance, Failure Rate	2501FS			

COMPARISON OF VISHAY ANGSTROHM CHARACTERISTICS TO MIL SPECIFICATION LIMIT (1)								
MILITARY STYLE (RNR/RNN)	LOAD LIFE Limit ± 2.0 %	MOISTURE (2) Limit ± 0.2 %	SHOCK Limit ± 0.2 %	VIBRATION Limit ± 0.2 %	HIGH TEMPERATURE EXPOSURE Limit ± 2.0 %	LOW TEMPERATURE OPERATION Limit ± 0.15 %	RESISTANCE TO SOLDERING HEAT Limit ± 0.1 %	
55	< 0.2 %	< 0.03 %	< 0.02 %	< 0.02 %	< 0.4 %	< 0.004 %	< 0.02 %	
57	< 0.3 %	< 0.02 %	< 0.01 %	< 0.01 %	< 0.3 %	< 0.005 %	< 0.01 %	
60	< 0.3 %	< 0.03 %	< 0.01 %	< 0.01 %	< 0.4 %	< 0.004 %	< 0.02 %	
65	< 0.5 %	< 0.03 %	< 0.01 %	< 0.01 %	< 0.4 %	< 0.003 %	< 0.01 %	
70	< 0.6 %	< 0.01 %	< 0.01 %	< 0.01 %	< 0.4 %	< 0.006 %	< 0.01 %	
75	< 0.5 %	< 0.02 %	< 0.01 %	< 0.01 %	< 0.3 %	< 0.010 %	< 0.01 %	

Notes

Document Number: 66001 Revision: 03-Jul-08

⁽¹⁾ This typical data is taken from the average resistance shifts from numerous values. The actual shifts are dependent on the value.

⁽²⁾ Any shift during moisture testing is due to the "load" (mini-load life) portion of the test and not due to the effect of moisture

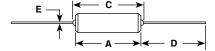




Hermetic Metal Film Resistors, Military/Established Reliability, MIL-PRF-55182 Qualified, Type RNR, Characteristics E and C

Vishay Angstrohm

DIMENSIONS PER MIL-PRF-55182 in inches [millimeters]





VISHAY ANGSTROHM MODEL	MIL- PRF- 55182 STYLE	A LENGTH	B DIAMETER	C CL TO CL (MAX.)	D LENGTH ± 0.125 [± 3.18]	E DIAMETER ± 0.002 [± 0.051]	D APPROX. WEIGHT (g)
HDN55	RNR55, RNN55	0.250 + 0.031 - 0.046 [6.35 + 0.78 - 1.17]	0.109 ± 0.031 [2.77 ± 0.78]	0.379 [9.63]	1.50 [38.10]	0.025 [0.635]	0.337
HDN57	RNR57, RNN57	0.281 ± 0.062 [7.14 ± 1.57]	0.155 ± 0.015 $[3.94 \pm 0.38]$	0.467 [11.86]	1.25 [31.75]	0.025 [0.635]	0.405
HDN60	RNR60, RNN60	0.375 + 0.062 - 0.115 [9.53 + 1.57 - 2.92]	0.125 ± 0.040 [3.18 ± 1.02]	0.561 [14.25]	1.50 [38.10]	0.025 [0.635]	0.450
HDN65	RNR65, RNN65	0.625 + 0.031 - 0.094 [15.8 + 0.787 - 2.39]	0.188 + 0.062 - 0.031 [4.78 + 1.57 - 0.787]	0.780 [19.81]	1.50 [38.10]	0.025 [0.635]	1.30
HDN70	RNR70, RNN70	0.750 + 0.125 - 0.250 [19.05 + 3.18 - 6.35]	0.250 + 0.078 - 0.090 [6.35 + 1.98 - 2.29]	0.939 [23.85]	1.50 [38.10]	0.032 [0.813]	1.44
HDN75	RNR75, RNN75	1.062 ± 0.062 [26.98 ± 1.58]	0.375 + 0.062 - 0.150 [9.53 + 1.57 - 3.81]	1.186 [30.12]	1.50 [38.10]	0.032 [0.813]	2.500



Vishay

Disclaimer

All product specifications and data are subject to change without notice.

Vishay Intertechnology, Inc., its affiliates, agents, and employees, and all persons acting on its or their behalf (collectively, "Vishay"), disclaim any and all liability for any errors, inaccuracies or incompleteness contained herein or in any other disclosure relating to any product.

Vishay disclaims any and all liability arising out of the use or application of any product described herein or of any information provided herein to the maximum extent permitted by law. The product specifications do not expand or otherwise modify Vishay's terms and conditions of purchase, including but not limited to the warranty expressed therein, which apply to these products.

No license, express or implied, by estoppel or otherwise, to any intellectual property rights is granted by this document or by any conduct of Vishay.

The products shown herein are not designed for use in medical, life-saving, or life-sustaining applications unless otherwise expressly indicated. Customers using or selling Vishay products not expressly indicated for use in such applications do so entirely at their own risk and agree to fully indemnify Vishay for any damages arising or resulting from such use or sale. Please contact authorized Vishay personnel to obtain written terms and conditions regarding products designed for such applications.

Product names and markings noted herein may be trademarks of their respective owners.

Revision: 18-Jul-08

Document Number: 91000 www.vishay.com