


ROHS Compliant

Model G150N50W4A

Flange Mount Termination 150 Watts, 50Ω





Features:

- RoHS Compliant
- 150 Watts
- DC 2.7 GHz
- AIN Ceramic
- Non-Nichrome Resistive Element
- Low VSWR
- 100% Tested

Description

The G150N50W4A is high performance Aluminum Nitride (AIN) flange mount termination intended as a cost competitive alternative to Beryllium Oxide (BeO). The termination is well suited to all cellular frequency bands such as; AMPS, GSM, DCS, PCS, PHS and UMTS. The high power handling makes the part ideal for terminating circulators, and for use in power combiners. The termination is also RoHS compliant!

General Specifications

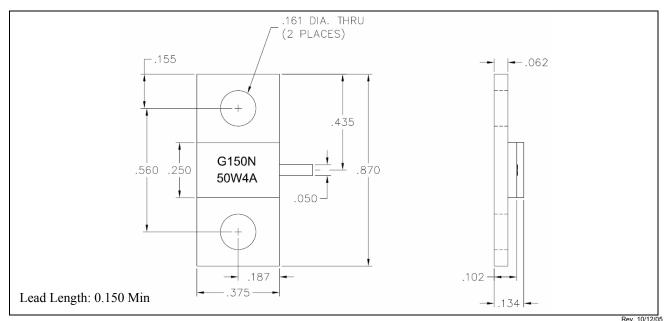
Resistive Element Thick Film
Substrate AIN Ceramic
Cover Alumina Ceramic
Mounting Flange Nickel Plated Copper

Tolerance is ± 0.010 ", unless otherwise specified. Designed to meet of exceed applicable portions of MIL-E-5400. All dimensions in inches.

Electrical Specifications

Specification based on unit properly installed using suggested mounting instructions and a 50 ohm nominal impedance. **Specifications subject to change.**

Outline Drawing







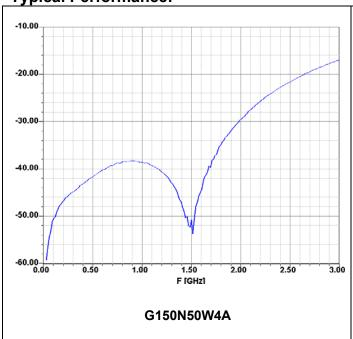
Available on Tape and Reel For Pick and Place Manufacturing.

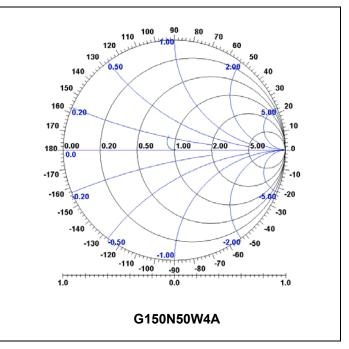
USA/Canada: (315) 432-8909 Toll Free: (800) 544-2414 Europe: +44 2392-232392



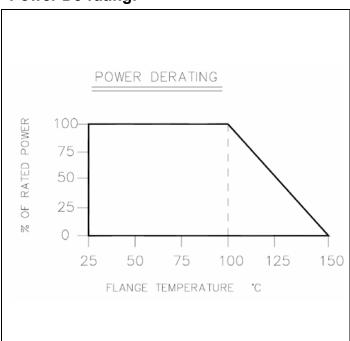


Typical Performance:





Power De-rating:



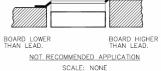
Mounting Footprint and Procedure:



BOARD LOWER BOARD EVE WITH LEAD.

SUGGESTED STRESS RELIEF METHODS

SCALE: NONE



SUGGESTED MOUNTING PROCEDURES:

- MAKE SURE THAT THE DEVICES ARE MOUNTED ON FLAT SURFACES (.001" UNDER THE DEVICE) TO OPTIMIZE THE HEAT TRANSFER.
- 2. DRILL & TAP THE HEATSINK FOR THE APPROPRIATE THREAD SIZE TO BE USED.
- COAT HEATSINK WITH A MINIMUM AMOUNT OF HIGH QUALITY SILICONE GREASE (.001" MAX. THICKNESS).
- 4. POSITION DEVICE ON MOUNTING SURFACE & SECURE USING SOCKET HEAD SCREWS, FLAT & SPLIT WASHER. TORQUE SCREWS TO THE APPROPRIATE VALUE. MAKE SURE THAT THE DEVICE IS FLAT AGAINST THE HEATSINK. (CARE SHOULD BE TAKEN TO AVOID UPWARD PRESSURE OF THE LEADS TOWARDS THE LID).
- 5. SOLDER LEADS IN PLACE USING LEAD FREE TYPE SOLDER WITH A CONTROLLED TEMPERATURE IRON

USA/Canada: Toll Free: Europe: (315) 432-8909 (800) 544-2414 +44 2392-232392

Available on Tape and Reel For Pick and Place Manufacturing.

