

规格书编号

**SPEC NO:** 

# 产品规格书 SPECIFICATION

CUSTOMER 客 户:					
PRODUCT 产品:	SAW FILT	ER			
MODEL NO 型 号:	HDBF43A7Dc SIP5Dc				
PREPARED 编 制:	CHECKED 审 核	₹:			
APPROVED 批准:	DATE 日期: 2007-8-17				
客户确认 CUSTOMER RECEIVED:					
审核 CHECKED	批准 APPROVED	日期 DATE			

无锡市好达电子有限公司 Shoulder Electronics Limited

# 更改历史记录 History Record

更改日期 Date	规格书编号 Spec. No.	产品型号 Part No.	客户产品型号 Customer No.	更改内容描述 Modify Content	备注 Remark



#### 1.SCOPE

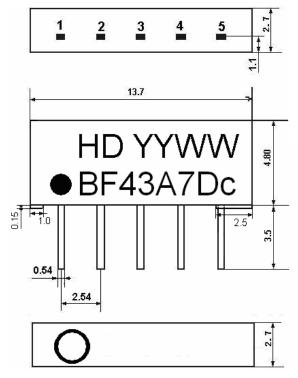
SHOULDER'S SAW filter series have broad line up products meeting all broadcast standard including NTSC,PAL and SECAM systems. These filters are composed of two interdigital transducers on a single-crystal. piezoelectrical chip. they are used in electronic equipments such as TV and so on.

#### 2.Construction

#### 2.1 Dimension and materials

Manufacturer's name: SHOULDER ELECTRONICS LTD

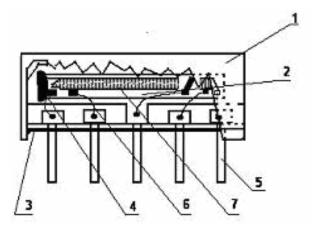
Type: BF43A7Dc



Unit: mm

- 1 Input
- 2 Input ground
- 3 Chip carrier ground
- 4 Output
- 5 Output

YY:year WW:week

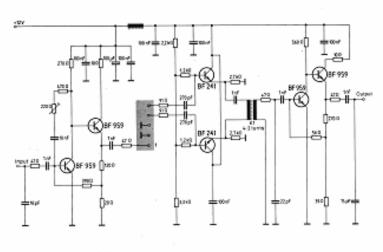


Components	Materials
1.Outer casing	PPS
2.Substrate	Lithium niobate
3.Base	Epoxy resin
4.Absorber	Epoxy resin
5.Lead	Cu alloy+Au plate
6.Bonding wire	AlSi alloy
7.Electrode	Al



#### Pb free

#### 2.2. Circuit construction, measurement circuit



Test circuit for SIP-5 filter Input impedance of the symmetrical post-amplifier:  $2\,k\Omega$  in parallel with  $3\,pF$ 

## 3. Characteristics

Items	Conditions	Specifications
Standard atmospheric conditions	Unless otherwise specified, the standard rang of atmospheric conditions for making measurements and tests is as follows;  Ambient temperature : 15°C to 35°C  Relative humidity : 25% to 85%  Air pressure : 86kPa to 106kPa	
Operating temperature rang	Operating temperature rang is the rang of ambient temperatures in which the filter can be operated continuously. $-10^{\circ}\text{C} \sim +60^{\circ}\text{C}$	There shall be no damage.
Storage temperature rang	Storage temperature rang is the rang of ambient temperatures at which the filter can be stored without damage.  Conditions are as specified elsewhere in these specifications. $-40^{\circ}\text{C} \sim +70^{\circ}\text{C}$	
Reference temperature	+25°C	



## 3.1 Maximum Rating

DC voltage	VDC	12	V	Between any terminals
AC voltage	Vpp	10	V	Between any terminals

#### 3.2 Electrical Characteristics

Source impedance  $Zs=50 \Omega$ 

Load impedance  $Z_L=2k \Omega //3pF$   $T_A=25 ^{\circ}C$ 

a impedance		ZL-2R // 3PI			-A -C -C	
Iten	Item		min	Type	max	
Center frequency		Fo	-	43.75	-	MHz
Insertion attenuation Reference level		43.75MHz	12.8	14.8	16.8	dB
Dana la	1	$B_{3dB}$	-	6.0	-	MHz
Pass ba	ındwidth	B <sub>30dB</sub>	-	7.6	-	MHz
		41.28MHz	-	0.3	-	dB
		46.34MHz	-1.3	0.2	1.7	dB
D.1.41 44		40.81MHz	1.1	2.7	4.3	dB
Relative att	Relative attenuation		1.1	2.7	4.3	dB
			38.0	50.0	-	dB
			37.0	48.0	-	dB
	35.06~	39.06MHz	40.0	45.0		dB
Cidalaha	39.06~	39.81MHz	37.0	42.0		dB
Sidelobe	47.81~	50.06MHz	36.0	42.0		dB
	50.06~		40.0	46.0		dB
Group Delay ripple (pp) (40.75~46.75MHz)		Hz)		40	50	ns
Temp	Temperature coefficient			-72		ppm/k

#### 3.3 Environmental Performance Characteristics

Item	Condition	Specifications
High	The specimen shall be store at a temperature of	
temperature	80±2°C for 96±4h. Then it shall be subjected to	
	standard atmospheric conditions for 1h, after	
	which measurement shall be made within 1h.	
Low	The specimen shall be store at a temperature of	Mechanical
temperature	-20±3°C for 96±4h. Then it shall be subjected to	characteristics and
	standard atmospheric conditions for 1h, after	specifications in
	which measurement shall be made within 1h.	electrical
Humidity	The specimen shall be store at a temperature of	characteristics shall



## HDBF43A7Dc SIP5Dc

Thermal shock	40±2°C with relative humidity of 90% to 96% for 96±4h. Then it shall be subjected to standard atmospheric conditions for 1h, after which measurement shall be made within 1h.  The specimen shall be subjected to 8 continuous cycles each as shown below. Then it shall be subjected to standard atmospheric conditions for 1h, after which measurement shall be made within 1h.				tisfied be sive ch rance.	;	no
	Temperature	Duration					
	1 +25 °C=>-40 °C	0.5h					
	2 -40 °C	4h					
	3 -40 °C=>+85 °C	2h					
	4 +85 °C	4h					
	5 +85 °C=>+25 °C	0.5h					
	6 +25 ℃	1h					
Resistance to	Reflow soldering method						
Soldering	Peak: 255 $\pm 5$ °C, 220 $\pm 5$ °	C, 40s					
heat	At electrode temperature of	the specimen.					
	Temperature profile of reflow soldering  Soldering  Soldering  Soldering  Soldering  Soldering  Fre-heating  Pre-heating  150  1 to 2 min. or more						
	The specimen shall be passed through the reflow furnace with the condition shown in the above profile for 1 time.  The specimen shall be stored at standard atmospheric conditions for 1h, after which the measurement shall be made. Test board shall be 1.6 mm thick. Base material shall be glass fabric base epoxy resin.						
Solder ability					then	95%	of
	for 5 sec.			total	area	of	the
				pins	shou	ld	be

## HDBF43A7Dc SIP5Dc

		covered with solder
 	1.00	

#### **3.4 Mechanical Test**

Items	Conditions	Specifications
Vibration	600-3300rpm amplitude 1.5mm	
	3 directions 2 H each	
Drop	On maple plate from 1 m high 3 times	
		There shall be no
Lead pull	Pull with 1 kg force for 30 seconds	damage.
Lead bend	90° bending with 500g weigh 2 times	

#### **3.5 Voltage Discharge Test**

Item	Condition	Specifications
Surge	Between any two electrode	There shall be no damage
	100V 1000pF 4Mohm	

#### 3.6 Frequency response

