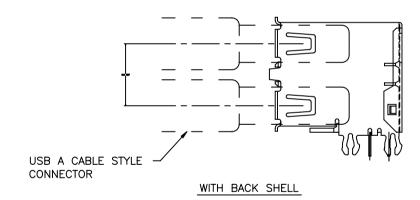
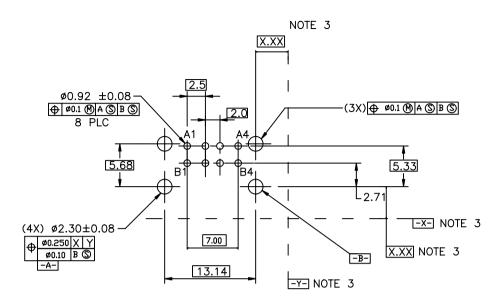
USB A CABLE STYLE CONNECTOR WITHOUT BACK SHELL

2





3

RECOMMENDED PCB DIMENSIONS

NOTES:

1.MATERIAL:

CONTACTS-COPPER ALLOY SHELL-COPPER ALLOY

HOUSING-UL 94-V-O RATED THERMOPLASTIC.

2.PLATING:

CONTACTS-0.76um MINIMUM GLOD FLASH OVER PALLADIUM NICKEL IN CONTACT AREA OR 0.76um MIN GOLD FLASH 3.8um MINIMUM TIN-LEAD ON SOLDER TAILS ALL OVER 1.27um MINIMUM NICKEL. SHELL,5um MINIMUM BRIGHT TIN OVER 2.5um MINIMUM NICKEL.

3) DATUM AND BASIC DIMENSIONS ESTABLISHED BY CUSTOMER.

4.RECOMMENDED PC BOARD THINKNESS OF 1.57mm.

5.P/N SEE PRODUCT NUMBER CODE. ( TO BE CONTINUED)

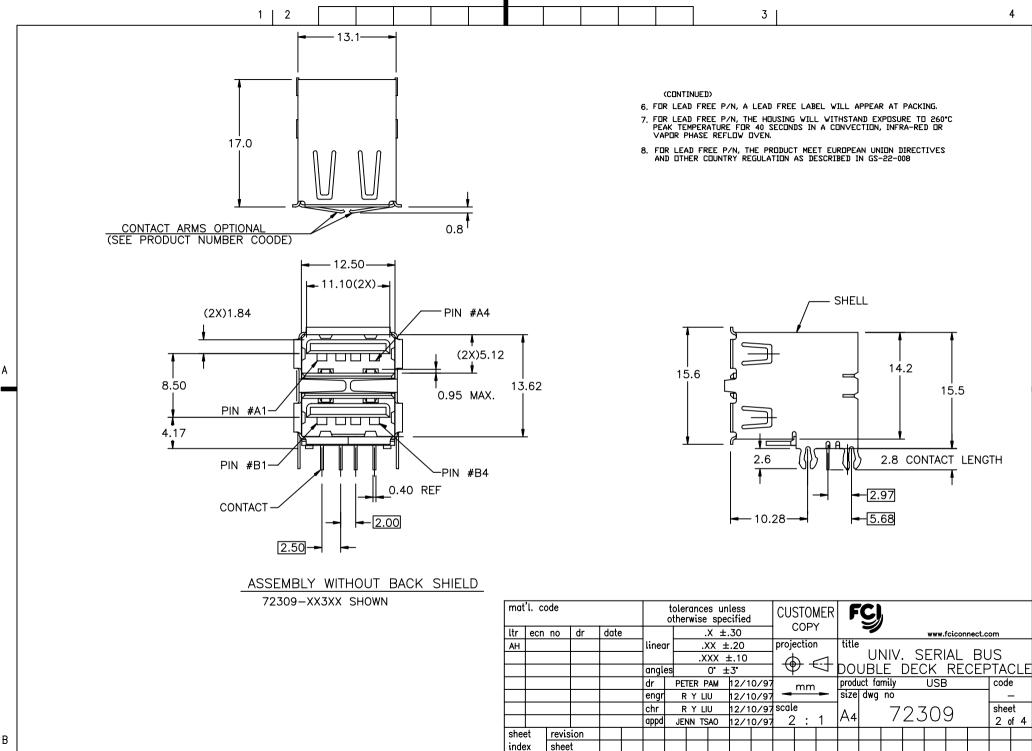
mat	tolerances unless otherwise specified							CUSTOMER			<u> </u>													
ltr	ecn	ecn no dr N05-0068 PH		date			.X ±.30					COPY			www.fciconnect.com									
AC	N05-			03/09	9/05	linea	ır 🦳	.XX ±.20				projection			title UNIV. SERIAL BUS								1	
AD	N05-0106		PH	04/13	04/13/05			.XXX ±.10				$\bigoplus  \bigoplus$											l	
AE	N06-	N06-0101 HE		04/13	04/13/06 ar		ngles 0° ±3°								DOUBLE DECK RECEPTACLE									l
AF	N06-	N06-0133		05/17/06		dr		PETER		12/10/97		ı mm		product family USB					code					
AG	N08-	N08-0198		2008/09/10		engr	F	R Y LIU		12/10/97				size	e dwg no					-				
AH	N08-	-0238	R.B	2008/11/01 11/09/04		chr	F	R Y LIU				4			١, .	72309					she	sheet	1	
						appd	JENN TS/		AO						A4	1 /2009					1	of 4	l	
she	sheet		revision																					1
index		sheet																						1
												$\top$	Cade Code									•		

PDM: Rev:AH 3 STATUS: Released 22 15 12 16 Nov 97, 2008

form no. 7530-001-103

1 | 2

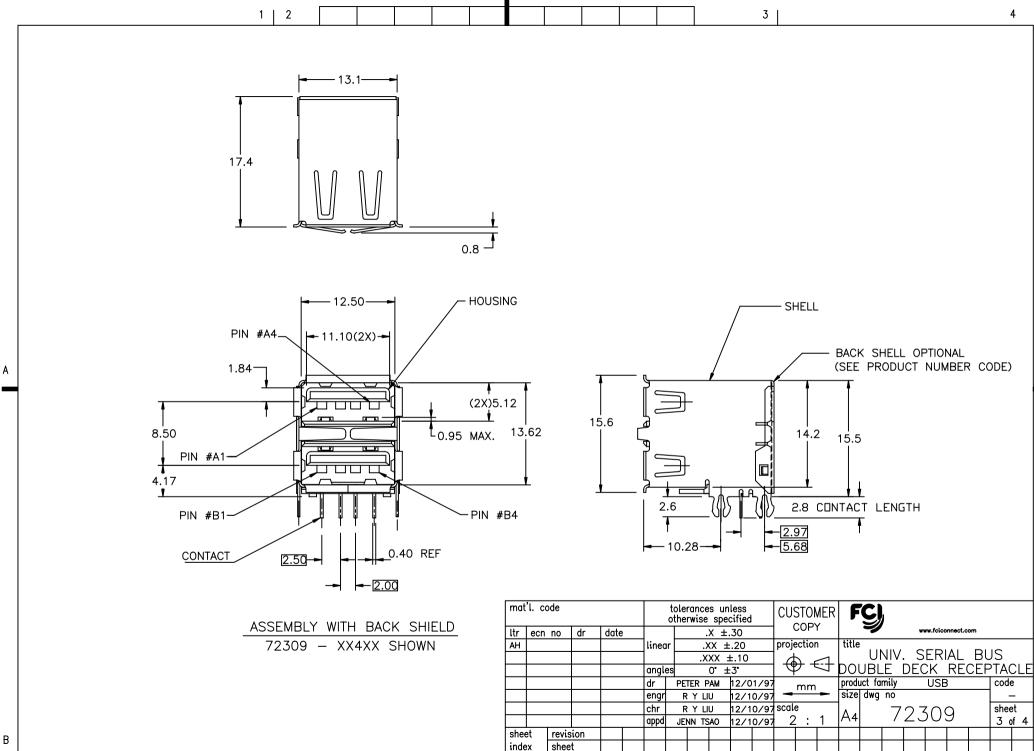




form no. 7530-001-103

1 2

cage code 3 PDM: Rev:AH STATUS: Released 225 26 Nov 07, 2008



form no. 7530-001-103

1 2

PDM: Rev:AH 3 STATUS: Released 22 50 Nov 97, 2008



PDM: Rev:AH

3 | cage code | 4

PDM: Rev:AH | STATUS: Released | 225626 Nov 07, 2008

2