$\begin{tabular}{ll} Insulation Resistance: & 106M\Omega min. at 500V DC \\ Withstanding Voltage: & 1,000V AC rms for 1 minute \\ \end{tabular}$

Contact Resistance: $20m\Omega$ max. at 10mA

Current Rating: 1A

Operating Temp. Range: -65°C to +85°C

Materials and Finish

Housing: PBT (glass filled), UL 94V-0 rated

Contacts: Copper Alloy

Plating: Mating Face Contacts - Au over Nickel

IDC Terminals - Flash Au over Nickel



Features

 2.54mm pitch IDC type connectors for 1.27mm cable, conforming to DIN41612 standards of compatibility



Part Number (Details)

FNS12 - 064 00-00 B F

Series No.

No. of Leads

Terminal Type
00 = IDC

Contact Plating in Mating Area:
B = Au 0.3µm min. over Ni

Contact Plating in IDC Area:

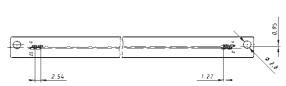
Part Number for Strain Relief: FNS13-06400-1000

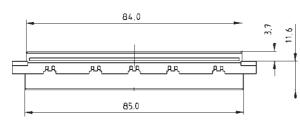
F = Flash Au over Ni

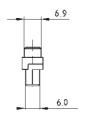
Applicable Cables (see Section D)
AWG 28 stranded wire,
AWG 30 solid wire, with 1.27mm pitch

Outline Dimensions





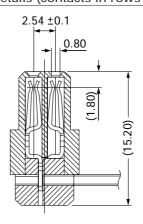




Applicable Tool for FNS Series

- ⇒ Hand press: FX-003
- ⇔ Positioning Tool for FNS12 = Part No. FN-106

Contact Details (contacts in rows A and B)





 $\begin{array}{ll} Insulation \, Resistance: & 106 M\Omega \, min. \, at \, 500 V \, DC \\ With standing \, Voltage: & 1,000 V \, AC \, rms \, for \, 1 \, minute \\ Contact \, Resistance: & 20 m\Omega \, max. \, at \, 10 mA \end{array}$

Current Rating: 1A

Operating Temp. Range: -65°C to +85°C

Materials and Finish

Housing: PBT (glass filled), UL 94V-0 rated

Contacts: Copper Alloy

Plating: Mating Face Contacts - Au over Nickel

IDC Terminals - Flash Au over Nickel



Features

2.54mm pitch IDC type connectors for 1.27mm cable, conforming to DIN41612 standards of compatibility



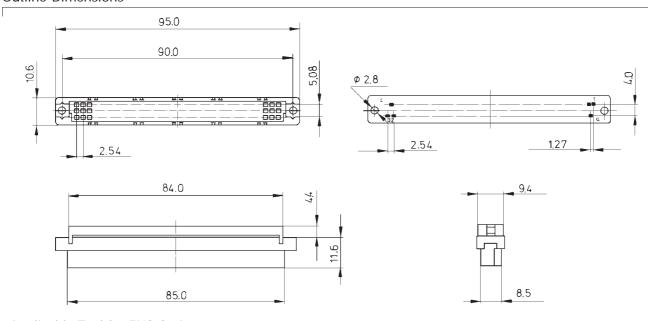
Part Number (Details)



Part Number for Strain Relief: FNS13-06400-1000

Applicable Cables (see Section D) AWG 28 stranded wire, AWG 30 solid wire, with 1.27mm pitch

Outline Dimensions



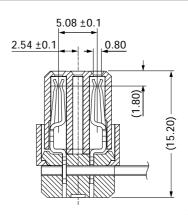
Applicable Tool for FNS Series

⇔ Hand press: FX-003

RoHS Positioning Tool for FNS13 = Part No.



Contact Details (contacts in rows A and C)





 $\begin{tabular}{ll} Insulation Resistance: & 106M\Omega min. at 500V DC \\ Withstanding Voltage: & 1,000V AC rms for 1 minute \\ \end{tabular}$

Contact Resistance: $20m\Omega$ max. at 10mA

Current Rating: 1A

Operating Temp. Range: -65°C to +85°C

Materials and Finish

Housing: PBT (glass filled), UL 94V-0 rated

Contacts: Copper Alloy

Plating: Mating Face Contacts - Au over Nickel

IDC Terminals - Au over Nickel



Features

2.54mm pitch IDC type connectors for 0.847mm cable, conforming to DIN41612 standards of compatibility



Part Number (Details)

FNS13 - 096 00 -00 B F

Series No.

No. of Leads

Terminal Type
00 = IDC

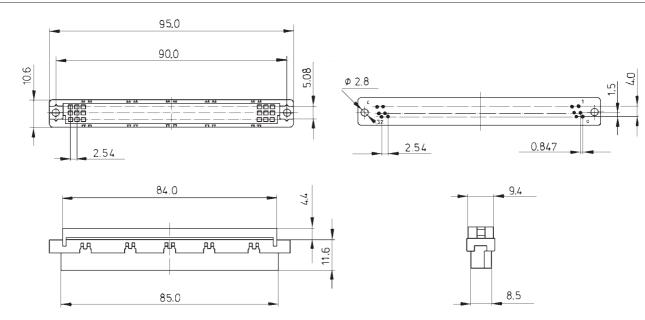
Contact Plating in Mating Area:
B = Au 0.3µm min. over Ni

Contact Plating in IDC Area:
F = Flash Au over Ni

Part Number for Strain Relief: FNS13-06400-1000

Applicable Cables (see Section D)
AWG 28 stranded wire,
AWG 30 solid wire, with 1.27mm pitch

Outline Dimensions



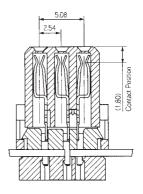
Applicable Tool for FNS Series

⇒ Hand press: FX-003

⇔ Positioning Tool for FNS13 = Part No. FN-105



Contact Details (contacts in rows A, B and C)



Insulation Resistance: $5M\Omega$ / km min. at 20°C Withstanding Voltage: 1,500V AC / min.

Current Rating: 0.5A
Voltage Rating: 150V max.

Conductor Resistance: 362Ω / km max. at 20°C

Characteristic Impedance: 89Ω approx.

(ground-signal-ground)

Capacity: 65pF / m at 1kHz (ground- signal- ground)

Dimension: AWG 30
Operating Temp. Range: -20°C to +105°C

Features

- 33MIL, 0.847mm pitch flat cable designed for termination with DIN41612 IDC connectors (96 pos.)
- AWG 30 (7/0.1mm) stranded Cu-wire
- UL Style No. 2678

Applicable Tools for FNS Series

- ⇒ Hand press: FX-003
- ⇔ Positioning Tools for FNS12: FN-106

FNS13: FN-105



Part Number (Details)

TFC30 - 96 (0.847) *

Series No.

No. of Conductors:

96

Packing Sizes:

= In Rolls (30.5 meters)

/ M = 1 meter

Standard Cable Length

see Part Number (Details)



Outline Cable Dimensions

