



telephone 949 252 0522

BACK



Product Category: IF SAW Filter

Part Number	er Package	Application	Last Modified
809-IF90.0I	M-A 9.1 x 4.8 SMI	D Mobile Communi	cation Jan. 01, 2007

TYPE:

90.00 MHz IF SAW Filter

PART NUMBER:

809-IF90.0M-A



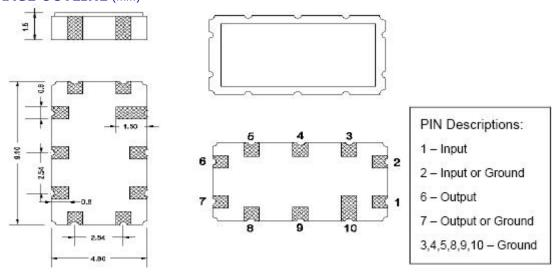
## **OPERATING CONDITIONS / ELECTRICAL CHARACTERISTICS**

PARAMETERS	Minimum	Typical	Maximum	Units
Center Frequency	-	90.00	-	MHz
Insertion Loss at Fo	-	9.5	11.0	dB
Attenuation Fo +630 kHz	-	3.5	5.0	dB
Attenuation Fo -630 kHz	-	3.5	5.0	dB
Attenuation Fo +900 kHz	33	37	-	dB
Attenuation Fo -900 kHz	33	37	-	dB
Attenuation Fo +1.7 MHz	35	40	-	dB
Attenuation Fo -1.7 Mhz	35	40	-	dB
Source Impedance (Single Ended/Balanced)*	-	50/1000	-	ohm
Load Impedance (Single Ended/Balanced)*	-	50/1000	-	ohm
Substrate Material	-	Quartz	-	-
Passband Ripple at Fo + 300 kHz	-	0.5	1.0	dB
Phase Linearity at Fo +/-630 kHz	-	2.5	4.0	rms

<sup>\*</sup> With Matching Network (Ref. Testing Environment Circuit as shown below)

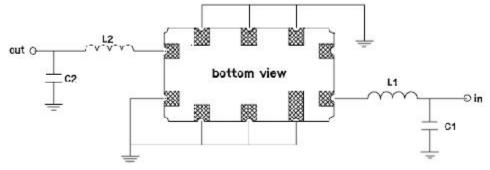
Those impedances could be modified with different impedance values and/or structures, if necessary.

## PACKAGE OUTLINE (mm)



**TEST CIRCUIT** 

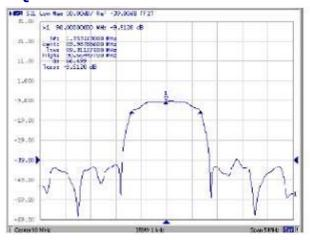
<sup>\*\*</sup> Custom SAW IF Filters available. Contact Oscilent for assistance.



TEST FIXTURE AND VALUES/SOURCE AND LOAD IMPEDANCE 50 ohm

INPUT: L1: 330nH Q>40, C1: 51pF OUTPUT: L2: 242 nH Q>40, C2: 82pF

## **FREQUENCY RESPONSE**





## Oscilent Corporation - CALL 949.252.0522

18195 East McDurmott Street , Building D , Irvine , CA 92614 , USA

Fax: 949.252.0599 . E-Mail: Sales@Oscilent.com

**Part No.:** 809-IF90.0M-A

Crystal Oscillators | Quartz Crystal | TCXO | VCXO | IF SAW Filter | RF SAW Filter | Ceramic Resonator Crystal Filter | Ceramic Filter | SAW Filter / SAW Devices | Site Map