TVR1GPP

GLASS PASSIVATED FAST RECOVERY RECTIFIER

VOLTAGE: 400V CURRENT: 1.0A



FEATURE

Molded case feature for auto insertion
High current capability
Low leakage current
Fast switching capability
High temperature soldering guaranteed
250°C /10sec/0.375" lead length at 5 lbs tension
Glass Passivated chip

MECHANICAL DATA

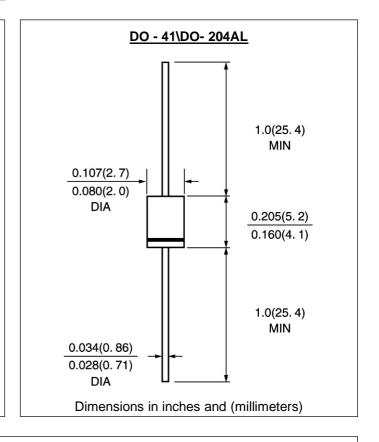
Terminal: Plated axial leads solderable per MIL-STD 202E, method 208C

Case: Molded with UL-94 Class V-0 recognized Flame

Retardant Epoxy

Polarity: color band denotes cathode

Mounting position: any



MAXIMUM RATINGS AND ELECTRICAL CHARACTERISTICS

(single-phase, half-wave, 60HZ, resistive or inductive load rating at 25℃, unless otherwise stated)

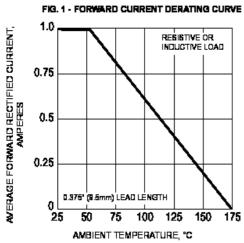
	SYMBOL	TVR1GPP	units
Maximum Recurrent Peak Reverse Voltage	Vrrm	400	V
Maximum RMS Voltage	Vrms	280	V
Maximum DC blocking Voltage	Vdc	400	V
Maximum Average Forward Rectified Current 3/8" lead length at Ta =55°C	If(av)	1.0	А
Peak Forward Surge Current 8.3ms single Half sine-wave superimposed on rated load	Ifsm	30.0	А
Maximum Instantaneous Forward Voltage at Rated forward current	Vf	1.3	V
Maximum DC Reverse Current Ta =25℃	lr	5.0	μA
At rated DC blocking voltage Ta =100℃		50.0	μA
Typical Junction Capacitance (Note 1)	Cj	15.0	pF
Maximum Reverse Recovery Time (Note 2)	Trr	150	nS
Storage and Operating Junction Temperature	Tstg, Tj	-55 to +150	σ

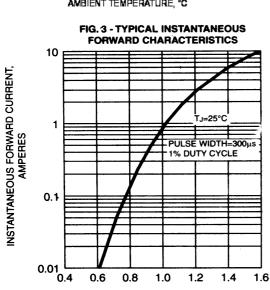
Note:

- 1. Measured at 1.0 MHz and applied voltage of 4.0Vdc
- 2. Test Condition If =0.5A, Ir =1.0A, Irr =0.25A

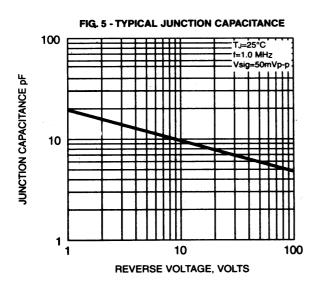
Rev.1 www.gulfsemi.com

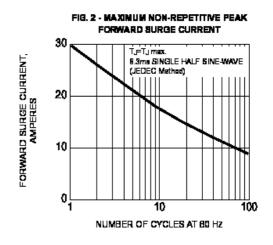
RATINGS AND CHARACTERISTIC CURVES TVR1GPP

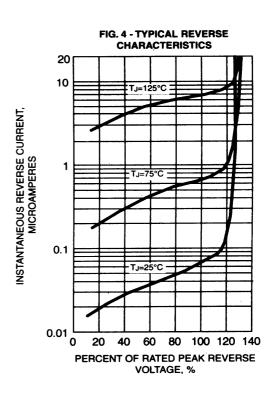




INSTANTANEOUS FORWARD VOLTAGE, VOLTS







¹ Rev.1 www.gulfsemi.com