DATE: 08/12/2008

cosmo

**ELECTRONICS CORPORATION** 

SMD LED:

**KL195W06** 

NO. 61L04007

REV.

SHEET 1 OF 9

Features

Package: 1.6x0.8x0.6mm(0603) standard package

Feature of the device: extremely wide viewing angle; ideal for backlighting and coupling

in light guides

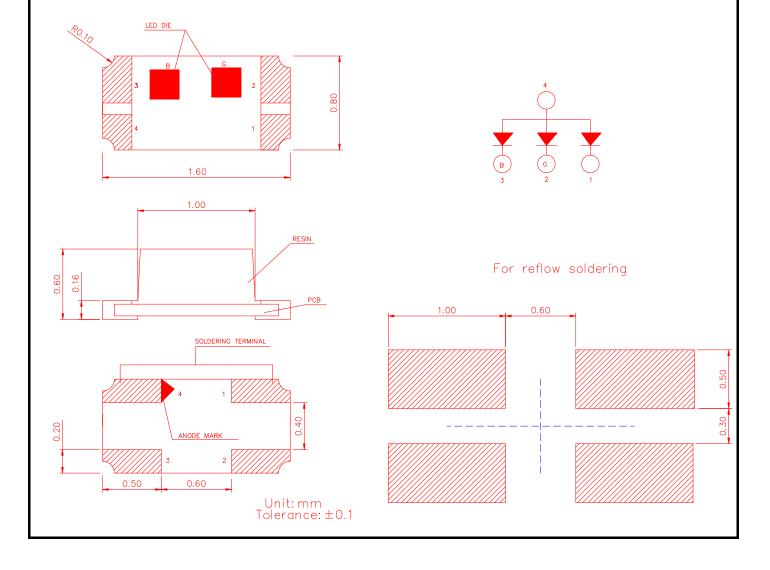
Wavelength: , 470nm(Blue),525nm(Green)
Viewing angle: Extremely Wide( 130°)
Grouping parameter: luminous intensity

Assembly methods: suitable for all SMT assembly methods

Soldering methods: IR reflow soldering

Taping: Package in 8mm tape on 7" diameter reel

#### **Package Dimensions**



DATE: <u>08/12/2008</u>

cosmo

**ELECTRONICS CORPORATION** 

SMD LED:

**KL195W06** 

NO. 61L04007

REV. 1

SHEET 2 OF 9

Absolute Maximum Ratings

At  $Ta = 25^{\circ}C$ 

Parameter	KL-195W06		Unit	
Dower Discinction	В	G	m\M	
Power Dissipation	80	80	mW	
Peak Forward Current	10	0	A	
(1/10 Duty Cycle, 0.1ms Pulse Width)	100		mA	
Forward Current	30		mA	
Reverse Voltage	5		V	
Operating Temperature Range	-25°C ~+ 80°C			
Storage Temperature Range	-30°C ~+ 85°C			
Wave Soldering Condition	260°C For 5 Seconds			

DATE: 08/12/2008

cosmo

**ELECTRONICS CORPORATION** 

SMD LED:

**KL195W06** 

NO. 61L04007

REV. 1

SHEET 3 OF 9

Electrical & Optical Characteristics

At Ta =  $25^{\circ}$ C

Parameter		Symbol	PART NO	Min.	Тур.	Max.	Unit	Test Condition	
Luminous Intensity	Blue	lv	KL-195W06	30	50	-	mcd	IF = 20mA Note 1	
	Green			150	190	-			
Viewing Angle		2 <i>θ</i> 1/2	Blue / Green	-	120	-	deg	Note 2	
Denoise and Marrial are other		ે ત	Blue	-	470	-	10.100	IF = 20mA	
Dominant Wavele	ngın	h $\lambda d$ Green		-	525	-	nm	Note 3	
0 1 11 1 11 16 147 141		A 3	Blue	-	30	-	n na		
Spectral Line Half	-vviatn	Δλ	Green	-	30	-	nm	-	
Forward Voltage		VF	Blue	-	3.4	3.8	V	IF = 20mA	
			Green	-	3.4	3.8	V		
Reverse Current		lr	Green / Red	-	-	100	μΑ	VR = 5V	

#### Note:

- 1. Luminous intensity is measured with a photo detector and filter combination that follows the CIE ete - response curve. And the equipment measured luminous intensity torellance is ±5%.
- 2.  $\theta$ 1/2 is the off axis angle at which the luminous intensity is half the axial luminous intensity.
- 3. The dominant wavelength,  $\lambda d$  is derived from the CIE chromaticity diagram and represents the color of the device.
- 4. Caution in ESD:Static Electricity maybe cause damages to the LED. It is recommend to use a wrist band oranti - electrostatic glove when handing the LED. All devices, equipment and machinery must be properly grounded.

DATE: <u>08/12/2008</u>

cosmo

**ELECTRONICS CORPORATION** 

SMD LED:

**KL195W06** 

NO. 61L04007

SHEET 4 OF 9

REV.

### The Reliability criteria of SMD LED

Itom	Cymbol	Toot Condition	Limit			
Item	Symbol	Test Condition	Min	Max		
Forward Voltage	VF	IF=20mA	_	U.S.L*1.1		
Reverse Current	IR	VR=5V	1	U.S.L*2.0		
Light Integrity	Фу	IF=20mA	ITV*0.7	-		

\*U.S.L: Upper Standard Level

\*ITV : Initial Test Value

### Results of Reliability Test

Classi- fication	NO	Test Item	Standard Test Method	Test Condition	Test Hours/Cycles	Sample NO	Ac/Re
Life Test	1	Operating Life Test	MIL-STD-750D1026	Constant urrent=20mA T <sub>A</sub> = 25°C	1000 HRS	22 PCS	0 / 22
Environment Test	2	High Temperature Storage	MIL-STD-883:1008	Temperature=105°C±5°C	1000HRS	22 PCS	0 / 22
	3	Low Temperature Storage	MIL-STD-883:1009	Temperature=-55°C±5°C	1000HRS	22 PCS	0 / 22
	4	High Temperature / High Humidity	MIL-STD-883E	T <sub>A</sub> = 85 °C 85%RH	1000HRS	22 PCS	0 / 22
	5	Temperature Cycling Test	MIL-STD-202:107D MIL-STD-750:1051 MIL-STD-883:1010	105°C~25°C~-55°C~25°C 30mins~5mins~30mins~5mins	10Cycles	22 PCS	0 /22
	6	Thermal Shock Test	MIL-STD-202:107D MIL-STD-750:1051 MIL-STD-883:1011	85°C±5°C &- 40°C±5°C (10mins) (10mins)	100Cycles	22 PCS	0 /22
Mechanical Test	7	Resistance Soldering Heat Test	MIL-STD-202:210A MIL-STD-750:2031	T <sub>A</sub> = 260±5 °C	Time= 10 sec±1sec	22 PCS	0 /22
	8	Solderability	MIL-STD-883E Method 2003.7	T <sub>A</sub> =230°C±5°C	Time= 5 sec±1sec	22 PCS	0 /22

DATE: 08/12/2008

cosmo

SMD LED :

NO.61L04007

SHEET 5 OF 9

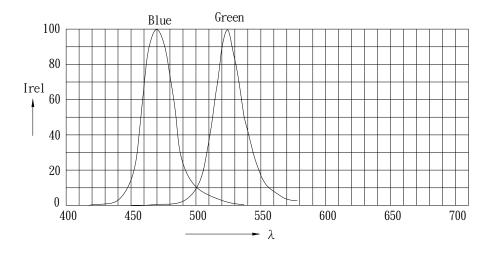
REV.

**ELECTRONICS CORPORATION** 

**KL195W06** 

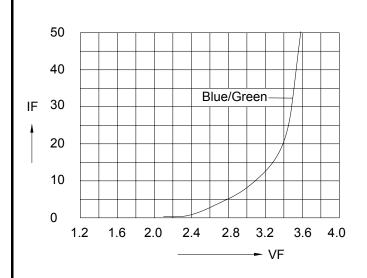
Typical Electro-Optical Characteristics Curves (25°C Ambient Temperature Unless Otherwise Noted)

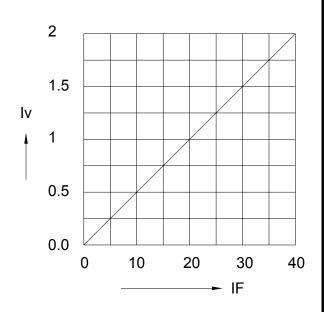
RELATIVE INTENSITY VS. WAVELENGTH



FORWARD CURRENT VS. FORWARD VOLTAGE

RELATIVE LUMINOUS INTENSITY VS. FORWARD CURRENT





DATE: 08/12/2008

cosmo

**ELECTRONICS CORPORATION** 

ISMD LED:

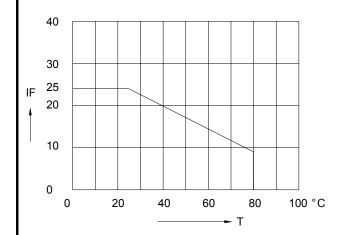
KL195W06

NO. 61L04007

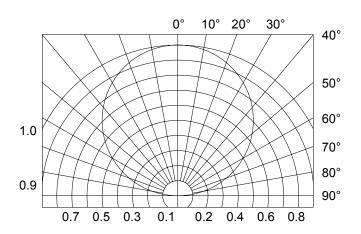
SHEET 6 OF 9

REV. 1



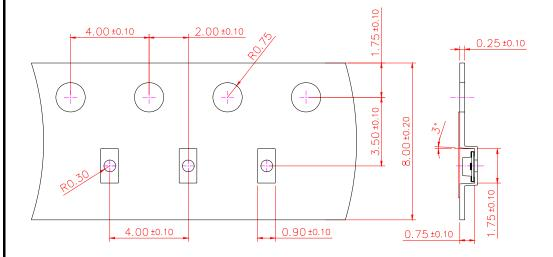


#### SPATIAL DISTRIBUTION



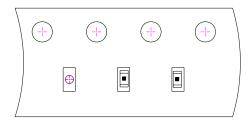
## Method of Taping / Polarity and Orientation

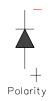
Packing unit 3000/reel

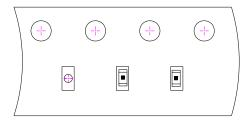


Unit: mm

#### Direction









U: Taping upward

D: Taping downward

Notes: All dimensions are in millimeters (inches)

DATE: 08/12/2008

cosmo

**ELECTRONICS CORPORATION** 

SMD LED:

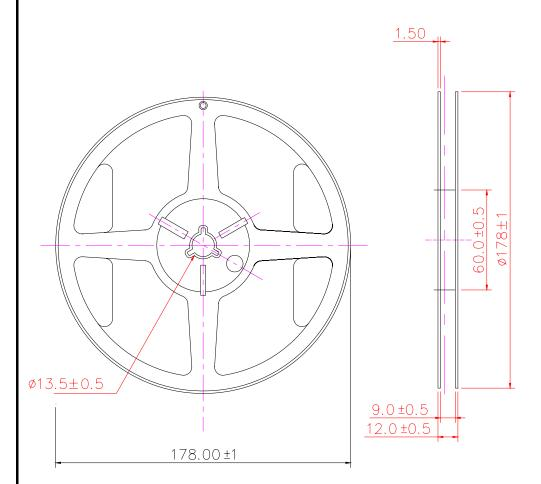
**KL195W06** 

NO. 61L04007

SHEET 7 OF 9

REV.

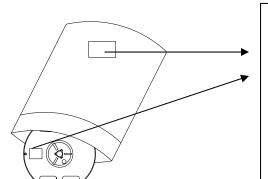
### Package Dimensions of Reel



Unit: mm

## Packaging

#### Product lable



CUSTOMER P/N:

**CUSTOMER:** 

**DEVICE TYPE:** 

BIN:

**COLOR RANK:** 

LOT NO:

QTY:

CAUTION: After open the aluminum laminate bag the lamps should be storage in the Follow condition

Temperautre:5 to 30 °C, Humidity:70%, Storage time:72hrs max

Backing condition :If backing is necessary , we recommended the backing condition is 60 +/-  $5^{\circ}C$ 

10hours

DATE: 08/12/2008

cosmo

**ELECTRONICS CORPORATION** 

SMD LED:

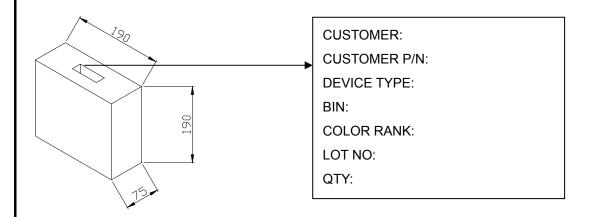
**KL195W06** 

NO. 61L04007

REV.

SHEET 8 OF 9

#### **Packing**



#### Cautions for use

Over-current-proof

Customer must apply resistors for protection ,others slight voltage shit will cause big current change (Burn out will happen).

#### Storage time

The operation of temperature and RH are : 5°C ~35°C,RH60%.

Once the package is opened, the products should be used within a week.

Otherwise, they should be kept in a damp proof box with descanting agent.

Considering the tape life, we suggest our customers to use our products within a year(from production date)

If opened more than one week in an atmosphere  $5^{\circ}C$  ~35 $^{\circ}C$  , RH60% , they should be treated at  $60^{\circ}C$   $\pm 5^{\circ}C$  for 15 hrs.

COSMO-Innotek will not be held responsible for any damage to the user that may result from accidents or any other reasons during operation of the user's unit if use to exceed the absolute maximum ratings, or not keep the matters that demand special attention.

DATE: 08/12/2008

cosmo

**ELECTRONICS CORPORATION** 

ISMD LED:

**KL195W06** 

NO. 61L04007

REV.

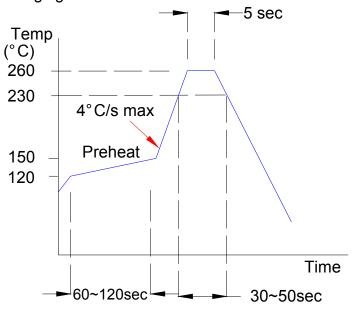
SHEET 9 OF 9

#### Others

Soldering Heat Reliability

Available for Pb free soldering process

Please refer to the following figure:



### Soldering Iron

Basic spec is  $\leq$ 5sec when 260°C. If temperature is higher, time shorter ( +10°C  $\rightarrow$  -1sec ). Power dissipation of Iron should be smaller than 15W, and temperature should be controllable. Surface temperature of the device should be under 230°C.

#### Rework

Customer must finish rework within 5sec under 245°C.

The head of Iron can not touch copper foil.

Twin-head type is preferred.

