

Rev. V4

Voltage-Controlled Attenuator Module 5 to 2000 MHz

Features

- AVAILABLE IN SURFACE MOUNT
- LOW VSWR: < 1.8:1 (TYP.)
- LOW INSERTION LOSS: 2.0 dB TO 1000 MHz (TYP.)
- LOW DISTORTION: -25 dBc (TYP.) AT V_{control} = +15 V

Description

The G1 attenuator is a discrete hybrid design, which uses thin film manufacturing processes for accurate performance and high reliability.


This design uses three pin diodes to provide a non linear attenuation response across a broadband frequency range. Both TO-8 and Surface Mount packages are hermetically sealed, and MIL-STD-883 environmental screening is available.

Ordering Information

Part Number	Package	
G1	TO-8	
SMG1	Surface Mount	
CG1 **	SMA Connectorized	

** The connectorized version is not RoHs compliant.

Product Image



Electrical Specifications: $Z_0 = 50\Omega$, $V_{CC} = +15 V_{DC}$

Parameter		Typical	Guaranteed	
	Units	25ºC	0º to 50ºC	-54º to +85ºC*
Frequency	MHz	5-2200	5-2000	5-2000
Maximum Attenuation Available (min) 5-500 MHz 500-1000 MHz 1000-2000 MHz	dB dB dB	36 30 23	31 25 18	30 24 17
Insertion Loss (Vctrl = +15 V) (max) 5-1000 MHz 1000-2000 MHz	dB dB	2.0 2.5	2.5 3.0	2.8 3.3
VSWR (worst case in attenuation range) 5-2000 MHz	dB	<1.8:1	2.2:1	2.3:1
Flatness Over Frequency (max) (Attenuation = min to 15 dB, 5-1000 MHz)	dB	+/-0.5	+/-1.0	+/-1.2
Switching Speed (max.) 10% - 90% 0% - 100%	µsec µsec	60 75	120 125	140 140
Bias Voltage	Volts	+15	+15	+15
Bias Current	mA	10	15	15
Control Voltage	Volts	0 to +15	0 to +15	0 to +15
Control Current (max)	mA	4	7	7

*Over temperature performance limits for part number CG1, guaranteed from 0°C to +50°C only.

1

ADVANCED: Data Sheets contain information regarding a product M/A-COM Technology Solutions is considering for development. Performance is based on target specifications, simulated results, and/or prototype measurements. Commitment to develop is not guaranteed. PRELIMINARY: Data Sheets contain information regarding a product M/A-COM Technology • North America Tel: 800.366.2266 • Europe Tel: +353.21.244.6400 • India Tel: +91.80.4155721 • China Tel: +86.21.2407.1588

Visit www.macomtech.com for additional data sheets and product information.

Solutions has under development. Performance is based on engineering tests. Specifications are typical. Mechanical outline has been fixed. Engineering samples and/or test data may be available. Commitment to produce in volume is not guaranteed.

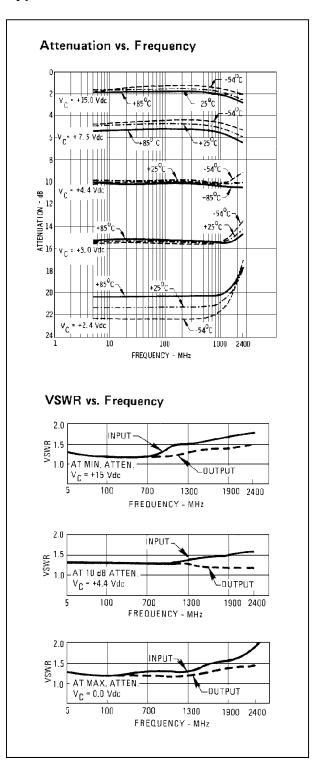
M/A-COM Technology Solutions Inc. and its affiliates reserve the right to make changes to the product(s) or information contained herein without notice.

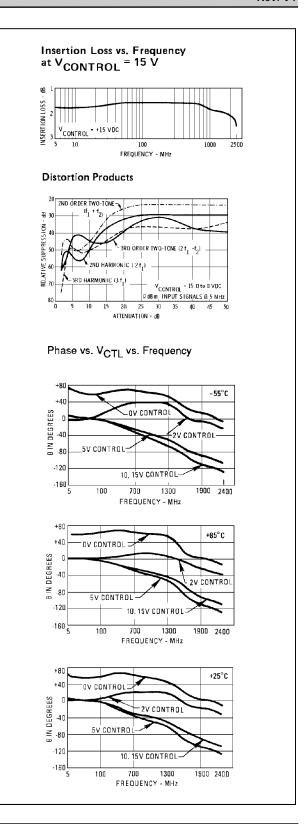
G1 / SMG1



Voltage-Controlled Attenuator Module 5 to 2000 MHz

Typical Performance Curves at +25°C





ADVANCED: Data Sheets contain information regarding a product M/A-COM Technology Solutions is considering for development. Performance is based on target specifications, simulated results, and/or prototype measurements. Commitment to develop is not guaranteed. PRELIMINARY: Data Sheets contain information regarding a product M/A-COM Technology

2

- North America Tel: 800.366.2266
 Europe Tel: +353.21.244.6400
 India Tel: +91.80.4155721
 China Tel: +86.21.2407.1588
- Visit www.macomtech.com for additional data sheets and product information.

Solutions has under development. Performance is based on engineering tests. Specifications are typical. Mechanical outline has been fixed. Engineering samples and/or test data may be available. Commitment to produce in volume is not guaranteed.

M/A-COM Technology Solutions Inc. and its affiliates reserve the right to make changes to the product(s) or information contained herein without notice.

Rev. V4

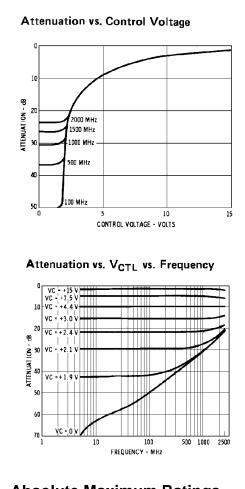
G1 / SMG1



Rev. V4

Voltage-Controlled Attenuator Module 5 to 2000 MHz

Typical Performance Curves at +25°C

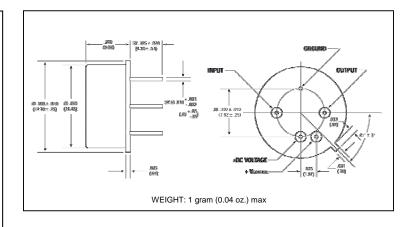


Absolute Maximum Ratings

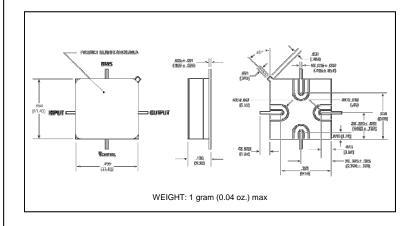
Parameter	Absolute Maxi- mum	
Storage Temperature	-62ºC to +125ºC	
Case Temperature	125ºC	
DC Voltage	+18 V	
Continuous Input Power	+20 dBm	
Short Term Input power (1 minute max.)	200 mW	
Peak Power (3 µsec max.)	1 W	
"S" Series Burn-In Temperature (case)	125ºC	

3

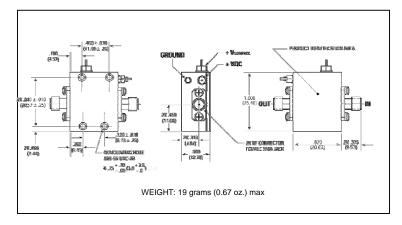
Outline Drawing: TO-8 *



Outline Drawing: Surface Mount



Outline Drawing: SMA Connectorized



* Dimensions are inches (millimeters) ±0.015 (0.38) unless otherwise specified.

- North America Tel: 800.366.2266 Europe Tel: +353.21.244.6400
- India Tel: +91.80.4155721
 China Tel: +86.21.2407.1588
 Visit www.macomtech.com for additional data sheets and product information.

PRELIMINARY: Data Sheets contain information regarding a product M/A-COM Technology Solutions has under development. Performance is based on engineering tests. Specifications are typical. Mechanical outline has been fixed. Engineering samples and/or test data may be available. Commitment to produce in volume is not guaranteed.

ADVANCED: Data Sheets contain information regarding a product M/A-COM Technology Solutions

is considering for development. Performance is based on target specifications, simulated results, and/or prototype measurements. Commitment to develop is not guaranteed.

> M/A-COM Technology Solutions Inc. and its affiliates reserve the right to make changes to the product(s) or information contained herein without notice.