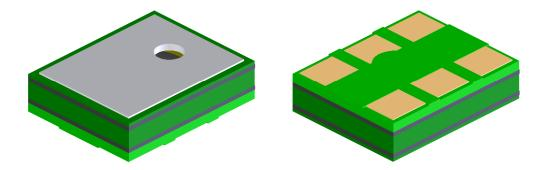




Differential "Mini" Amplified SiSonic[™] Microphone Specification with Enhanced RF Protection - *Halogen Free*



Knowles Acoustics 1151 Maplewood Drive Itasca, IL 60143



Knowles Acoustics, a division of Knowles Electronics, LLC.

Revision: D Release Level: Active Sheet 1 of 10



SPM0406HE3H-SB

1. DESCRIPTION AND APPLICATION

1.1 DESCRIPTION

Differential "Mini" Amplified Surface Mount Silicon Microphone with Enhanced RF Protection - *Halogen Free*

1.2 APPLICATION

Consumer electronics devices

2. PART MARKING

Identification Number Convention

S	1	2	3
4	5	6	7

- S: Manufacturing Location
 - "S" Knowles Electronics Suzhou Suzhou, China

"No Alpha Character" - Knowles Electronics Itasca, IL USA

"E" - Engineering Samples

Digits 1-7: Job Identification Number

3. TEMPERATURE RANGE

- 3.1 Operating Temperature Range: -40°C to +100°C
- 3.2 Storage Temperature Range: -40°C to +100°C



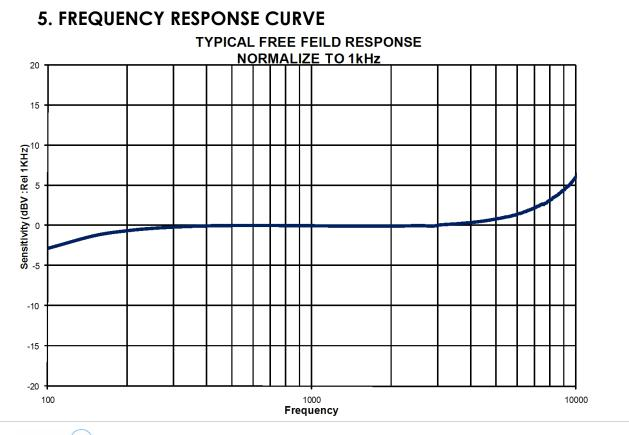


SPM0406HE3H-SB

4. ACOUSTIC & ELECTRICAL SPECIFICATIONS TEST CONDITIONS: +20°C, 60-70% R.H.

	Symbol	Condition	Limits			Unit
	Symbol	Condition	Min.	Nom.	Max.	Unii
Directivity		Omni-directional		-		
Sensitivity	S	@ 1kHz (0dB-1V/Pa)	-25	-22	-19	dB
Output Impedance	Ζουτ	@ 1kHz (0dB-1V/Pa)			100	Ω
Current Consumption	Idds	Across 1.5 to 5.5 volts			500	μA
Signal to Noise Ratio	S/N	@ 1kHz (0dB-1V/Pa)		59		dB
Supply Voltage	Vs		1.5		5.5	V
Typical Input Referred Noise	ENL	A-weighted		35		dba spl
Sensitivity Loss Across		Change in sensitivity	No Char	ige Across	s Voltage	dP
Voltage		over 5.5V to 1.5V		Range		dB
Maximum Input Sound		At 100dB SPL, THD < 1%				
Level		At 115dB SPL, THD <u>≤</u> 10%				

Note: Sensitivity is specified in differential mode at maximum gain. In differential mode with unity gain, sensitivity specification is -36 ± 3 dB. In single ended mode with unity gain, sensitivity specification is -42 ± 3 dB.

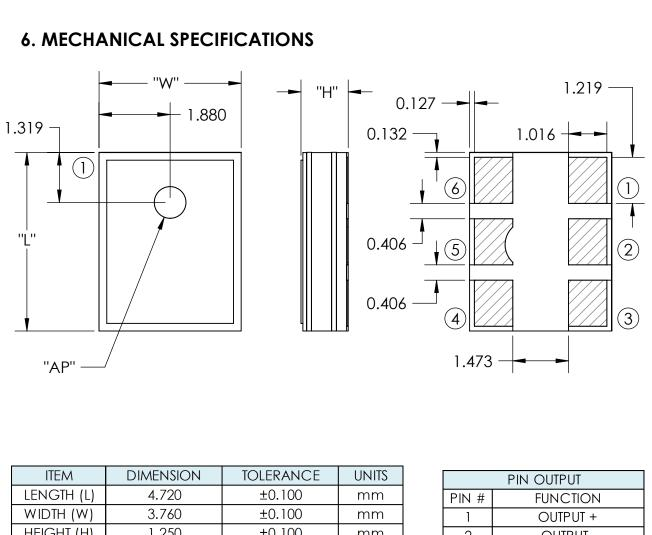




Knowles Acoustics, a division of Knowles Electronics, LLC.

Revision: D Release Level: Active Sheet 3 of 10





ITEM	DIMENSION	TOLERANCE	UNITS
LENGTH (L)	4.720	±0.100	mm
WIDTH (W)	3.760	±0.100	mm
HEIGHT (H)	1.250	±0.100	mm
ACOUSTIC	Ø0.838	±0.100	mm
PORT (AP)	Ø0.000	±0.100	mm

PIN OUTPUT		
PIN #	FUNCTION	
1	OUTPUT +	
2	OUTPUT -	
3	GAIN	
4	GROUND	
	NO CONNECT OR	
5	GROUND	
6	POWER (Vdd)	

Note:



Dimensions are in milimeters unless otherwise specified.

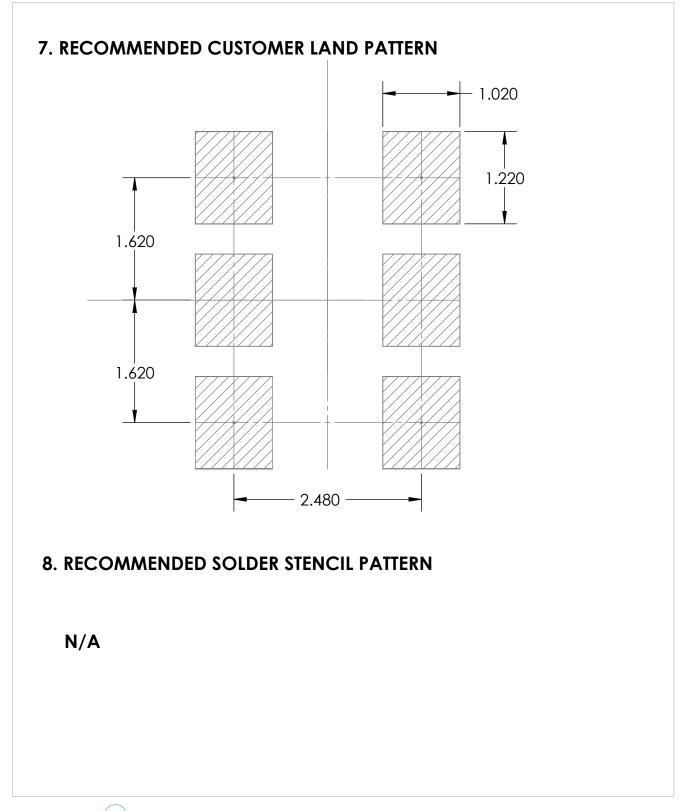
Tolerance ± 0.15 mm unless otherwise specified.



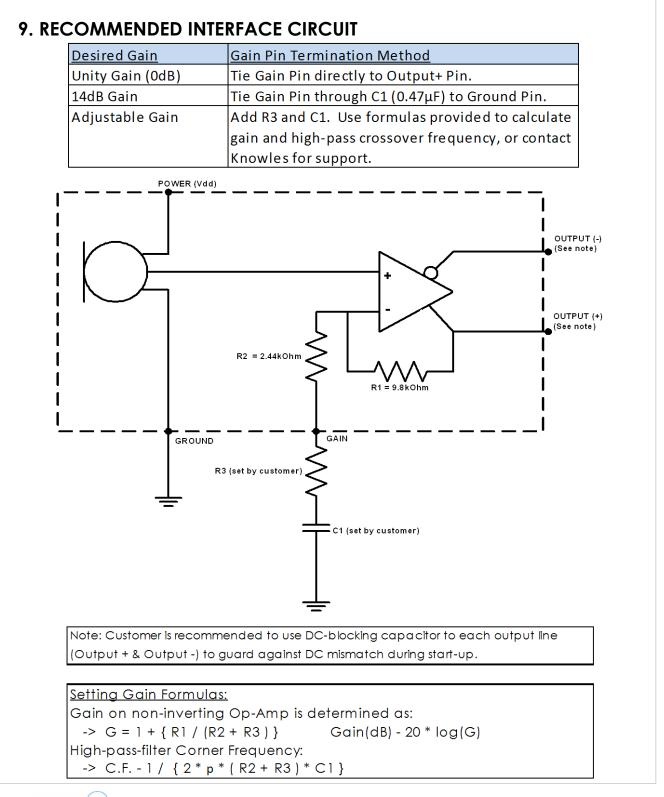
Knowles Acoustics, a division of Knowles Electronics, LLC.

Revision: D Release Level: Active Sheet 4 of 10







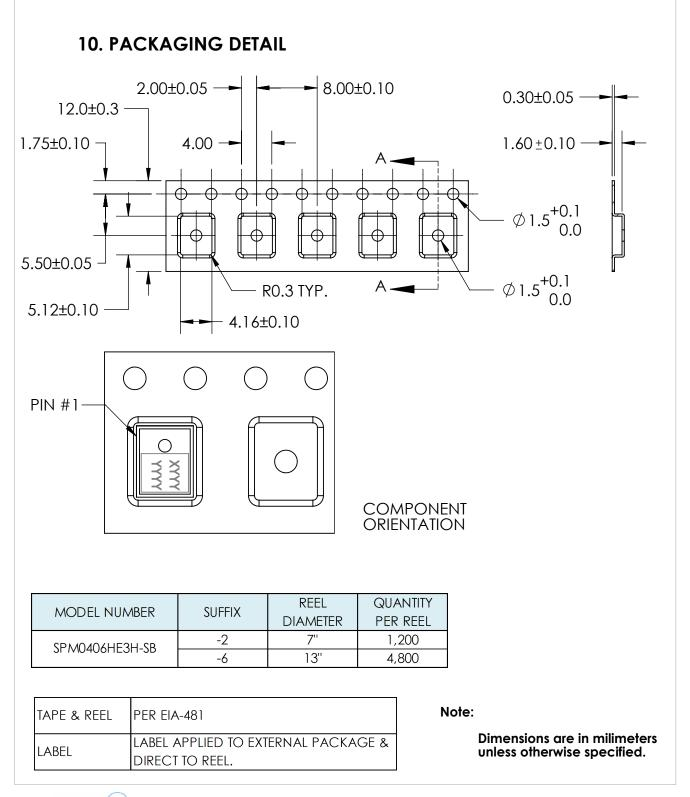




Knowles Acoustics, a division of Knowles Electronics, LLC.

Revision: D Release Level: Active Sheet 6 of 10





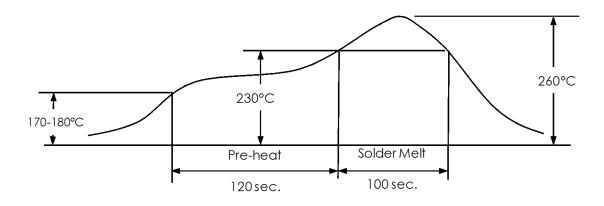


Knowles Acoustics, a division of Knowles Electronics, LLC.

Revision: D Release Level: Active Sheet 7 of 10



11. SOLDER FLOW PROFILE



Stage	Temperature Profile	Time (maximim)
Pre-heat	170 ∼ <mark>1</mark> 80°C	120 sec.
Solder Melt	Above 230°C	100 sec.
Peak	260°C maximum	30 sec.

12. ADDITIONAL NOTES

- (A) Shelf life: Twelve (12) months when devices are to be stored in factory supplied, unopened ESD moisture sensitive bag under maximum environmental conditions of 30°C, 70% R.H.
- MSL (moisture sensitivity level) Class 2a. Do not pull a vacuum over port hole of the microphone. Pulling a vacum over (B) (C) the port hole can damage the device.
- Do not board wash after the reflow process. Board washing and cleaning agents (D) can damage the device. Do not expose to ultrasonic processing or cleaning. Do not brush board after the reflow process. Brushing the board with/without
- (E) solvents can damage the device.
- Do not insert any object in port hole of device at any time as this can damage (F) the device.
- (G) Number of reflow - Recommend no more than 3 cycles.



Knowles Acoustics, a division of Knowles Electronics, LLC.



13. RELIABILITY SPECIFICATIONS

Note: After test conditions are performed, the sensitivity of the microphone shall not deviate more than 3dB from its initial value.

Test	Description
Thermal Shock	100 cycles of air-air thermal shock from -40°C to
Inernal shock	+125°C with 15 minute soaks. (ICE 68-2-4)
High Temperature	+105°C environment for 1,000 hours. (ICE 68-2-2 Test
Storage	Ba)
Low Temperature Storage	-40°C environment for 1,000 hours. (ICE 68-2-2 Test Aa)
High Temperature Bias	+105°C environment while under bias for 1,000 hours. (ICE 68-2-2 Test Ba)
Low Temperature Bias	-40°C environment while under bias for 1,000 hours. (ICE 68-2-2 Test Aa)
Temperature / Humidity	+85°C/85% R.H. environment while under bias for 336
Bias	hours. (JESD22-A101A-B)
Vibration	4 cycles lasting 12 minutes from 20 TO 2,000 Hz in X, Y and Z direction with peak acceleration of 20g. (MIL 883E, Method 2007.2, A)
Electrostatic Discharge	3 discharges at +/-8kV direct contact to lid when unit is grounded (IEC 61000-4-2) and 3 discharges at +/-1kV direct contact to I/O pins. (MIL 883E, Method 3015.7)
Reflow	5 reflow cycles with peak temperature of +260°C.
Mechanical Shock	3 pulses of 10,000g in the X, Y and Z direction. (IEC 68-2- 27, Test Ea)





14. SPECIFICATION REVISIONS

Revision	Detailed Specification Changes	Date
С	Preliminary Specification in new format	7-27-2009
D	Changed R1 from 22kOhms to 9.8kOhms (Sheet 6) (MDurso C10110553)	11-13-09

The information contained in this literature is based on our experience to date and is believed to be reliable and it is subject to change without notice. It is intended as a guide for use by persons having technical skill at their own discretion and risk. We do not guarantee favorable results or assume any liability in connection with its use. Dimensions contained herein are for reference purposes only. For specific dimensional requirements consult factory. This publication is not to be taken as a license to operate under, or recommendation to infringe any existing patents. This supersedes and voids all previous literature.



Knowles Acoustics, a division of Knowles Electronics, LLC.