High Output IP3 Driver Amplifier 1700 - 2500 MHz

Features

- 42 dBm Output IP3
- 24 dBm P1dB
- Chip Scale Leadless Package
- Single Positive Supply Voltage

Description

M/A-COM's MAAMSS0007 RF driver amplifier is a GaAs MMIC which exhibits high OIP3 as well as high gain and low power consumption in a low-cost 3 mm PQFN surface mount plastic package.

The MAAMSS0007 employs a monolithic single stage design featuring a convenient 50-ohm input/ output impedance that minimizes the number of external components required. The device runs off a single +5 volt supply and draws 100 mA typically. The design provides excellent performance from 1700 to 2500 MHz.

The MAAMSS0007 is fabricated using M/A-COM's iHBT process to realize low current and high power functionality. The process features full passivation for increased performance and reliability.

Ordering Information ^{1,2}

Part Number	Package
MAAMSS0007	Bulk Packaging
MAAMSS0007SMB	Sample Kit
MAAMSS0007TR	1000 piece reel
MAAMSS0007TR-3000	3000 piece reel

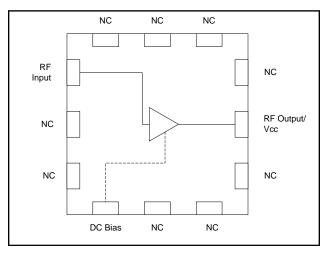
1. Reference Application Note M513 for reel size information.

2. All sample boards include 5 loose parts.

Commitment to produce in volume is not guaranteed.

1

Functional Block Diagram



Pin Configuration³

Pin No.	Function	Pin No.	Function		
1	RF Input	7	No Connection		
2	No Connection	8	RF Output/V _{CC}		
3	No Connection	9	No Connection		
4	DC Bias	10	No Connection		
5	No Connection	11	No Connection		
6	No Connection	12	No Connection		

3. The exposed pad centered on the package bottom must be connected to RF and DC ground.

Absolute Maximum Ratings⁴

Parameter	Absolute Maximum
RF Input Power ⁵	8 dBm
Voltage	6.0 volts
Operating Temperature	-40 °C to +85 °C
Storage Temperature	-65 °C to +150 °C

4. Exceeding any one or combination of these limits may cause permanent damage to this device.

5. The MAAMSS0007 is designed to operate optimally at 10 dB backed off from its output P1dB of 24.5 dBm. Driving the device at higher power levels could degrade performance.

ADVANCED: Data Sheets contain information regarding a product M/A-COM Technology Solutions is considering for development. Performance is based on target specifications, simulated results, and/or prototype measurements. Commitment to develop is not guaranteed. PRELIMINARY: Data Sheets contain information regarding a product M/A-COM Technology Solutions has under development. Performance is based on engineering tests. Specifications are typical. Mechanical outline has been fixed. Engineering samples and/or test data may be available.

• North America Tel: 800.366.2266 / Fax: 978.366.2266

- Europe Tel: 44.1908.574.200 / Fax: 44.1908.574.300
- Asia/Pacific Tel: 81.44.844.8296 / Fax: 81.44.844.8298
 Visit www.macomtech.com for additional data sheets and product information.

 M/A-COM Technology Solutions Inc. and its affiliates reserve the right to make changes to the product(s) or information contained herein without notice.



Rev. V4



High Output IP3 Driver Amplifier 1700 - 2500 MHz

Rev. V4

Electrical Specifications⁵: $T_A = +25^{\circ}C$, $V_{CC} = 5 V$, $Z_0 = 50 \Omega$

Parameter	Test Conditions		Min.	Тур.	Max.
Gain ⁶	2050 MHz	dB	12	13	15
Noise Figure ⁷	2050 MHz	dB		5.5	—
Input Return Loss	2050 MHz	dB	10	12	_
Output Return Loss	2050 MHz	dB	10	15	—
Output P1dB	2050 MHz	dBm	_	24.5	_
Output IP3	Two tone, -5 dBm/tone, 10 MHz spacing, 2050 MHz	dBm	_	42	—
Current	$V_{CC} = 5V$	mA	80	100	120

5. Pin \leq 0 dBm unless otherwise specified.

6. Gain varies at -0.008 dB/°C typical.

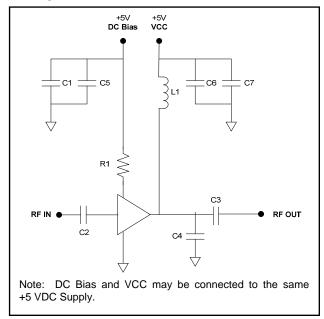
7. Noise figure varies at 0.017 dB/°C typical.

Operating the MAAMSS0007

The MAAMSS0007 can be damaged by electrostatic discharge (ESD). Use proper ESD control techniques when handling this device. To operate the MAAMSS0007, follow these steps.

- 1. Apply V_{CC} (5.0 V).
- 2. Set P_{IN}.
- 3. Turn off in reverse order.

Schematic Including Off-Chip Components for 1700 - 2500 MHz



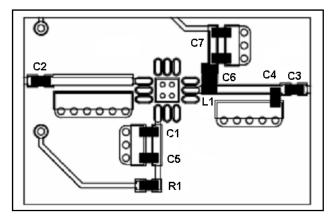
2

ADVANCED: Data Sheets contain information regarding a product M/A-COM Technology Solutions is considering for development. Performance is based on target specifications, simulated results, and/or prototype measurements. Commitment to develop is not guaranteed. PRELIMINARY: Data Sheets contain information regarding a product M/A-COM Technology Solutions are typical. Mechanical outline has been fixed. Engineering samples and/or test data may be available. Commitment to produce in volume is not guaranteed.

Component List

Part	Value	Case Size	Manufacturer
C1,C6	1000 pF	0402	Murata
C2	1.5 pF	0402	Murata
C3	39 pF	0402	Murata
C4	0.3 pF	0402	ATC
C5,C7	0.01 pF	0402	Murata
L1	33 nH	0603	Coilcraft
R1	634 Ohms	0402	Panasonic

PCB Layout



• North America Tel: 800.366.2266 / Fax: 978.366.2266

- Europe Tel: 44.1908.574.200 / Fax: 44.1908.574.300
- Asia/Pacific Tel: 81.44.844.8296 / Fax: 81.44.844.8298
 Visit www.macomtech.com for additional data sheets and product information.

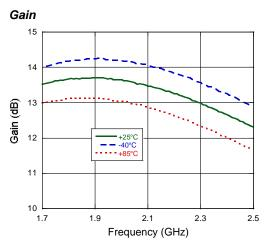
M/A-COM Technology Solutions Inc. and its affiliates reserve the right to make changes to the product(s) or information contained herein without notice.

High Output IP3 Driver Amplifier 1700 - 2500 MHz

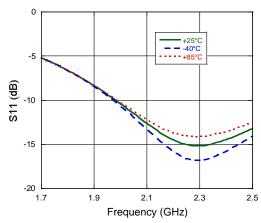


Rev. V4

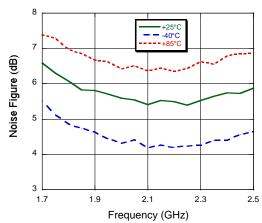
Typical Performance Curves

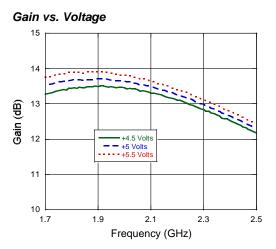


Input Return Loss

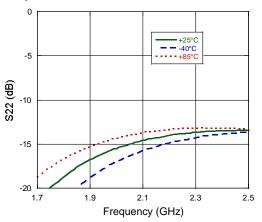


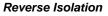


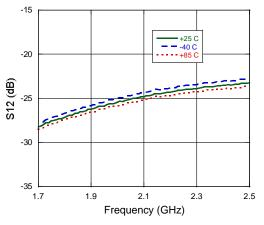




Output Return Loss







ADVANCED: Data Sheets contain information regarding a product M/A-COM Technology Solutions is considering for development. Performance is based on target specifications, simulated results, and/or prototype measurements. Commitment to develop is not guaranteed. PRELIMINARY: Data Sheets contain information regarding a product M/A-COM Technology Solutions has under development. Performance is based on engineering tests. Specifications are typical. Mechanical outline has been fixed. Engineering samples and/or test data may be available. Commitment to produce in volume is not guaranteed.

- North America Tel: 800.366.2266 / Fax: 978.366.2266 ٠ ٠
- Europe Tel: 44.1908.574.200 / Fax: 44.1908.574.300
- Asia/Pacific Tel: 81.44.844.8296 / Fax: 81.44.844.8298 Visit www.macomtech.com for additional data sheets and product information.

M/A-COM Technology Solutions Inc. and its affiliates reserve the right to make changes to the product(s) or information contained herein without notice.

³

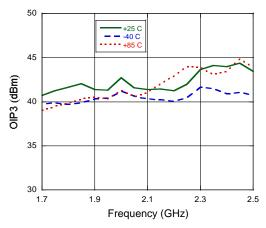
High Output IP3 Driver Amplifier 1700 - 2500 MHz



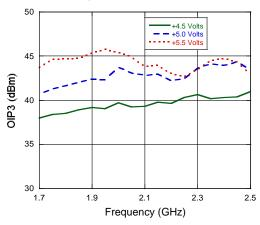
Rev. V4

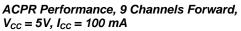
Typical Performance Curves

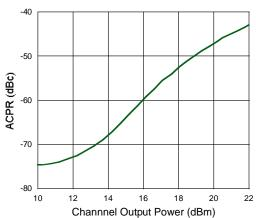
OIP3 (Pin = -5 dBm/tone)



OIP3 vs. Voltage (Pin = -5 dBm/tone)

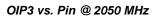


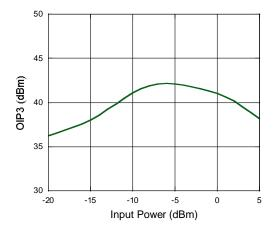




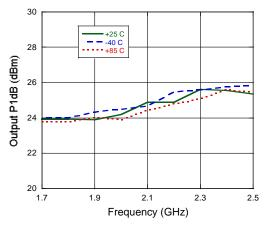
4

ADVANCED: Data Sheets contain information regarding a product M/A-COM Technology Solutions is considering for development. Performance is based on target specifications, simulated results, and/or prototype measurements. Commitment to develop is not guaranteed. **PRELIMINARY:** Data Sheets contain information regarding a product M/A-COM Technology Solutions has under development. Performance is based on engineering tests. Specifications are typical. Mechanical outline has been fixed. Engineering samples and/or test data may be available. Commitment to produce in volume is not guaranteed.









• North America Tel: 800.366.2266 / Fax: 978.366.2266

- Europe Tel: 44.1908.574.200 / Fax: 44.1908.574.300
- Asia/Pacific Tel: 81.44.844.8296 / Fax: 81.44.844.8298
 Visit www.macomtech.com for additional data sheets and product information.

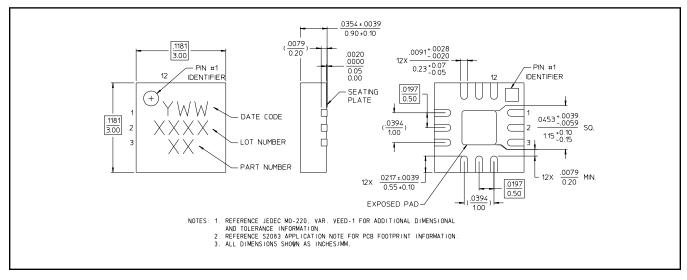
M/A-COM Technology Solutions Inc. and its affiliates reserve the right to make changes to the product(s) or information contained herein without notice.

Technology Solutions

High Output IP3 Driver Amplifier 1700 - 2500 MHz

Rev. V4

3 mm 12-Lead PQFN



Handling Procedures

Please observe the following precautions to avoid damage:

Static Sensitivity

Gallium Arsenide Integrated Circuits are sensitive to electrostatic discharge (ESD) and can be damaged by static electricity. Proper ESD control techniques should be used when handling these devices.

ADVANCED: Data Sheets contain information regarding a product M/A-COM Technology Solutions is considering for development. Performance is based on target specifications, simulated results, and/or prototype measurements. Commitment to develop is not guaranteed. **PRELIMINARY:** Data Sheets contain information regarding a product M/A-COM Technology Solutions has under development. Performance is based on engineering tests. Specifications are typical. Mechanical outline has been fixed. Engineering samples and/or test data may be available. Commitment to produce in volume is not guaranteed.

- Europe Tel: 44.1908.574.200 / Fax: 44.1908.574.300
- Asia/Pacific Tel: 81.44.844.8296 / Fax: 81.44.844.8298
 Visit www.macomtech.com for additional data sheets and product information.

M/A-COM Technology Solutions Inc. and its affiliates reserve the right to make changes to the product(s) or information contained herein without notice.

[•] North America Tel: 800.366.2266 / Fax: 978.366.2266