1. Scope of Application

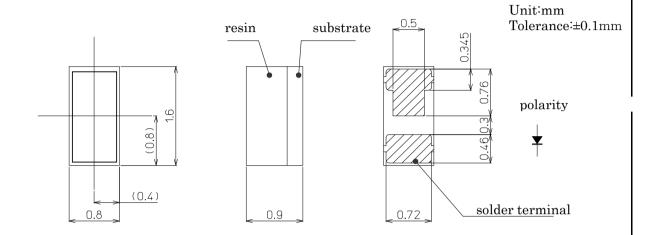
These specifications are applied to the chip type LED lamp , model $\operatorname{CL-824-MU1N-T}$

2. Part code

C L - <u>8 2 4</u> - <u>M U1 N</u> - <u>T</u>
Series 824: White LED for general lighting.
Special specifications M: General Color Rendering Index Typ. 85 Type.
Watt Class U1: Under 1 watt package.
Lighting color N: Correlated Color Temperature 5000(K)
Shipping mode— Non-coded: Bulk T: Taping (standard)

			Approved	Checked	Drawn	Symbol	CITILIGHT
						Name	CL-824-MU1N
			-			Drawing No	
Mark	Date	Description Appro.		CITIZE	N ELECT	RONICS	COLTD.

3. Outline drawing



4. Performance

(1) Absolute Maximum Rating

	,			_
Parameter	Symbol	Rating Value	Unit	
Power Dissipation	Pd	108	mW	
Forward Current	${ m I_F}$	30	mA	
Forward Pulse Current	${ m I}_{ m FP}$	100 *	mA	* 1
Reverse Voltage	V_{R}	5	V	
Operating Temperature	T_{OP}	-30 ~ +85	С	
Storage Temperature	T_{ST}	-40 ~ +100	С	
Junction Temperature	Tj _{Max}	120	С	*2
41D 10 1D 11	/10 D 1	W. 1.1 -0.1		-

^{*1}Forward Current: Duty≤1/10, Pulse Width≤0.1msec

*2 D.C. Current: Tj = Tc + Rj-c x Pd
Pulse Current: Tj = Tc + Rj-c x Pw(Power Dissipation / one-Pulse) x duty
Ts:Temperature of anode solder terminal

			Approved	Checked	Drawn	Symbol	CITILIGHT
						Name	CL-824-MU1N
						Drawing No	
Mark	Date	Description Appro.		CITIZE	N ELECT	RONICS (CO.,LTD.

(2) Electro-optical Characteristics

(Tc=25C)

Parameter	Symbol	Condition	MIN	TYP	MAX	Unit
Forward Voltage	V_{F}	I _F =20mA	2.8	3.2	3.5	V
Reverse Current	I_R	$V_R=5V$	-	-	100	μA
Thermal resistance	R_{J-s}	Junction-solder	-	175	-	C/W
uminous Intensity*	Iv	I_F =20mA	1210	1620		mcd
Luminous Flux	$\phi_{ m V}$	I_F =20mA	-	(4.5)		lm
High General Color Rendering Index	Ra	I_F =20mA	80	85	-	-

^{*1} In accordance with NIST standard

Ranking (Condition : I_F =20mA , T_a =25C)

Parameter	Symbol	Rank	MIN	MAX	Unit
		Q	2.8	3.0	
Forward Voltage	$ m V_{ m F}$	R	3.0	3.2	V
		S	3.2	3.5	
		В	1210	1376	
Luminous Intensity	I_{v}	С	1376	1861	mcd
		D	1861	2023	

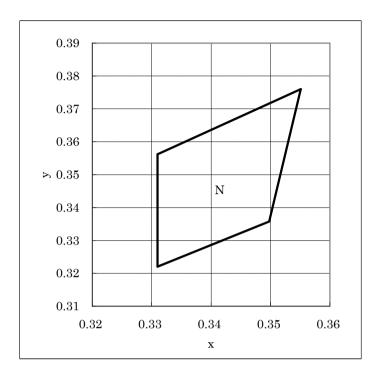
Chromaticity coordinates

(Condition : I_F =20mA ,Tc=25C)

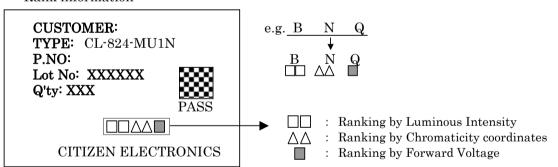
Color Rank	X	у
	0.3551	0.3760
N	0.3310	0.3562
	0.3310	0.3220
	0.3498	0.3357

Note 1) The tolerance of measurement at our tester is VF±3% , $\phi v\pm 10\%$, Chromaticity(x,y)±0.01. Note 2) For handling ,please apply CMOS LSI or equivalent any electrostatic effect.

			Approved	Checked	Drawn	Symbol	CITILIGHT
						Name	CL-824-MU1N
						Drawing No	
Mark	Date	Description Appro.		CITIZEI	N ELECT	RONICS	CO.,LTD.



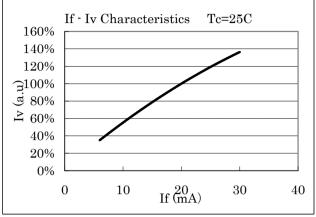




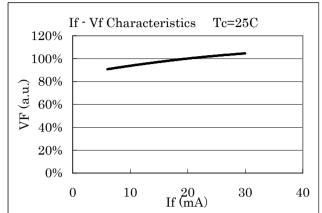
			Approved	Checked	Drawn	Symbol	CITILIGHT
						Name	CL-824-MU1N
						Drawing No	
Mark	Date	Description Appro.		CITIZE	N ELECT	RONICS (CO.,LTD.

5. Characteristics

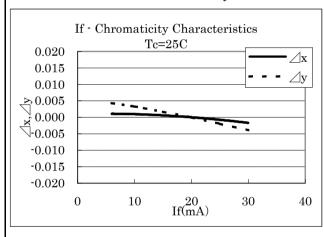
Forward Current vs. Relative Luminous Intensity



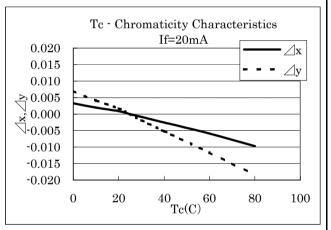
Forward Current vs. Forward Voltage



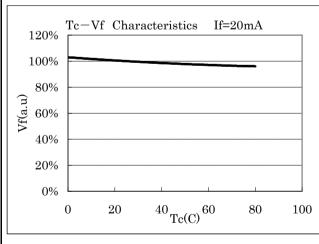
Forward Current vs. Chromaticity Coordinate



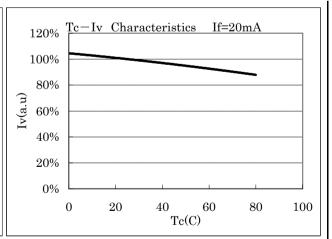
Case Temperature vs. Chromaticity Coordinate



Case Temperature vs. Forward Voltage

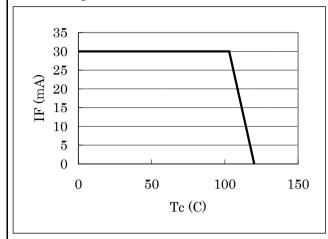


Case Temperature vs. Relative Luminous Intensi

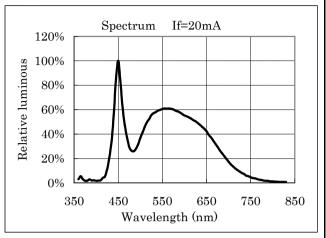


			Approved	Checked	Drawn	Symbol	CITILIGHT
						Name	CL-824-MU1N
						Drawing No	
Mark	Date	Description Appro.		CITIZEI	N ELECT	RONICS (CO.,LTD.

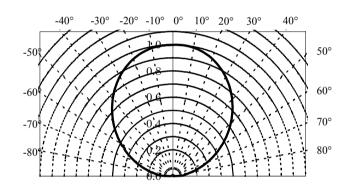
Case Temperature vs. Allowable Forward Current



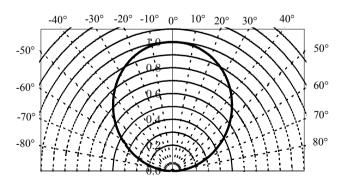
Spectrum



Directive Characteristic







			Approved	Checked	Drawn	Symbol	CITILIGHT
						Name	CL-824-MU1N
						Drawing No	
Mark	Date	Description Appro.		CITIZEI	N ELECT	RONICS	CO.,LTD.

6. Reliability

(1)Details of the tests

Test Item	Test Condition
Life Test in Continuous Operation	$25\pm3\mathrm{C},\mathrm{I_F}=20\mathrm{mA},1000\pm24/\text{-}12\mathrm{hours}$
Low Temperature Storage Test	-40+3/-5C , 1000+24/-12hours
High Temperature Storage Test	100+5/-3, 1000+24/-12hours
Moisture-proof Test	60 ±2C, 90 ±5%RH for 1000+24/-12hours
Thermal Shock Test	-40C ,30 minutes and 100C , 30 minutes, 100cycle
Solder Heat Resistance Test	Recommended temperature profile (reflow soldering) × 2, (2nd test must be started after the samples

(2) Judgment Criteria of Failure for Reliability Test

(Ta=25C)

Measuring Item	Symbol	Measuring Condition	Judgment Criteria for Failure
Forward Voltage	$ m V_{F}$	$I_F=20mA$	>U×1.2
Reverse Current	${ m I}_{ m R}$	$V_R=5V$	>U×2
Luminous Intensity	I_V	I_F =20mA	<s×0.7< td=""></s×0.7<>

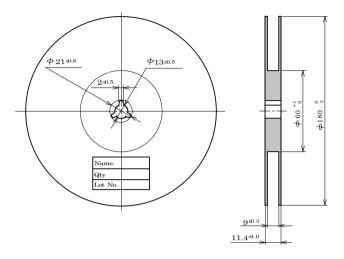
U defines the upper limit of the specified characteristics. S defines the initial value.

Note: Measurement shall be taken between 2 hours and 24 hours, and the test pieces should be returned to the normal ambient conditions after the completion of each test.

			Approved	Checked	Drawn	Symbol	CITILIGHT
						Name	CL-824-MU1N
						Drawing No	
Mark	Date	Description Appro.	CITIZEN ELECTRONICS CO.,LTD.				

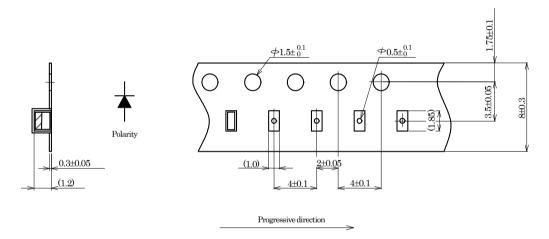
- 7. Taping Specifications (in accordance with JIS standard)
- (1) Shape and Dimensions of Reel

(Unit: mm)

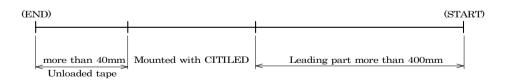


(2) Dimensions of Tape

(Unit: mm)



(3) Configuration of Tape



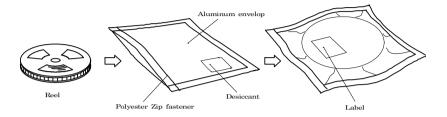
(4) Quantity: 2500pcs/reel

			Approved	Checked	Drawn	Symbol	CITILIGHT
						Name	CL-824-MU1N
						Drawing No	
Mark	Date	Description Appro.	CITIZEN ELECTRONICS CO.,LTD.				

8. Packing Specifications

8-1. Moisture-proof Packing

To prevent moisture absorption during transportation and storage, reels are packed in aluminum envelopes which contain a desiccant with a humidity indicator.



8-2. Storage

To prevent moisture absorption, it is strongly recommended that reels (in bulk or taped) should be stored in the dry box (or the desiccator) with a desiccant as the appropriate storage place. If not, the following is recommended.

Temperature: 5~30C Humidity: 60%RH max

The devices should be mounted as soon as possible after unpacking. If you store the unpacked reels, please store them in the dry box or seal them into the envelop again.

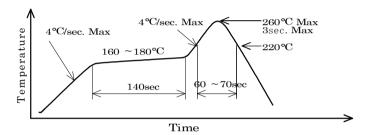
			Approved	Checked	Drawn	Symbol	CITILIGHT
						Name	CL-824-MU1N
						Drawing No	
Mark	Date	Description Appro.	CITIZEN ELECTRONICS CO.,LTD.				

9. Precautions

9-1. Soldering

(1) Lead free solderin

- 1) Following soldering paste is recommended Melting temperature: $216 \sim 220$ C. Composition: Sn 3.5Ag 0.75Cu
- 2) The temperature profile at the top surface of the parts is recommended as shown below.
- 3) It is requested that products should be handled after their temperature has dropped down to the normal room temperature



9-2. Washing

- (1) When washing after soldering is needed, following conditions are requested.
- a) Washing solvent: Pure Water
- b) Temperature, time: $50\mathrm{C}$ or less \times 30 seconds max. or $30\mathrm{C}$ or less \times 3 minutes max.
- c) Ultrasonic washing: 300W or less

9-3. Other directions

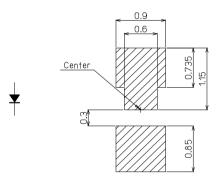
- (1) It is requested to avoid any stress added to the resin portion while it is heated.
- (2) It is requested to avoid any friction by sharp metal nail etc. to the resin portion.

			Approved	Checked	Drawn	Symbol	CITILIGHT
						Name	CL-824-MU1N
						Drawing No	
Mark	Date	Description Appro.	CITIZEN ELECTRONICS CO.,LTD.				

10. Designing precautions

- (1) The current limiting resistor should be placed in the circuit so that is driven within its rating. Also avoid reverse voltage (over-current) applied instantaneously when ON or OFF.
- (2) When pulse driving current is applied, average current consumption should be within the rating. Also avoid reverse voltage applied when put off.
- (3) Recommended soldering pattern

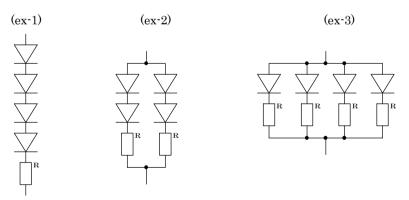
<For reflow soldering>



Unit: mm

The above dimensions are not the one which guarantee the performance of mountability. The use of the above pattern is recommended to use after deep study at your site.

- (4) When assembling the circuit board into the finished products, care must be taken to avoid the component parts from touching other parts.
- (5) When using multiple LEDs, it is required to connect a current limiting resistor on each path which the current flows to the LEDs.



- (6) Other
- 1) This product complies with RoHs directives.
- 2) When this product is secondarily fabricated such as change in shape, it is not included in our warranty.
- 3) The agreement of formal product specifications is required prior to mass production.

			Approved	Checked	Drawn	Symbol	CITILIGHT
						Name	CL-824-MU1N
						Drawing No	
Mark	Date	Description Appro.		CITIZE	N ELECT	RONICS	CO.,LTD.