

SM1117A

1A Low Dropout Positive Adjustable or Fixed-Mode Regulator

RoHS Compliant Product

Description

The SM1117A is a low dropout at positive adjustable or fixed-mode regulator with min. of 1A output current capability. The product is specifically designed to provide well-regulated supply for low voltage IC applications such as high-speed bus termination and low current 3.3V logic supply. SM1117A is also well suited for other applications such as VGA cards. SM1117A is guaranteed to have lower than 1.4V dropout at full load current making it ideal to provide well regulated outputs of 1.25 to 5 with 6.4V to 12V input supply.

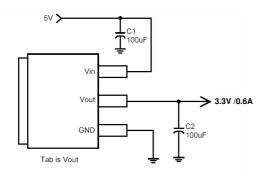
Features

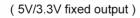
- * 1.4V Max. Dropout Full Load Current
- * 3-Terminal Adjustable or Fixed 1.5V,1.8V,2.5V,3.3V,5.0V
- * Output Current Limiting
- * Good Noise Rejection
- * Fast Transient Response
- * Built-in Thermal Shutdown

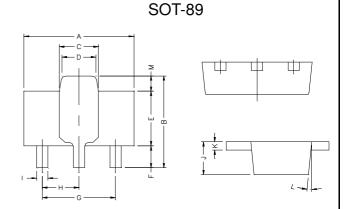
Applications

- * PC Peripheral
- * Communication

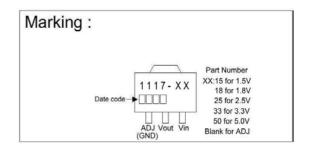
Typical Circuit

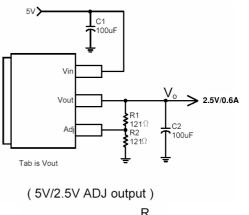






REF.	Millimeter		REF.	Millimeter		
NEF.	Min.	Max.	NEF.	Min.	Max.	
А	4.4	4.6	G	3.00 REF.		
В	4.05	4.25	Н	1.50 REF.		
С	1.50	1.70	1	0.40	0.52	
D	1.30	1.50	J	1.40	1.60	
Е	2.40	2.60	K	0.35	0.41	
F	0.89	1.20	L	5° TYP.		
				0.70 REF.		





Note: $V_o = V_{REF} * (1 + \frac{R_2}{R_1})$

http://www.SeCoSGmbH.com/

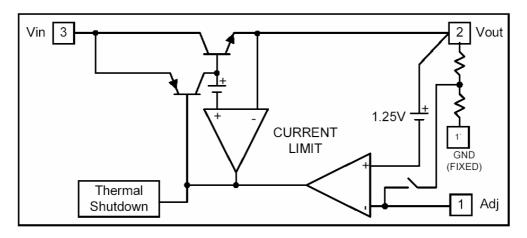
01-Jun-2002 Rev. A



SM1117A

1A Low Dropout Positive Adjustable or Fixed-Mode Regulator

Block Diagram



Pin Descriptions

Name	I/O	Pin#	Function
Adj (GND)	Ι	1	A resistor divider from this pin to the Vout pin and ground sets the output voltage (Ground only for fixed mode)
Vout	0	2	The output of the regulator. A minimum of 10uF capacitor must be connected from this pin to ground to insure stability.
Vin	I	3	The input pin of regulator .Typically a large storage capacitor is connected from this pin to ground to insure that the input voltage does not sag below the minimum dropout voltage during the load transient response .This pin must always be 1.3V higher than Vout in order for the device to regulate properly.

Absolute Maximum Ratings

Parameter	Symbol	Ratings	Unit
DC Supply Voltage	Vin	-0.3 to 12	V
Power Dissipation	PD	Internally Limited	
Storage Temperature Range	Ts⊤	-65~+150	٦°
Operating Juction Temperature Range	Тор	0~+150	S



SM1117A

1A Low Dropout Positive Adjustable or Fixed-Mode Regulator

Electrical Characteristics

PARAMETER	PARAMETER CONDITIONS		MIN	TYP	MAX	UNIT		
Reference Voltage	SM1117AADJ	lo=10mA,Tj=25℃,(Vin-Vout)=1.5V	1.225	1.250	1.275	V		
	SM1117A-1.5	lo=10mA,Tj=25℃,3V≤ Vin≤12V	1.470	1.500	1.530	V		
	SM1117A-1.8	lo=10mA,Tj=25℃,3.3V≤ Vin≤12V	1.764	1.800	1.836	V		
Output Voltage	SM1117A-2.5	lo=10mA,Tj=25℃,4V≤ Vin≤12V	2.450	2.500	2.550	V		
	SM1117A-3.3	lo=10mA,Tj=25℃,4.8V≤ Vin≤12V	3.235	3.300	3.365	V		
	SM1117A-5.0	lo=10mA,Tj=25℃,6.5V≤ Vin≤12V	4.900	5.000	5.100	V		
Line Regulation	SM1117A-XXX	lo=10mA,Vout+1.5V <vin<12v,tj=25℃< td=""><td>-</td><td>-</td><td>0.2</td><td>%</td></vin<12v,tj=25℃<>	-	-	0.2	%		
	SM1117AADJ	Vin=3.3V,Vadj=0,0mA <lo<1a,tj=25℃(note 1,2)<="" td=""><td>-</td><td>-</td><td>1</td><td>%</td></lo<1a,tj=25℃(note>	-	-	1	%		
	SM1117A-1.5	Vin=3V,0mA <lo<1a,tj=25℃ (note="" 1,2)<="" td=""><td>-</td><td>12</td><td>15</td><td>mV</td></lo<1a,tj=25℃>	-	12	15	mV		
Lood Degulation	SM1117A-1.8	Vin=3.3V,0mA <io<1a,tj=25°c (note="" 1,2)<="" td=""><td>-</td><td>15</td><td>18</td><td>mV</td></io<1a,tj=25°c>	-	15	18	mV		
Load Regulation	SM1117A-2.5	Vin=4V,0mA <lo<1a,tj=25℃ (note="" 1,2)<="" td=""><td>-</td><td>20</td><td>25</td><td>mV</td></lo<1a,tj=25℃>	-	20	25	mV		
	SM1117A-3.3	Vin=5V,0mA <lo<1a,tj=25℃ (note="" 1,2)<="" td=""><td>-</td><td>26</td><td>33</td><td>mV</td></lo<1a,tj=25℃>	-	26	33	mV		
	SM1117A-5.0	Vin=8V,0mA <lo<1a,tj=25℃ (note="" 1,2)<="" td=""><td>-</td><td>40</td><td>50</td><td>mV</td></lo<1a,tj=25℃>	-	40	50	mV		
Dropout Voltage (VIN-VOUT)	SM1117AADJ/1.5/ 1.8/2.5/3.3/5.0	lo=1A,(∆Vout=0.1% Vout)	-	1.3	1.4	v		
Current Limit	SM1117AADJ/1.5/ 1.8/2.5/3.3/5.0	Vin-Vout=5V	1.1	-	-	A		
Minimum Load Current	SM1117A-XXX	0℃≤Tj≤125℃	-	5	10	mA		
Thermal Regulation	Ta=25℃,30ms pulse		-	0.008	0.04	%/W		
	F=120HZ,Cout=25uF Tantalum, Iout=1A							
Ripple Rejection	SM1117A-XXX	VIN=VOUT+3V	-	60	70	dB		
Temperature Stability	lo=10mA		-	0.5	-	%		
θJA Thermal Resistance Junction–to-Ambient(No heat sink ;No air flow)			-	300	-	°C/w		
θJC Thermal Resistance Junction-to-Case	Control Circuitry/Power Transistor			100	-	°C/w		

Note 1: See thermal regulation specifications for changes in output voltage due to heating effects. Line and load regulation are measured at a constant junction Temperature by low duty cycle pulse testing .Load regulation is measured at the output lead =1/18" from the package.

Note 2: Line and load regulation are guaranteed up to the maximum power dissipation of 15W.Power dissipation is determined by the difference between input and output and the output current .Guaranteed maximum power dissipation will not be available over the full input/output range.

Note 3: Quiescent current is defined as the minimum output current required in maintaining regulation .At 12V input/output differential the device is guaranteed to regulate if the output current is greater than 10mA.

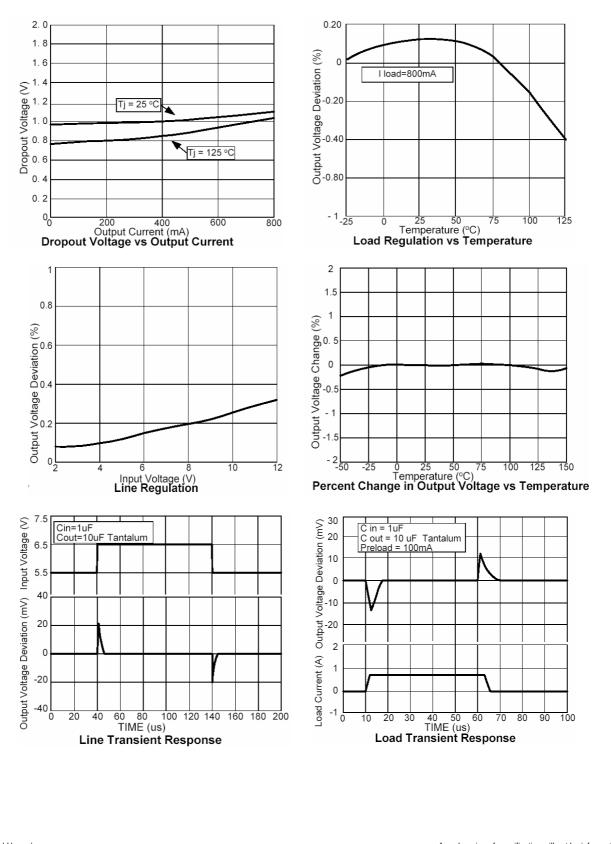


Elektronische Bauelemente

SM1117A

1A Low Dropout Positive Adjustable or Fixed-Mode Regulator

Characteristics Curve



h tp://www.SeCoSGmbH.com/