

SURFACE MOUNT SCHOTTKY BARRIER DIODE ARRAY

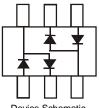
Features

- Low Forward Voltage Drop
- **Guard Ring Construction for Transient Protection**
- Fast Switching
- Low Reverse Capacitance
- Lead Free/RoHS Compliant (Note 3)
- "Green" Device, (Note 4 and 5)



Mechanical Data

- Case: SOT-26
- Case Material: Molded Plastic, "Green" Molding Compound, Note 5. UL Flammability Classification Rating 94V-0
- Moisture Sensitivity: Level 1 per J-STD-020D
- Polarity: See Diagram
- Leads: Solderable per MIL-STD-202, Method 208
- Lead Free Plating (Matte Tin Finish annealed over Copper leadframe).
- Marking Information: See Page 2
- Ordering Information: See Page 2
- Weight: 0.016 grams (approximate)



Device Schematic

Maximum Ratings @T_A = 25°C unless otherwise specified

Characteristic	Symbol	Value	Unit
Peak Repetitive Reverse Voltage Working Peak Reverse Voltage DC Blocking Voltage	V _{RRM} V _{RWM} V _R	40	V
RMS Reverse Voltage	V _{R(RMS)}	28	V
Forward Continuous Current (Note 1)	I _{FM}	350	mA
Non-Repetitive Peak Forward Surge Current @ t ≤ 1.0	s I _{FSM}	1.5	Α

Thermal Characteristics

Characteristic	Symbol	Value	Unit
Power Dissipation (Note 1)	P_{D}	225	mW
Thermal Resistance, Junction to Ambient Air (Note 1)	$R_{\theta JA}$	444	°C/W
Operating and Storage Temperature Range	T _J , T _{STG}	-65 to +125	°C

Electrical Characteristics @T_A = 25°C unless otherwise specified

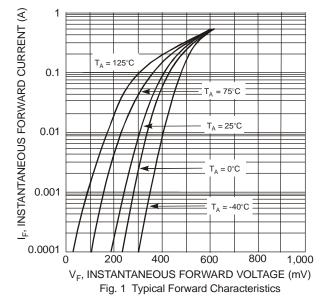
Characteristic	Symbol	Min	Тур	Max	Unit	Test Condition
Reverse Breakdown Voltage (Note 2)	$V_{(BR)R}$	40	_	_	V	$I_R = 100 \mu A$
Forward Voltage Drop	V _F		_	0.37 0.50 0.60	V	I _F = 20mA I _F = 100mA I _F = 200mA
Reverse Current (Note 2)	I _R	_	_	5.0	μΑ	$V_R = 30V$
Total Capacitance	C _T	_	50	_	pF	$V_R = 0V, f = 1.0MHz$
Reverse Recovery Time	t _{rr}	_	10	_	ns	$I_F = I_R = 200 \text{mA},$ $I_{rr} = 0.1 \times I_R, R_L = 100 \Omega$

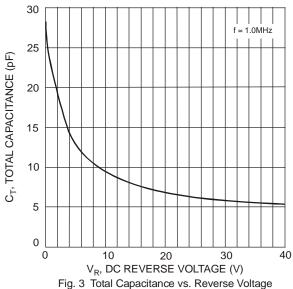
- Notes: 1. Device mounted on FR-5 PCB 1.0 x 0.75 x 0.062 inch pad layout as shown on Diodes Inc. suggested pad layout AP02001, which can be found on our website at http://www.diodes.com/datasheets/ap02001.pdf.
 - Short duration pulse test used to minimize self-heating effect.
 - 3. No purposefully added lead.

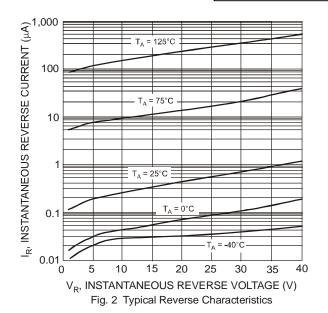
 - Diodes Inc.'s "Green" policy can be found on our website at http://www.diodes.com/products/lead_free/index.php.

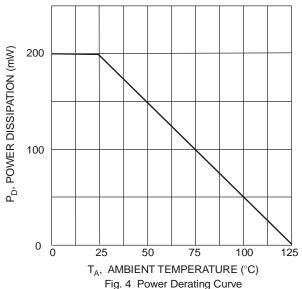
 Product manufactured with Date Code 0627 (week 27, 2006) and newer are built with Green Molding Compound. Product manufactured prior to Date Code 0627 are built with Non-Green Molding Compound and may contain Halogens or Sb2O3 Fire Retardants.









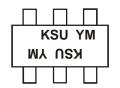


Ordering Information (Notes 5 & 6)

ĺ	Part Number	Case	Packaging
	SD103ASDM-7-F	SOT-26	3000/Tape & Reel

Notes: 6. For packaging details, go to our website at http://www.diodes.com/datasheets/ap02007.pdf.

Marking Information



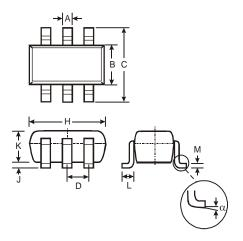
KSU = Product Type Marking Code YM = Date Code Marking Y = Year (ex: T = 2006) M = Month (ex: 9 = September)

Date Code Key

Date Coc	Citcy													
Year	2002	2003	2004	2005	2006	2007	2008	2009	2010	2011	2012	2013	2014	2015
Code	N	Р	R	S	T	U	V	W	X	Υ	Z	Α	В	С
Month	Jan	Feb	Ma	ar .	Apr	May	Jun	Jul	Aug	Se	p (Oct	Nov	Dec
Code	1	2	3	3	4	5	6	7	8	9		0	N	D

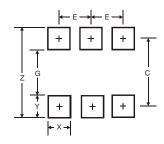


Package Outline Dimensions



	SOT-26					
Dim	Min	Max	Тур			
Α	0.35	0.50	0.38			
В	1.50	1.70	1.60			
С	2.70	3.00	2.80			
D	D — 0.95					
Н	2.90	3.10	3.00			
J	0.05					
K 1.00 1.30 1.10						
L	L 0.35 0.55 0.40					
M	M 0.10 0.20 0.15					
α	0°	8°				
All Dimensions in mm						

Suggested Pad Layout



Dimensions	Value (in mm)
Z	3.20
G	1.60
X	0.55
Y	0.80
С	2.40
E	0.95

IMPORTANT NOTICE

Diodes Incorporated and its subsidiaries reserve the right to make modifications, enhancements, improvements, corrections or other changes without further notice to any product herein. Diodes Incorporated does not assume any liability arising out of the application or use of any product described herein; neither does it convey any license under its patent rights, nor the rights of others. The user of products in such applications shall assume all risks of such use and will agree to hold Diodes Incorporated and all the companies whose products are represented on our website, harmless against all damages.

LIFE SUPPORT

Diodes Incorporated products are not authorized for use as critical components in life support devices or systems without the expressed written approval of the President of Diodes Incorporated.