

Elektronische Bauelemente

S3U1084

5A Low Dropout Positive Adjustable or Fixed-Mode Regulator

RoHS Compliant Product

Description

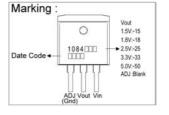
The S3U1084 is a low dropout at positive adjustable or fixed-mode regulator with min. of 5A output current capability. The product is specifically designed to provide well-regulated supply for low voltage IC applications such as high-speed bus termination and low current 3.3V logic supply. S3U1084 is also well suited for other applications such as VGA cards. S3U1084 is guaranteed to have lower than 1.5V dropout at full load current making it ideal to provide well regulated outputs of 1.25V to 3.3V with 4.7 to 12V input supply.

Features

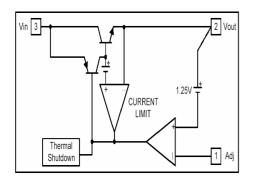
- * 1.5V Max. Dropout At Full Load Current
- * Adjustable Output Voltage or Fixed 1.5V,1.8V,2.5V,3.3V,5.0V
- * Output Current Limiting
- * Good Noise Rejection
- * Fast Transient Response
- * Built-in Thermal Shutdown

TO-263 TO-263-2L TO-263-3L TO-

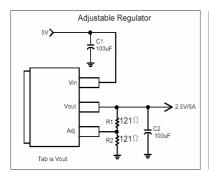
REF.	Millimeter		REF.	Millimeter		
	Min.	Max.	nEr.	Min.	Max.	
Α	4.40	4.80	c2	1.25	1.45	
b	0.76	1.00	b2	1.17	1.47	
L4	0.00	0.30	D	8.6	9.0	
С	0.36	0.5	е	2.54 REF.		
L3	1.50 REF.		L	14.6	15.8	
L1	2.29	2.79	θ	0°	8°	
Е	9.80	10.4	L2	1.27 REF.		

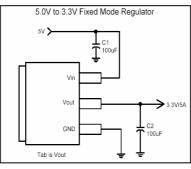


Block Diagram



Typical Circuit





http://www.SeCoSGmbH.com/

Any changing of specification will not be informed individual

01-Jun-2002 Rev. A Page 1 of 4



S3U1084

5A Low Dropout Positive Adjustable or Fixed-Mode Regulator

Pin Descriptions

Name	I/O	PIN#	FUNCTION
Adj (GND)		1	Adjustable (Ground only for fixed mode)
Vout	0	2	The output of the regulator. A minimum of 10uF capacitor must be connected from this pin to ground to insure stability.
Vin	I		The input pin of regulator .Typically a large storage capacitor is connected from this pin to ground to insure that the input voltage does not sag below the minimum dropout voltage during the load transient response .This pin must always be 1.5V higher than Vout in order for the device to regulate properly.

Absolute Maximum Ratings

Parameter	Symbol	Ratings	Unit		
DC Supply Voltage	Vin	-0.3 to 12	V		
Power Dissipation	P□	Internally Limited			
Storage Temperature Range	Tst	-65~+150	ငိ		
Operating Juction Temperature Range	Тор	0~+150	သ		

Electrical Characteristics

Symbol	Parameter	Conditions(Notes)	MIN	TYP	MAX	UNIT
VREF	S3U1084ADJ	Io=10mA, Tj=25°C, (Vin-Vout)=1.5V	1.225	1.250	1.275	V
Output Voltage	S3U1084-1.5	Io=10mA, Tj=25 °C , 3.0V≤Vin≤12V	1.470	1.500	1.530	V
	S3U1084-1.8	Io=10mA, Tj=25 °C, 3.3V≤Vin≤12V	1.764	1.800	1.836	V
	S3U1084-2.5	Io=10mA, Tj=25 °C , 4.0V≤Vin≤12V	2.450	2.500	2.550	V
	S3U1084-3.3	Io=10mA, Tj=25 °C , 4.8V≤Vin≤12V	3.235	3.300	3.365	V
	S3U1084-5.0	Io=10mA, Tj=25 °C , 6.5V≤Vin≤12V	4.900	5.000	5.100	V
Line Regulation	S3U1084XXX	Io=10mA, Vout+1.5V <vin<12v, tj="25℃</td"><td></td><td>1</td><td>0.2</td><td>%</td></vin<12v,>		1	0.2	%
	S3U1084ADJ	Vin=3.3V, 0mA <io<5a, (note="" 1,2)<="" td="" tj="25" ℃=""><td>-</td><td></td><td>1</td><td>%</td></io<5a,>	-		1	%
Load Regulation	S3U1084-1.5	Vin=3.0V, 0mA <lo<5a, (note-1,2)<="" td="" tj="25" °c=""><td></td><td>12</td><td>15</td><td>mV</td></lo<5a,>		12	15	mV
	S3U1084-1.8	Vin=3.3V, 0mA <lo<5a, (note-1,2)<="" td="" tj="25" °c=""><td></td><td>15</td><td>18</td><td>mV</td></lo<5a,>		15	18	mV
	S3U1084-2.5	Vin=4.0V, 0mA <io<5a, (note="" 1,2)<="" td="" tj="25" °c=""><td>-</td><td>20</td><td>25</td><td>mV</td></io<5a,>	-	20	25	mV
	S3U1084-3.3	Vin=5.0V, 0mA <lo<5a, (note="" 1,2)<="" td="" tj="25" °c=""><td>-</td><td>26</td><td>33</td><td>mV</td></lo<5a,>	-	26	33	mV
	S3U1084-5.0	Vin=8.0V, 0mA <lo<5a, (note-1,2)<="" td="" tj="25" °c=""><td></td><td>40</td><td>50</td><td>mV</td></lo<5a,>		40	50	mV
ΔVο	Dropout Voltage	Io=5.0A(∆Vout=1% Vout)	-	1.4	1.5	V
ILIM	Current Limit	Vin-Vout=5V	5.1	-	-	Α
IMIN	Minimum Load Current	Vin=5V (adjustable model)	-	5	10	mA
ladj	Adjust Pin Current	Vin=12V, Io=10mA	-	55	100	uA
IQ	Quiescent Current	Vin=12V, Io=0mA (fixed model)	-	-	12	mA
	Temperature Stability	Io=10mA	-	0.5	-	%
θЈА	Thermal Resistance Junction-to-Ambient(No heat sink ;No air flow)		-	91	-	°C/ w
θJC	Thermal Resistance Junction-to-Case		-	10	-	°C/ w

Note 1: See thermal regulation specifications for changes in output voltage due to heating effects. Line and load regulation are measured at a constant junction Temperature by low duty cycle pulse testing .Load regulation is measured at the output lead =1/18" from the package.

Note 2: Line and load regulation are guaranteed up to the maximum power dissipation of 15W. Power dissipation is determined by the difference between input and output and the output current .Guaranteed maximum power dissipation will not be available over the full input/output range.

http://www.SeCoSGmbH.com/

Any changing of specification will not be informed individua



Elektronische Bauelemente

S3U1084

5A Low Dropout Positive Adjustable or Fixed-Mode Regulator

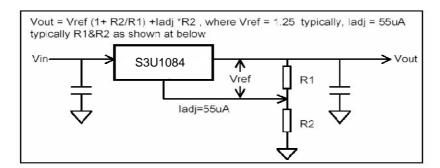
Functional Description

Introduction

The S3U1084 adjustable Low Dropout (LDO) regulator is a 3 terminal device that can easily be programmed with the addition of two external resistors to any voltages within the range of 1.25V to 2.5V. The S3U1084 only needs 1.5V differential between Vin and Vout to maintain output regulation, the output voltage tolerances are also extremely tight and they include the transient response as port of the specification. For example, Intel VRE specification calls for a total of +/-100mV including initial tolerance, load regulation and 0 to 5.0A load step. The S3U1084 is specifically designed to meet the fast current transient needs as well as providing an accurate initial voltage, reducing the overall system cost with the need for fewer output capacitors.

Output Voltage Setting

The S3U1084 can be programmed to any voltages in the range of 1.25V to 5V with the addition of R1 and R2 external resistors According to the following formula:



The S3U1084 keeps a constant 1.25V between the output pin and the adjust pin. By placing a resistor R1 across these two pins a constant current flows through R1, adding to the **ladj** current requirement of the S3U1084 is 10mA, R1 is typically selected to be 121Ω resistor so that It automatically satisfies the minimum current requirement .Notice that since ladj is typically in the range of 55uA it only adds a small error to the output voltage and should only be considered when a very precise output voltage setting is required. For example, in a typical 3.3V application where R1=121 Ω and R2=200 Ω the error due to ladj is only 0.3% of the nominal set point.

Load Regulation

Since the S3U1084 is only a 3 terminal device, it is not possible to provide true remote sensing of the output voltage at the load.

The best load Regulation is achieved when the bottom side of R2 is connected to the load and the top-side of R1 resistor is connected directly to the case or the Vout pin of the regulator and not to the load. It is important to note that for high current applications, this can re-present a significant percentage of the overall load regulation and one must keep the path from the regulator to the load as short as possible to minimize this effect.

Stability

The S3U1084 requires the use of an output capacitor as part of the frequency compensation in order to make the regulator stable. For most applications a minimum of 10uF aluminum electrolytic capacitor insures both stability and good transient response.

Thermal Design

The S3U1084 incorporates an internal shutdown that protects the device when the junction temperature exceeds the maximum allowable junction temperatures. Although this device can operate with junction temperatures in the range of 150°C, it is recommended that the selected heat sink be chosen such that during maximum continuous load operation the junction temperature is kept below the temperature.

Layout Consideration

The output capacitors must be located as close to the Vout terminal of the device as possible .It is recommended to use a section of a layer of the PC board as a plane to connect the Vout pin to the output capacitors to prevent any high frequency oscillation that may result due to excessive trace inductance.

h tp://www.SeCoSGmbH.com/

Any changing of specification will not be informed individual

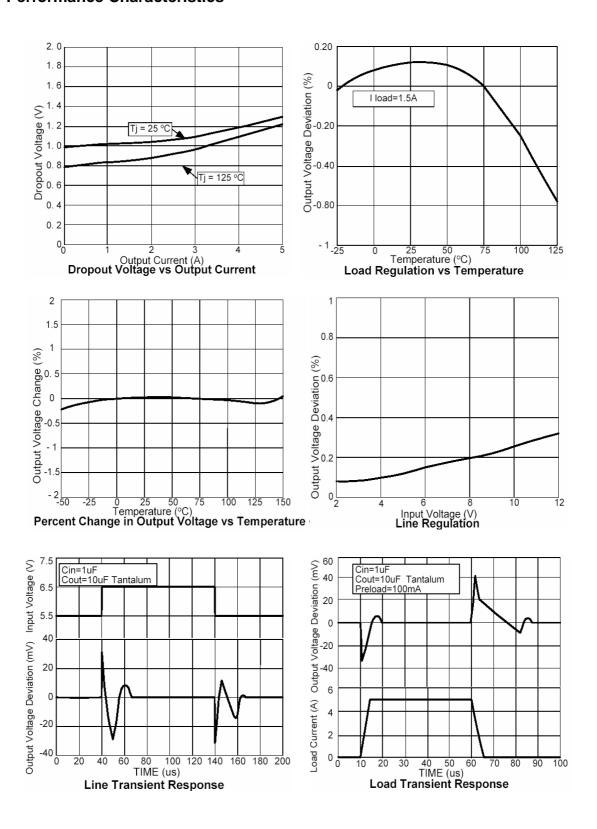


Elektronische Bauelemente

S3U1084

5A Low Dropout Positive Adjustable or Fixed-Mode Regulator

Performance Characteristics



h tp://www.SeCoSGmbH.com/

Any changing of specification will not be informed individual