LOW CAPACITANCE TVS ARRAY



DESCRIPTION

The ESOT12LCC-1, is a high frequency, transient suppression protector of wireless telecommunications applications for portable devices. This device is packaged in a SOT-23-6 plastic case and is available in a 12 volt, bidirectional configuration.

Due to its low capacitance, the ESOT12LCC-1 is ideal protection of Ethernet or USB port interfaces against the effects of electrostatic discharge (ESD) and electrical fast transients (EFT). This device meets the requirements of IEC 61000-4-2 and IEC 61000-4-4.

FEATURES

- Compatible with IEC 61000-4-2 (ESD): Air 15kV, Contact 8kV
- Compatible with IEC 61000-4-4 (EFT): 40A, 5/50ns
- 250 Watts Peak Pulse Power per Line(tp = 8/20µs)
- Protects Two Bidirectional Lines
- Bidirectional Configuration
- Low Leakage Current < 1.0μA
- Low Capacitance < 3pF per Line
- RoHS Compliant
- REACH Compliant

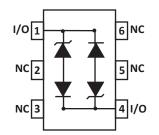
MECHANICAL CHARACTERISTICS

- Molded JEDEC SOT-23-6 Package
- Approximate Weight: 16 milligrams
- Lead-Free Pure-Tin Plating (Annealed)
- Solder Reflow Temperature:
 - Pure-Tin Sn, 100: 260-270°C
- Flammability Rating UL 94V-0
- 8mm Tape and Reel per EIA Standard 481

APPLICATIONS

- Ethernet 10/100/1000 Base T
- CAN Bus
- SMART Phones
- Audio/Video Inputs
- Portable Electronics
- E1/T1 & E3/T3

PIN CONFIGURATION



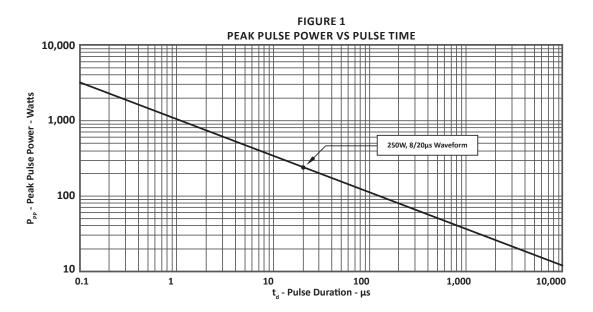
TYPICAL DEVICE CHARACTERISTICS

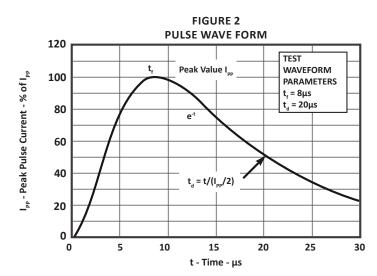
05292

MAXIMUM RATINGS @ 25°C Unless Otherwise Specified							
PARAMETER	SYMBOL	VALUE	UNITS				
Peak Pulse Power (tp = 8/20µs) - See Figure 1	P _{PP}	250	Watts				
Operating Temperature	T _L	-55 to 150	°C				
Storage Temperature	T _{stg}	-55 to 150	°C				

ELECTRICAL CHARACTERISTICS PER LINE @ 25°C Unless Otherwise Specified								
PART DEVICE RATED MINIMUM MAXIMUM MAXIMUM NUMBER MARKING STAND-OFF BREAKDOWN CLAMPING LEAKAGE CA (Note 1) VOLTAGE VOLTAGE VOLTAGE CURRENT								
		V _{WM} VOLTS	@ 1mA V _(BR) VOLTS	@ I _p = 1A V _c VOLTS	@V _{wm} Ι _D μΑ	@0V, 1MHz C pF		
ESOT12LCC-1	12L	12.0	13.3	19.0	1	3		
NOTES 1. Test between pins 1 to 4 in both directions.								

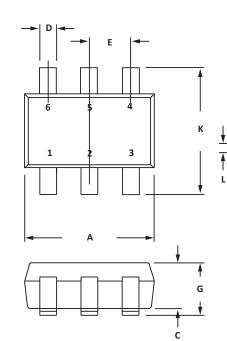
TYPICAL DEVICE CHARACTERISTICS

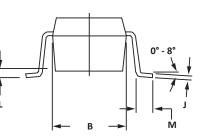




SOT-23-6 PACKAGE INFORMATION

OUTLINE DIMENSIONS							
DIM	MILLIN	IETERS	INCHES				
DIN	MIN	MAX	MIN	MAX			
А	2.80	3.05	0.110	0.120			
В	1.50	1.75	0.059	0.070			
С	0.90	1.30	0.036	0.051			
D	0.30	0.40	0.012	0.016			
E	0.85	1.05	0.033	0.040			
G	0.90	1.45	0.036	0.057			
J	0.09	0.20	0.003	0.008			
к	2.60	3.00	0.102	0.118			
L	0.0	0.15	0.0	0.006			
М	0.30	0.60	0.012	0.024			
NOTE							





NOTES

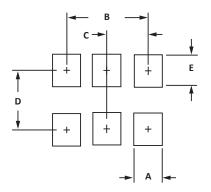
05292

1. Controlling dimension: inches.

2. Dimensioning and tolerances per ANSI Y14.5M, 1985.

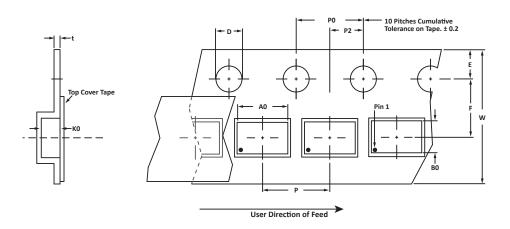
3. Dimensions are exclusive of mold flash and metal burrs.

PAD LAYOUT DIMENSIONS						
DIM	MILLIMETERS	INCHES				
DIM	NOMINAL	NOMINAL				
А	0.70	0.028				
В	1.90	0.074				
С	0.95	0.037				
D	2.40	0.094				
E	1.00	0.039				
	NOTES 1. Controlling dimension: inches.					



TAPE AND REEL

05292



SPECIFICATIONS												
REEL DIA.	TAPE WIDTH	A0	В0	ко	D	E	F	W	PO	P2	Р	tmax
178mm (7")	8mm	3.20 ± 0.10	3.20 ± 0.10	1.65 ± 0.10	1.50 ± 0.10	1.75 ± 0.10	3.50 ± 0.05	8.00 ± 0.30	4.00 ± 0.10	2.00 ± 0.05	4.00 ± 0.10	0.25
 Surface mount pro Suffix - T7 = 7" Ree 	NOTES 1. Dimensions are in millimeters. 2. Surface mount product is taped and reeled in accordance with EIA-481. 3. Suffix - T7 = 7" Reel - 3,000 pieces per 8mm tape. 4. Marking on Part - marking code (see page 2) and pin one defined by dot on package.											

Package outline, pad layout and tape specifications per document number 06013.R5 2/11

ORDERING INFORMATION						
BASE PART NUMBER LEADFREE SUFFIX TAPE SUFFIX QTY/REL REEL SIZE TUBE QTY						
ESOT12LCC-1	-LF	-T7	3,000	7″	n/a	

COMPANY INFORMATION

COMPANY PROFILE

ProTek Devices, based in Tempe, Arizona USA, is a manufacturer of Transient Voltage Suppression (TVS) products designed specifically for the protection of electronic systems from the effects of lightning, Electrostatic Discharge (ESD), Nuclear Electromagnetic Pulse (NEMP), inductive switching and EMI/RFI. With over 25 years of engineering and manufacturing experience, ProTek designs TVS devices that provide application specific protection solutions for all electronic equipment/systems.

ProTek Devices Analog Products Division, also manufactures analog interface, control, RF and power management products.

CONTACT US

Corporate Headquarters

2929 South Fair Lane Tempe, Arizona 85282 USA

By Telephone

General: 602-431-8101 Sales: 602-414-5109 Customer Service: 602-414-5114

By Fax

General: 602-431-2288

By E-mail:

Sales: <u>sales@protekdevices.com</u> Customer Service: <u>service@protekdevices.com</u> Technical Support: <u>support@protekdevices.com</u>

Web

www.protekdevices.com www.protekanalog.com

COPYRIGHT © ProTek Devices 2008 - This literature is subject to all applicable copyright laws and is not for resale in any manner.

SPECIFICATIONS: ProTek reserves the right to change the electrical and or mechanical characteristics described herein without notice.

DESIGN CHANGES: ProTek reserves the right to discontinue product lines without notice and that the final judgement concerning selection and specifications is the buyer's and that in furnishing engineering and technical assistance. ProTek assumes no responsibility with respect to the selection or specifications of such products. ProTek makes no warranty, representation or guarantee regarding the suitability of its products for any particular purpose, nor does ProTek assume any liability arising out of the application or use of any product or circuit and specifically disclaims any and all liability without limitation special, consequential or incidental damages.

LIFE SUPPORT POLICY: ProTek Devices products are not authorized for use in life support systems without written consent from the factory.