EVERLIGHT EVERLIGHT ELECTRONICS CO., LTD.

Technical Data Sheet

0603 Package Chip LED (0.6mm Height)

19-213A/T1D-CP2O2HY/3T

Features

- Package in 8mm tape on 7" diameter reel..
- Compatible with automatic placement equipment.
- Compatible with infrared and vapor phase reflow solder process.
- Mono-color type.
- Pb-free.
- The product itself will remain within RoHS complaint version.

Descriptions

- The 19-213A SMD LED is much smaller than lead frame type components, thus enable smaller board size, higher packing density, reduced storage space and finally smaller equipment to be obtained.
- Besides, lightweight makes them ideal for miniature applications. etc.

Applications

- Backlighting in dashboard and switch.
- Telecommunication: indicator and backlighting in telephone and fax.
- Flat backlight for LCD, switch and symbol.
- General use.


Device Selection Guide

Dout No.	Chip	Emitted Color	Resin Color	
Part No.	Material	Emitted Color		
19-213A/T1D-CP2Q2HY/3T	InGaN	Pure White	Yellow Diffused	



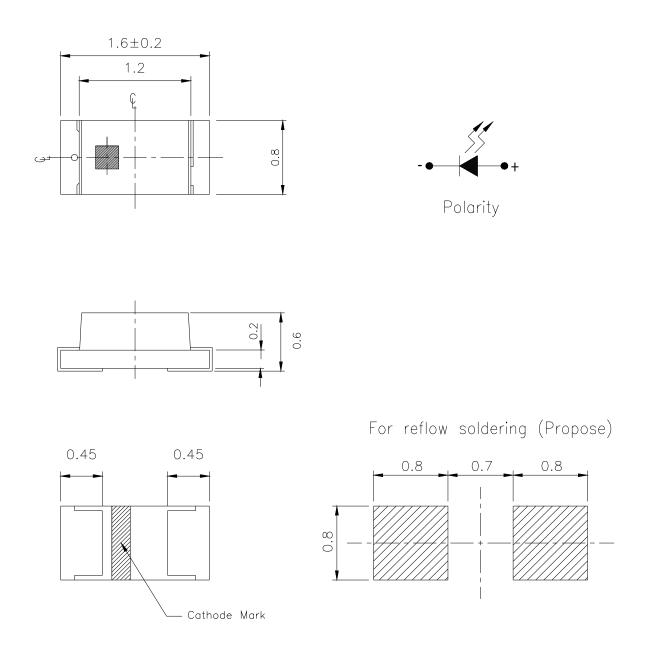
Prepared date:14-Mar-08



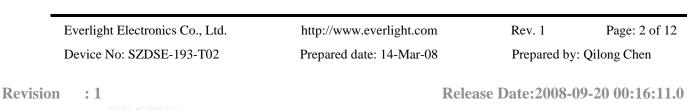




Package Outline Dimensions



Note: The tolerances unless mentioned is ± 0.1 mm, Unit = mm



LifecyclePhase:正式發行

EVERLIGHT EVERLIGHT ELECTRONICS CO., LTD.

<u>19-213A/T1D-CP2Q2HY/3T</u>

Absolute Maximum Ratings (Ta=25)

Parameter	Symbol	Rating	Unit
Reverse Voltage	V _R	5	V
Forward Current	$I_{\rm F}$	25	mA
Peak Forward Current (Duty 1/10 @1KHz)	$I_{\rm FP}$	100	mA
Power Dissipation	P _d	95	mW
Electrostatic Discharge(HBM)	ESD	150	V
Operating Temperature	Topr	-40 ~ +85	
Storage Temperature	Tstg	-40 ~ +90	
Soldering Temperature	Tsol	Reflow Soldering : Hand Soldering : 350	

Electro-Optical Characteristics (Ta=25)

Parameter	Symbol	Min.	Typ.	Max.	Unit	Condition
Luminous Intensity	Iv	57.0		112	mcd	
Viewing Angle	2 1/2		130		deg	I _F =5mA
Forward Voltage	V _F	2.70		3.15	V	
Reverse Current	I _R			50	μA	V _R =5V

Notes:

1.Tolerance of Luminous Intensity ±11%

2.Tolerance of Forward Voltage ±0.1V

Everlight Electronics Co., Ltd. Device No: SZDSE-193-T02 http://www.everlight.com Prepared date: 14-Mar-08 Rev. 1 Page: 3 of 12 Prepared by: Qilong Chen

Revision : 1 LifecyclePhase:正式發行 Release Date:2008-09-20 00:16:11.0

Bin Range Of Luminous Intensity

0	· · · · · · · · · · · · · · · · · · ·			
Bin Code	Min.	Max.	Unit	Condition
P2	57.0	72.0		
Q1	72.0	90.0	mcd	I _F =5mA
Q2	90.0	112		

Bin Range Of Luminous Voltages

Group	Bin	Min	Max	Unit	Condition
Н	15	2.70	2.85	V	I _F =5mA
	16	2.85	3.00		
	17	3.00	3.15		

Notes:

1.Tolerance of Luminous Intensity ±11%

2.Tolerance of Forward Voltage ±0.1V

Everlight Electronics Co., Ltd. Device No: SZDSE-193-T02 http://www.everlight.com Prepared date: 14-Mar-08 Rev. 1 Page: 4 of 12 Prepared by: Qilong Chen

Revision : 1 LifecyclePhase:正式發行 Release Date:2008-09-20 00:16:11.0 Expired Period: Forever

Chromaticity Coordinates Specifications for Bin Grading

Groups	Bin Code	CIE_x	CIE_y	Condition
	1	0.274	0.226	
		0.274	0.258	
	1	0.294	0.286	
	-	0.294	0.254	
		0.274	0.258	
	2	0.274	0.291	
		0.294	0.319	
С		0.294	0.286	T 5A
C	3	0.294	0.254	I _F =5mA
		0.294	0.286	
		0.314	0.315	
		0.314	0.282	
	4	0.294	0.286	
		0.294	0.319	
	4	0.314	0.347	
		0.314	0.315	
			11	

Notes:

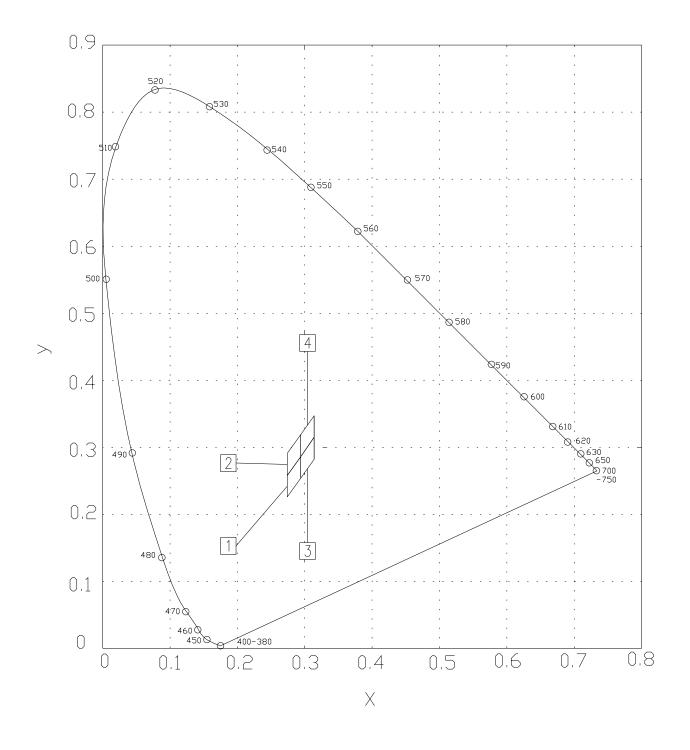
1.The C.I.E. 1931 chromaticity diagram (Tolerance ±0.01).

2. The products are sensitive to static electricity and care must be fully taken when handling products.

Everlight Electronics Co., Ltd. Device No: SZDSE-193-T02 http://www.everlight.com Prepared date: 14-Mar-08 Rev. 1 Page: 5 of 12 Prepared by: Qilong Chen

Revision : 1 LifecyclePhase:正式發行 Release Date:2008-09-20 00:16:11.0

CIE Chromaticity Diagram



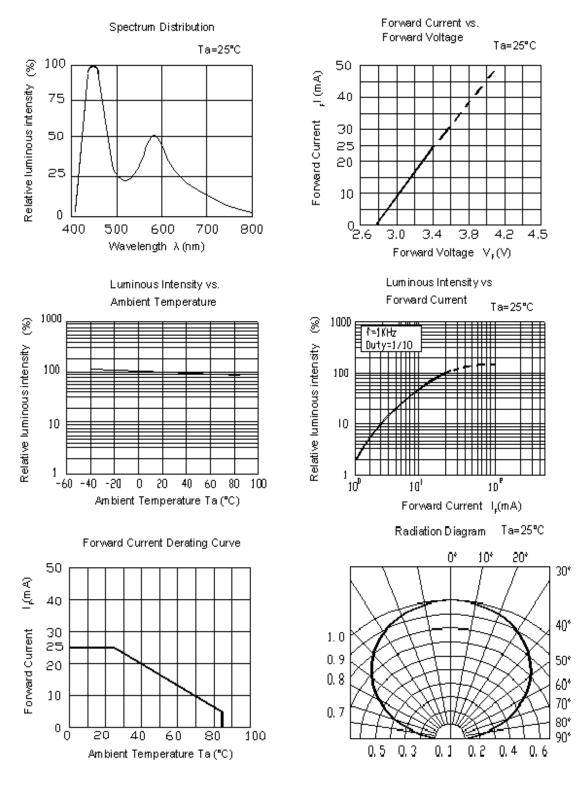
Everlight Electronics Co., Ltd.http://www.everlight.comRev. 1Page: 6 of 12Device No: SZDSE-193-T02Prepared date: 14-Mar-08Prepared by: Qilong Chen

Revision : 1 LifecyclePhase:正式發行 Release Date:2008-09-20 00:16:11.0 Expired Period: Forever EVERLIGHT ELECTRONICS CO., LTD.

<u>19-213A/T1D-CP2Q2HY/3T</u>

Typical Electro-Optical Characteristics Curves

EVERLIGHT



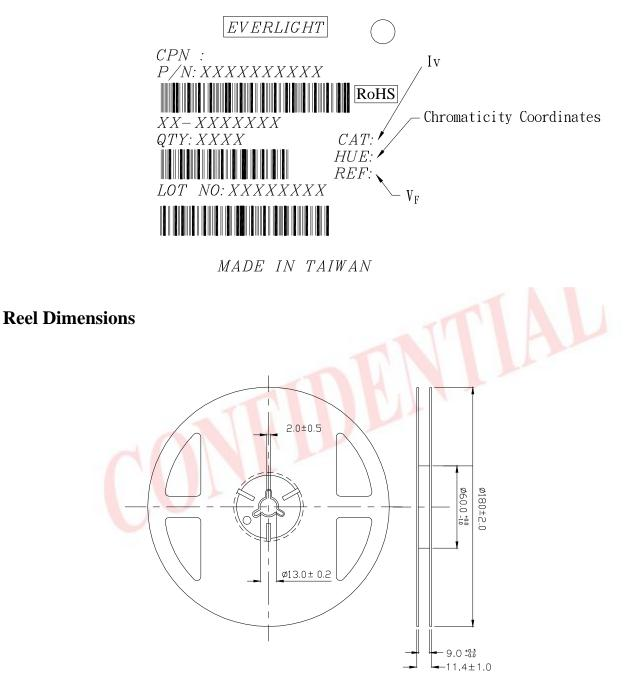
Everlight Electronics Co., Ltd. Device No: SZDSE-193-T02 http://www.everlight.com Prepared date: 14-Mar-08 Rev. 1 Page: 7 of 12 Prepared by: Qilong Chen

Revision : 1 LifecyclePhase:正式發行 Release Date:2008-09-20 00:16:11.0



Label explanation

CAT: Luminous Intensity Rank HUE: Chromaticity Coordinates REF: Forward Voltage Rank

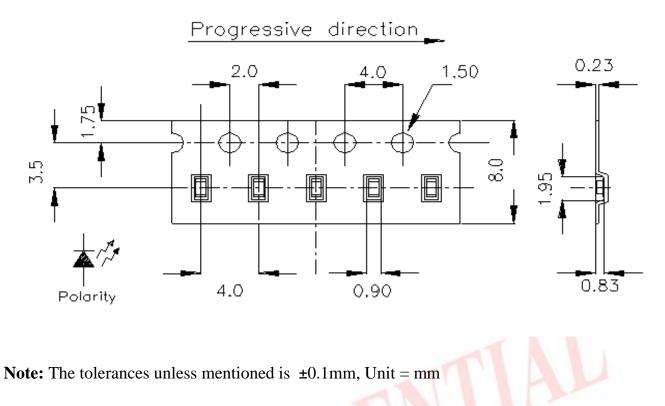


Note: The tolerances unless mentioned is ± 0.1 mm, Unit = mm

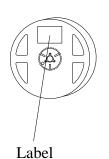
Everlight Electronics Co., Ltd. Device No: SZDSE-193-T02 http://www.everlight.com Prepared date: 14-Mar-08 Rev. 1 Page: 8 of 12 Prepared by: Qilong Chen

Revision : 1 LifecyclePhase:正式發行 Release Date:2008-09-20 00:16:11.0

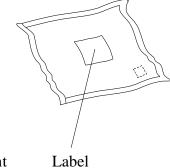
Carrier Tape Dimensions: Loaded quantity 3000 PCS per reel



Moisture Resistant Packaging



Aluminum moisture-proof bag



Desiccant

Everlight Electronics Co., Ltd. Device No: SZDSE-193-T02 http://www.everlight.com Prepared date: 14-Mar-08 Rev. 1 Page: 9 of 12 Prepared by: Qilong Chen

Revision : 1 LifecyclePhase:正式發行 Release Date:2008-09-20 00:16:11.0

Reliability Test Items And Conditions

The reliability of products shall be satisfied with items listed below. Confidence level : 90%

LTPD: 10%

No.	Items	Test Condition	Test Hours/Cycles	Sample Size	Ac/Re
1	Reflow Soldering	Temp. : 260 ±5 Min. 5sec.	6 Min.	22 PCS.	0/1
2	Temperature Cycle	H : +100 15min 5 min L : -40 15min	300 Cycles	22 PCS.	0/1
3	Thermal Shock	H : +100 5min 10 sec L : -10 5min	300 Cycles	22 PCS.	0/1
4	High Temperature Storage	Temp. : 100	1000 Hrs.	22 PCS.	0/1
5	Low Temperature Storage	Temp. : -40	1000 Hrs.	22 PCS.	0/1
6	DC Operating Life	IF = 20 mA	1000 Hrs.	22 PCS.	0/1
7	High Temperature / High Humidity	85 / 85%RH	1000 Hrs.	22 PCS.	0/1

Everlight Electronics Co., Ltd. Device No: SZDSE-193-T02 http://www.everlight.com Prepared date: 14-Mar-08 Rev. 1 Page: 10 of 12 Prepared by: Qilong Chen

Revision : 1 LifecyclePhase:正式發行 Release Date:2008-09-20 00:16:11.0

19-213A/T1D-CP2Q2HY/3T

Precautions For Use

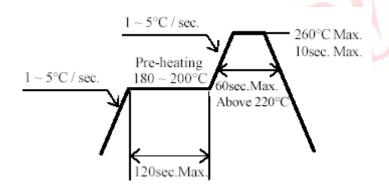
1. Over-current-proof

Customer must apply resistors for protection, otherwise slight voltage shift will cause big current change (Burn out will happen).

- 2. Storage
 - 2.1 Do not open moisture proof bag before the products are ready to use.
- 2.2 Before opening the package, the LEDs should be kept at 30 or less and 90% RH or less.
- 2.3 After opening the package: The LED's floor life is 1 year under 30 or less and 60% RH or less.If unused LEDs remain, it should be stored in moisture proof packages.
- 2.4 If the moisture absorbent material (silica gel) has faded away or the LEDs have exceeded the storage time, baking treatment should be performed using the following conditions.

Baking treatment : 60±5 for 24 hours.

- 3. Soldering Condition
- 3.1 Pb-free solder temperature profile



- 3.2 Reflow soldering should not be done more than two times.
- 3.3 When soldering, do not put stress on the LEDs during heating.
- 3.4 After soldering, do not warp the circuit board.

Everlight Electronics Co., Ltd. Device No: SZDSE-193-T02 http://www.everlight.com Prepared date: 14-Mar-08

Rev. 1 Page: 11 of 12 Prepared by: Qilong Chen

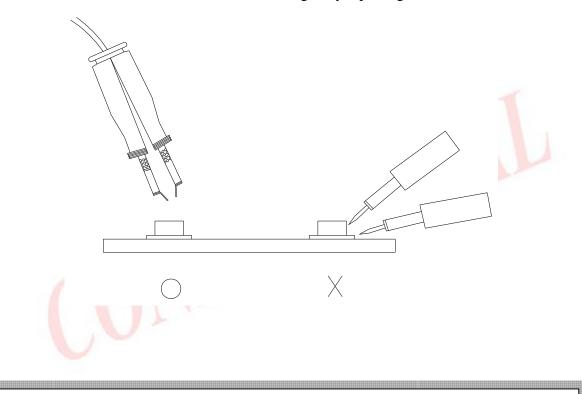
Revision : 1 LifecyclePhase:正式發行 Release Date:2008-09-20 00:16:11.0

4.Soldering Iron

Each terminal is to go to the tip of soldering iron temperature less than 350 for 3 seconds within once in less than the soldering iron capacity 25W. Leave two seconds and more intervals, and do soldering of each terminal. Be careful because the damage of the product is often started at the time of the hand solder.

5.Repairing

Repair should not be done after the LEDs have been soldered. When repairing is unavoidable, a double-head soldering iron should be used (as below figure). It should be confirmed beforehand whether the characteristics of the LEDs will or will not be damaged by repairing.



EVERLIGHT ELECTRONICS CO., LTD. Office: No 25, Lane 76, Sec 3, Chung Yang Rd, Tucheng, Taipei 236, Taiwan, R.O.C *Tel:* 886-2-2267-2000, 2267-9936 *Fax:* 886-2267-6244, 2267-6189, 2267-6306 *http://www.everlight.com*

Everlight Electronics Co., Ltd. Device No: SZDSE-193-T02 http://www.everlight.com Prepared date: 14-Mar-08

Rev. 1 Page: 12 of 12 Prepared by: Qilong Chen

Revision : 1 LifecyclePhase:正式發行 Release Date:2008-09-20 00:16:11.0