

Model 1426 Medium Power Coaxial Terminations

dc to 8.5 GHz 50 Watts

Type N or 2.92mm Connectors





Features

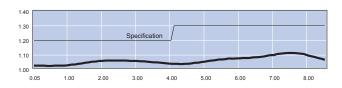
- // Rugged Construction.
- Rugged Construction Quality connector with special high temperature support bead.
- // Low Intermodulation Option
- // 5 Kilowatts Peak Power

Specifications

NOMINAL IMPEDANCE: 50 Ω

FREQUENCY RANGE: dc to 8.5 GHz

MAXIMUM SWR:		
Frequency (GHz)	SWR	
dc - 4	1.20	
4 - 8.5	1.30	



Typical 1426-4 SWR Performance

POWER RATING: 50 watts average (mounted horizontally) to 25°C ambient temperature, derated linearly to 0 watts @ 125°C. 5 kilowatts **peak** (5 μ sec pulse width; 0.05% duty cycle).

INTERMODULATION (Model 1426-X-LIM Only): IM3 (Reflected) = -100 dBc with two input signals @ 869 MHz and 891 MHz with an average power of +41 dBm each.

TEMPERATURE RANGE: -55°C to +125°C

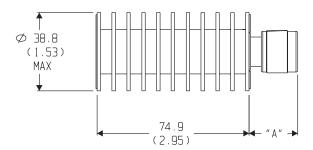
CALIBRATION: SWR Testing performed across the frequency band. Test data is available at additional cost.

CONNECTOR: Type N or 2.92mm connectors mate nondestructively with MIL-C-39012 connector.

Connector Options	Type/Description
1	2.92mm, Female
2	2.92mm, Male
3	Type N, Female
4	Type N, Male

CONSTRUCTION: Black, finned aluminum body, stainless steel connector; gold plated beryllium copper female contacts and stainless steel male contacts.

WEIGHT: Net 280 g (10 oz.) **PHYSICAL DIMENSIONS:**

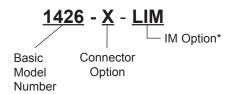


Model #	DIM A	Connector Type
1426-1	12.7 (0.50)	2.92mm female
1426-2	14.0 (0.55)	2.92mm male
1426-3	15.0 (0.59)	N female
1426-4	22.9 (0.90)	N male
	I	

NOTE: All dimensions are given in mm (inches) and are maximum, unless otherwise specified.

MODEL NUMBER DESCRIPTION:

Example:



 ^{*} Add -LIM to entire model number for Low Intermodulation option.
 Option not available through Express.