

Data Sheet B4168





B4168

## **Low-Loss Filter for Mobile Communication**

1960,0 MHz

**Data Sheet** 



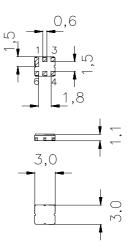
#### Ceramic package DCC6C

#### **Features**

- Low-loss RF filter for mobile telephone PCS systems, receive path
- Usable passband 60 MHz
- $\bullet$  No matching network required for operation at 50  $\Omega$
- Suitable for GPRS class 1 to 12
- Ceramic Package for Surface Mounted Technology (SMT)

#### **Terminals**

Ni, gold-plated



Dimensions in mm, approx. weight 0,037 g

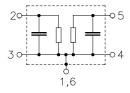
#### Pin configuration

2 Input

1, 3 Input - ground

5 Output

4, 6 Output - ground



Туре	Ordering code	Marking and Package	Packing
		according to	according to
B4168	B39202-B4168-U410	C61157-A7-A67	F61074-V8088-Z000

Electrostatic Sensitive Device (ESD)

#### **Maximum ratings**

Operable temperature range	T	- 30/+ 75	°C	
Storage temperature range	$T_{ m stg}$	<b>- 40/+ 85</b>	°C	
DC voltage	$V_{\rm DC}$	3	V	
Input power at				
GSM850, GSM900	$P_{IN}$	15	dBm	peak power of GSM signal,
GSM1800, GSM1900	$P_{IN}$	12	dBm	duty cycle 4:8
Tx bands				



B4168

# **Low-Loss Filter for Mobile Communication**

1960,0 MHz

**Data Sheet** 

**Characteristics** 

 $T = +25 + 2^{\circ} \text{C}$   $Z_{\text{S}} = 50 \Omega$   $Z_{\text{L}} = 50 \Omega$ Operating temperature range: Terminating source impedance: Terminating load impedance:

		min.	typ.	max.	
Center frequency	$f_{\rm C}$	_	1960,0	_	MHz
Maximum insertion attenuation 1930,01990,0 MHz	$\alpha_{\text{max}}$	_	2,7	3,5	dB
<b>Amplitude ripple</b> (p-p) 1930,01990,0 MHz	Δα	_	1,4	2,2	dB
Input VSWR 1930,01990,0 MHz		_	1,9	2,1	
Output VSWR 1930,01990,0 MHz		_	1,9	2,1	
Attenuation  10,01850,0 MHz 1850,01910,0 MHz 2010,02070,0 MHz 2070,02410,0 MHz	α	23,0 10,5 10,5 25,0	25,0 14,0 15,0 29,0	_ _ _ _	dB dB dB
2410,02910,0 MHz 2910,04500,0 MHz 4500,05000,0 MHz 5000,06000,0 MHz		33,0 25,0 20,0 8,0	37,0 29,0 26,0 10,0	_ _ _ _	dB dB dB dB



B4168

# **Low-Loss Filter for Mobile Communication**

1960,0 MHz

**Data Sheet** 

**Characteristics** 

Operating temperature range:

 $T = -10 \text{ to } +75^{\circ}\text{C}$   $Z_{\text{S}} = 50 \Omega$   $Z_{\text{L}} = 50 \Omega$ Terminating source impedance: Terminating load impedance:

				min.	typ.	max.	
Center frequency			f <sub>C</sub>	_	1960,0	_	MHz
Maximum insertion attenuation			$\alpha_{max}$				
1930,0	1990,0	MHz		_	2,7	4,3	dB
Amplitude ripple (p-p)			Δα				
1930,0	1990,0	MHz		_	1,4	3,0	dB
Input VSWR							
1930,0	1990,0	MHz		_	1,9	2,1	
Output VSWR							
1930,0	1990,0	MHz		_	1,9	2,1	
Attenuation			α				
	1850,0	MHz		23,0	25,0	_	dB
	1910,0	MHz		8,5	14,0	_	dB
· ·	2070,0	MHz		8,5	15,0	_	dB
2070,0	2410,0	MHz		25,0	29,0	_	dB
2410,0	2910,0	MHz		33,0	37,0	_	dB
2910,0	4500,0	MHz		25,0	29,0	_	dB
4500,0	5000,0	MHz		20,0	26,0	_	dB
5000,0	6000,0	MHz		8,0	10,0	_	dB



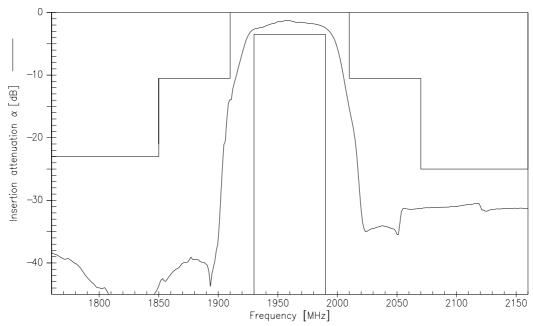
**Low-Loss Filter for Mobile Communication** 

1960,0 MHz

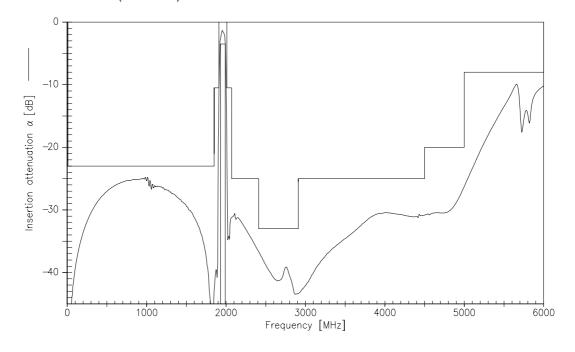
**Data Sheet** 



# Transfer function(Spec for 25°C):



# Transfer function(wideband):





B4168

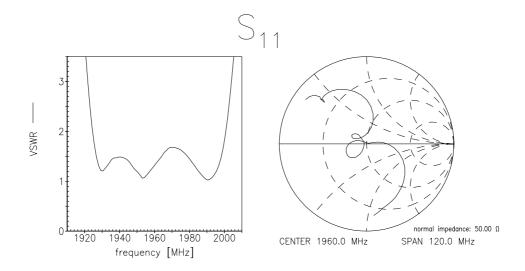
**Low-Loss Filter for Mobile Communication** 

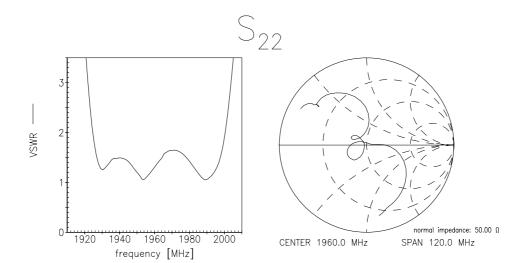
1960,0 MHz

**Data Sheet** 



#### **Reflection functions:**







**Low-Loss Filter for Mobile Communication** 

1960,0 MHz

**Data Sheet** 



## ublished by EPCOS AG Surface Acoustic Wave Components Division, SAW MC WT P.O. Box 80 17 09, 81617 Munich, GERMANY

© EPCOS AG 2002. Reproduction, publication and dissemination of this brochure and the information contained therein without EPCOS' prior express consent is prohibited.

Purchase orders are subject to the General Conditions for the Supply of Products and Services of the Electrical and Electronics Industry recommended by the ZVEI (German Electrical and Electronic Manufacturers' Association), unless otherwise agreed.

This brochure replaces the previous edition.

For questions on technology, prices and delivery please contact the Sales Offices of EPCOS AG or the international Representatives.

Due to technical requirements components may contain dangerous substances. For information on the type in question please also contact one of our Sales Offices.