
Rev.06.26.07 smt05e 1 of 4

# **SMT05E Series** 3.0-5.5 Vin single output

**Total Power:** Input Voltage: 3.0 - 5.5 Vdc # of Outputs:

8.25W Single



# The SMT05E series are non-isolated dc-dc converters packaged in a surface mount footprint giving designers a cost effective solution for conversion from a 3.3 Vdc to 5 Vdc source. The SMT05E has a wide input range (3.0 Vdc to 5.5 Vdc) and offers a wide 0.75 Vdc to 3.63 Vdc output voltage range with a 5 A load, which allows for maximum design flexibility and a pathway for future upgrades. The SMT05E is designed for applications that include distributed power, workstations, optical network and wireless applications. Implemented using state of the art surface-mount technology and automated manufacturing techniques, the SMT05E offers compact size and efficiencies of up to 94%.





# **Special Features**

- 5 A Current rating
- Input voltage range: 3.0 Vdc - 5.5 Vdc
- Output voltage range: 0.75 Vdc - 3.63 Vdc
- Ultra high efficiency: 94% @ 5 Vin and 3.3 Vout
- Extremely low internal power dissipation
- Minimal thermal design concerns
- Designed in reliability: MTBF of >9 million hours per Telcordia SR-332
- Ideal solution where board space is at a premium or tighter card pitch is required
- Industry standard surface-mount footprint
- Available RoHS compliant
- 2 year warranty

# Safety

UL/cUL CAN/CSA 22.2 No. E174104 UL 60950 File No. E174104

TÜV Product Service (EN60950) Certificate No. B 03 10 38572

CB report and certificate to DE3-51686M1

# **Specifications**

Rev.06.26.07 smt05e 2 of 4

All specifications are typical at nominal input, full load at 25°C unless otherwise stated.

OUTPUT SPECIFICATIONS	
Voltage adjustability	0.75-3.63 Vdc
Setpoint accuracy	±0.4%
Line regulation	±1.0%
Load regulation	±1.0%
Minimum load	0 A
Overshoot/undershoot	None
Ripple and noise 5 Hz to 20MHz	75 mV pk-pk 25 mV rms
Temperature co-efficient	±0.01%/°C
Transient response	60 mV max. deviation 50 μs recovery to within 1%
INPUT SPECIFICATIONS	

Input voltage range		3.0-5.5 Vdc
Input current	No load (max.)	150 mA
Input current (max.)		3.9 A max. @ lo max. and Vout = 3.3 V
Input reflected ripple		40 mA rms
Remote ON/OFF		(See Note 1)
Start-up time		20 ms

EMC CHARACTERISTICS		
Electrostatic discharge Conducted immunity Radiated immunity	EN61000-4-2, IE0 EN61000-4-6 EN61000-4-3	2801-2
GENERAL SPECIFICATION	NS	
Efficiency		See Table
Insulation voltage		Non-isolated
Switching frequency	Fixed	300 kHz typ.
Approvals and standards		EN60950 UL/cUL60950
Material flammability		UL94V-0
Dimensions	(LxWxH) 0.8	20.32 x 11.43 x 6.70 mm 00 x 0.450 x 0.264 inches
Weight		2.8 g (0.10 oz)
Coplanarity		100 μm
MTBF	Telcordia SR-332	9,009,000 hours
ENVIRONMENTAL SPECI	FICATIONS	
Thermal performance (See Note 2)	Operating ambie temperature	ent, -40 °C to +85 °C
	Non-operating	-40 °C to +125 °C
PROTECTION		
Short-circuit		Continuous
Thermal		Automatic recovery

# **Specifications**

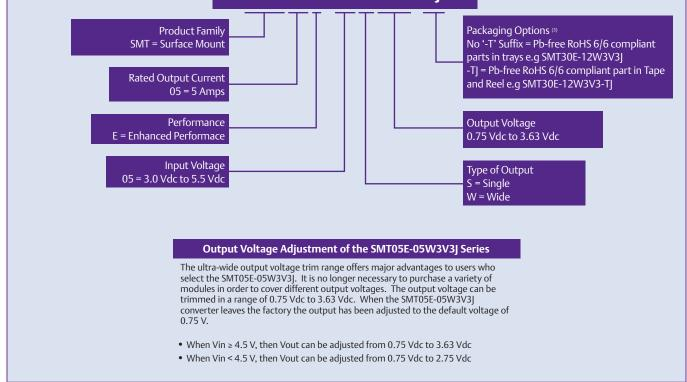
Rev.06.26.07 smt05e 3 of 4

All specifications are typical at nominal input, full load at 25°C unless otherwise stated.

OUTPUT POWER	INPUT	OUTPUT	OUTPUT CURRENT	OUTPUT CURRENT	EFFICIENCY	REGUL	ATION	MODEL
(MAX.)	VOLTAGE	VOLTAGE	(MIN.)	(MAX.)	(TYP.)	LINE	LOAD	NUMBER <sup>(3,4)</sup>
8.25 W	3.0-5.5 Vdc	1.5 Vdc	0 A	5 A	87.5%	±1.0%	±1.0%	SMT05E-05S1V5J
18.15 W	3.0-5.5 Vdc	0.75-3.63 Vdc	0 A	5 A	94%	±1.0%	±1.0%	SMT05E-05W3V3J

Part Number System with Options

## SMT05E-05W3V3-TJ



#### Notes

The SMT05E features a 'Negative Logic' Remote ON/OFF operation. If not using the 1 Remote ON/OFF pin, leave the pin open (the converter will be on). The Remote ON/OFF pin is referenced to ground.

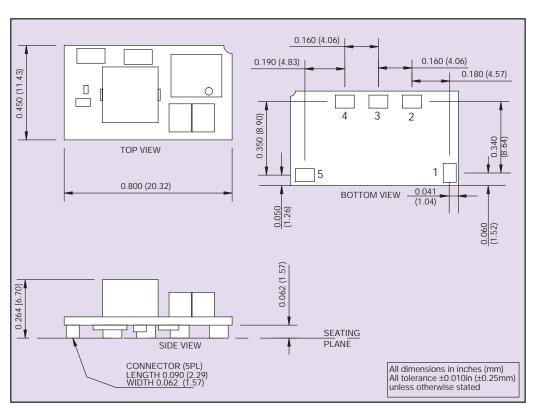
The following conditions apply for the SMT05E:

Configuration	Converter Operation
Remote pin open circuit	Unit is ON
Remote pin pulled low	Unit is ON
Remote pin pulled high [Von/off > 2.5 V]	Unit is OFF

An 'Positive Logic' Remote ON/OFF version is also possible with this converter. To order please use part number SMT05E-05W3V3-RJ or SMT05E-05W3V3-RTJ. Full derating curves available in both the Longform Datasheet and Application Note.

- 2 TSE RoHS 5/6 (non Pb-free) compliant versions may be available on special request, 3
- please contact your local sales representative for details. 4 NOTICE: Some models do not support all options. Please contact your local Artesyn

representative or use the on-line model number search tool at http://www.artesyn.com/powergroup/products.htm to find a suitable alternative.



PIN CONNECTIONS		
PIN NUMBER FUNCTION		
1	Remote ON/OFF	
2	Vout	
3	Trim	
4	Ground	
5	+Vin	

## Americas

5810 Van Allen Way Carlsbad, CA 92008 USA Telephone: +1 760 930 4600 Facsimile: +1 760 930 0698 Rev.06.26.07 smt05e 4 of 4

#### Europe (UK)

Waterfront Business Park Merry Hill, Dudley West Midlands, DY5 1LX United Kingdom Telephone: +44 (0) 1384 842 211 Facsimile: +44 (0) 1384 843 355

### Asia (HK)

16th - 17th Floors, Lu Plaza 2 Wing Yip Street, Kwun Tong Kowloon, Hong Kong Telephone: +852 2176 3333 Facsimile: +852 2176 3888

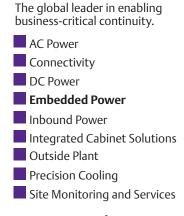
For global contact, visit:

www.powerconversion.com

**Emerson Network Power.** 

#### technicalsupport@powerconversion.com

While every precaution has been taken to ensure accuracy and completeness in this literature, Emerson Network Power assumes no responsibility, and disclaims all liability for damages resulting from use of this information or for any errors or omissions.



#### EmersonNetworkPower. com

Emerson Network Power and the Emerson Network Power logo are trademarks and service marks of Emerson Electric Co. ©2007 Emerson Electric Co.