Low-Power Off-line Digital PWM Controller



1.0 Features

- Primary-side feedback eliminates opto-isolators and simplifies design
- Multi-mode operation for highest overall efficiency
- ±4% typical output voltage regulation
- No external compensation components required
- Complies with CEC/EPA no load power consumption and average efficiency regulations
- Built-in output constant-current control with foldback
- Low start-up current (8 µA typical)
- Built-in soft start
- Built-in short circuit protection
- AC line under/overvoltage and output overvoltage protection
- Fixed 40 kHz switching frequency

2.0 Description

The iW1688 is a high performance power supply controller which uses digital control technology to build sensorless peak current mode PWM flyback power supplies. The device provides high efficiency along with a number of key built-in protection features while minimizing the external component count and bill of material cost. The iW1688 removes the need for secondary feedback circuitry while achieving excellent line and load regulation. It also eliminates the need for loop compensation components while maintaining stability over all operating conditions. Pulse-by-pulse waveform analysis allows for a loop response that is typically much faster than traditional solutions, resulting in significantly better dynamic load response. The built-in power limit function enables optimized transformer design in universal off-line applications and allows for a wide input voltage range.

The ultra-low start-up power and operating current at light load ensure that the iW1688 is ideal for applications targeting the newest Agency standards for average efficiency and standby power.

3.0 Applications

ataShe

- DataSheet4U. Low power AC/DC adapter/chargers for cell phones, PDAs, digital still cameras (up to 20W)
 - Standby supplies for televisions, DVDs, set-top boxes and other consumer electronics

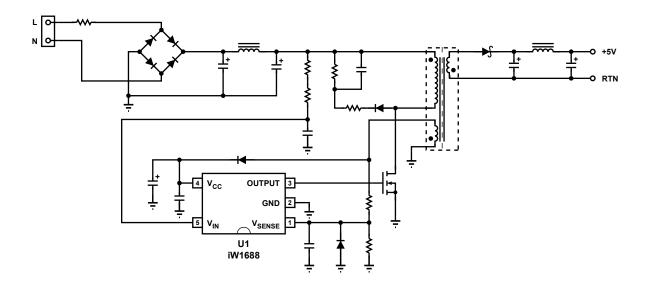


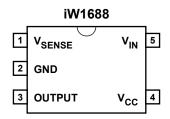
Figure 2.0.1 iW1688 Typical Application Circuit

www.DataSheet4U.com

Low-Power Off-line Digital PWM Controller



4.0 Pinout Description



Pin#	Name	Type	Pin Description
1	V _{SENSE}	Input	Voltage sense input from the auxiliary winding.
2	GND	Ground	Analog signal and power ground connection.
3	OUTPUT	Output	Gate drive output for the external power MOSFET switch.
4	V_{cc}	Input	Supply voltage.
5	V _{IN}	Input	Average AC line voltage sense, rectified and attenuated. This pin also serves as the supply for the IC during start-up.

et4U.com

DataShe

DataSheet/III.com

5.0 Absolute Maximum Ratings

Absolute maximum ratings are the parameteic values or ranges which can cause permanent damage if exceeded. For maximum safe operating conditions, refer to Electrical Characteristics in Section 6.0.

Parameter	Symbol	Value	Units
DC supply voltage range (pin 4, I _{CC} = 20mA max)	V _{cc}	-0.3 to 18	V
DC supply current at V _{CC} pin	I _{CC}	20	mA
Low voltage output (pin 3)		-0.3 to 18	V
V _{SENSE} input (pin 1)		-0.3 to 4.0	V
V _{IN} input (pin 5)		-0.3 to 18	V
Power dissipation at T _A ≤ 25°C	P _D	526	mW
Maximum junction temperature	T _{J MAX}	125	°C
Storage temperature	T _{STG}	-65 to 150	°C
Lead temperature during IR reflow for ≤ 15 seconds	T _{LEAD}	260	°C
Thermal Resistance Junction-to-Ambient	θ_{JA}	190	°C/W
ESD rating per JEDEC JESD22-A114 (HBM)		2,000	V
Latch-Up test per JEDEC 78		±100	mA

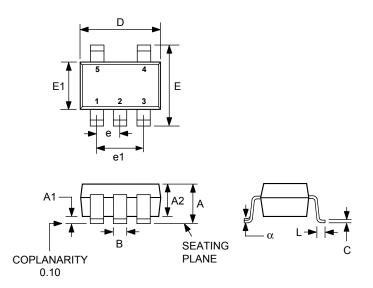
DataSheet4U.com www.DataSheet4U.com

Low-Power Off-line Digital PWM Controller



12.0 Physical Dimensions

5-Lead Small Outline Transistor Package



Symbol	Millimeters				
Syr	MIN	MAX			
Α	-	1.45			
A1	0.00	0.15			
A2	0.90	1.30			
В	0.30	0.50			
С	0.08	0.22			
D	2.90 BSC				
Е	2.80 BSC				
E1	1.65 BSC				
е	0.95 BSC				
e1	1.90 BSC				
L	0.30	0.60			
α	0°	8°			

JEDEC Registered Outline: Drawing # MO-178, Variation AA Controlling dimensions are in millimeters

DataShe

Figure 12.0.1. Physical dimensions, 5-lead SOT-23 package

13.0 Ordering Information

Part Number	Package	Operating Temp. Range	Description
iW1688-05ST-TR	SOT-23-5	-40°C ≤ T _A ≤ 85°C	iW1688 PWM Controller -Tape & Reel1

Note 1: Tape & Reel packing quantity is 3,000 units.

DataSheet4U.com www.DataSheet4U.com

et4U.com

Low-Power Off-line Digital PWM Controller



About iWatt

iWatt Inc. is a fabless semiconductor company that develops intelligent power management ICs for computer, communication, and consumer markets. The company's patented *pulseTrain*™ technology, the industry's first truly digital approach to power system regulation, is revolutionizing power supply design.

Trademark Information

© 2005 iWatt, Inc. All rights reserved. iWatt, the iW light bulb, and *pulseTrain* are trademarks of iWatt, Inc. All other trademarks and registered trademarks are the property of their respective companies.

Contact Information

Web: http://www.iwatt.com
E-mail: info@iwatt.com
Phone: 408-374-4200
Fax: 408-341-0455

iWatt Inc.

101 Albright Way

Los Gatos CA 95032-1827

Disclaimer

iWatt reserves the right to make changes to its products and to discontinue products without notice. The applications information, schematic diagrams, and other reference information included herein is provided as a design aid only and are therefore provided as-is. iWatt makes no warranties with respect to this information and disclaims any implied warranties of merchantability or non-infringement of third-party intellectual property rights.

Certain applications using semiconductor products may involve potential risks of death, personal injury, or severe property or environmental damage ("Critical Applications").

IWATT SEMICONDUCTOR PRODUCTS ARE NOT DESIGNED, INTENDED, AUTHORIZED, OR WARRANTED TO BE SUITABLE FOR USE IN LIFE-SUPPORT APPLICATIONS, DEVICES OR SYSTEMS, OR OTHER CRITICAL APPLICATIONS.

Inclusion of iWatt products in critical applications is understood to be fully at the risk of the customer. Questions concerning potential risk applications should be directed to iWatt, Inc.

iWatt semiconductors are typically used in power supplies in which high voltages are present during operation. High-voltage safety precautions should be observed in design and operation to minimize the chance of injury.

taSheet4U.com www.DataSheet4U.com