





Features:

- 1.8 2.2 GHz
- 180° Transformer
- 50 Ohm to 12.5+j5.5 Ohm
- **Broad Band**
- **Low Insertion Loss**
- High Power
- Even Order Suppression
- Input to Output DC Isolation
- Surface Mountable
- Tape & Reel
- Convenient Package

Balun 50Ω to 12.5 Ω Balanced

Description

The 3W512 is a low profile balanced to unbalanced transformer designed for pushpull amplifiers in an easy to use surface mount package for PCS, DCS, and UMTS. These compact Xinger® surface mount baluns are ideal for high volume manufacturing and are more reliable and repeatable than traditional baluns. The 3W512 has an unbalanced port impedance of 50Ω and balanced port impedances of 12.5Ω to ground with a 25Ω balance between outputs. This eases the matching of the push-pull amplifier's power transistors, which have low impedance levels. The output ports have equal amplitude (-3dB) with 180 degree phase differential. The Xinger® balun is a result of years of research and development culminating with a solution so unique, a patent is pending on the design approach. The 3W512 is available on tape and reel for pick and place high volume manufacturing.

ELECTRICAL SPECIFICATIONS***

Frequency	Unbalanced Port Impedance	Balanced Port Impedance*	Return Loss	Insertion Loss**
GHz	Ohms	Ohms	dB Min	dB max
1.8 – 2.2	50	12.5+j5.5	15	0.40
Amplitude Balance	Phase Balance	Power Handling	ΘJC	Operating Temp.
dB max	Degrees max	Watts	ºC / Watt	<u>o</u> C
0.40	180 <u>+</u> 5.0	150	11.3	-55 to +85

^{**}Specification based on performance of unit properly installed on microstrip printed circuit boards with 50 Ω nominal impedance. Specifications subject to change without notice.

Outline Drawing Top View (Near-side) Side View Bottom View (Far-side) .290±.004 [7.37±0.10] .075±.008 .100±.004 [2.54±0.10] -[1.91±0.20] .035±.008 [0.89±0.20] .750±.010 [19.05±0.25] Pin 2 Pin 3 Pin 3 .030±.004 TYP [0.76±0.10] .050±.008 ANAREN .550±.010 [1.27±0.20] Xinger .050±.008 [13.97±0.25] .030±.004 [1.27±0.20] **GND** [0.76±0.10] Pin 1 **GND** .232±.008 [5.91±0.20] Denotes Array Number .112±.004 [2.86±0.10] --Dimensions are in Inches [Millimeters] 3W512 Rev A Mechanical Outline





Available on Tape and Reel For Pick and Place Manufacturing.

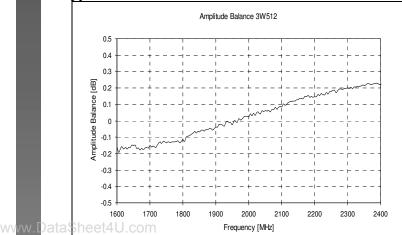
USA/Canada: (315) 432-8909 Toll Free: (800) 544-2414 Europe: +44 2392-232392

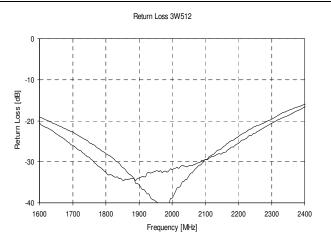
^{* 50}Ω reference to ground

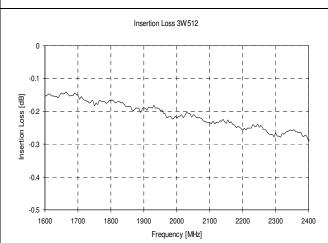


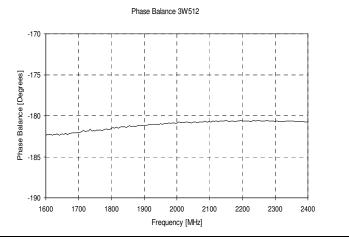
Typical Performance: 1600 MHz. to 2400 MHz.





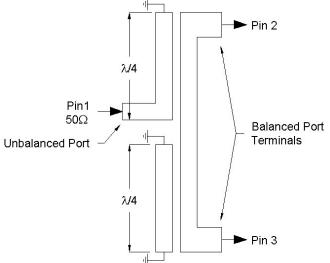


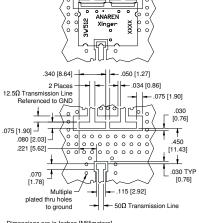




Pin Configuration:

uration: Mounting Configuration: To ensure proper el there must be solder conne





Dimensions are in Inches [Millimeters] 3W512 Rev A Mounting Footprint

USA/Canada: Toll Free: Europe: (315) 432-8909 (800) 544-2414 +44 2392-232392

Available on Tape and Reel For Pick and Place Manufacturing.

