

Low Cost SMT High Pass Filter 1700 - 3000 MHz

Rev. V2

Features

- Small Size and Low Profile
- Superior Repeatability
- Typical Insertion Loss 0.5 dB
- Typical Rejection 20 dB
- 2 Watt Power Handling
- SOIC-8 Package

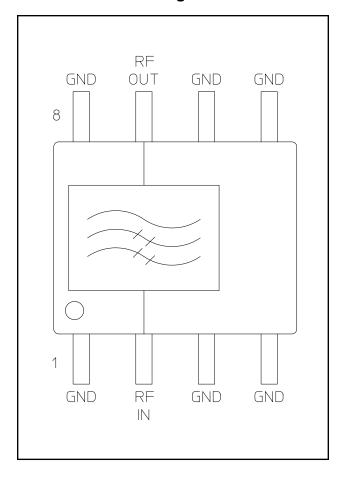
Description

M/A-COM's FL05-0002-G is an IC-based monolithic high pass filter in a low cost SOIC-8 plastic package. This filter is ideally suited for applications where small size, low cost and low loss are required.

Typical applications include base station switching networks and portable phones where size and PCB real estate are at a premium. Available in tape and reel.

The FL05-0002-G is fabricated using a passiveintegrated circuit process. The process features fullchip passivation for increased performance and reliability.

Functional Block Diagram



Ordering Information

Part Number	Package
FL05-0002-G	Bulk Packaging
FL05-0002-G-TR	1000 piece reel

Note: Reference Application Note M513 for reel size information.

Commitment to produce in volume is not guaranteed.

Pin Configuration

Pin No.	Function	Pin No.	Function
1	GND	5	GND
2	RF IN	6	GND
3	GND	7	RF OUT
4	GND	8	GND

[•] India Tel: +91.80.4155721 • China Tel: +86.21.2407.1588 Visit www.macomtech.com for additional data sheets and product information.



Low Cost SMT High Pass Filter 1700 - 3000 MHz

Rev. V2

Electrical Specifications: $T_A = 25$ °C, $Z_0 = 50\Omega$

Parameter	Units	Min	Тур	Max
Insertion Loss: 1700 – 3000 MHz	dB	_	0.5	1.0
VSWR: 1700 – 3000 MHz	_	_	1.5:1	1.8:1
Rejection: DC – 1000 MHz	dB	15	20	_

Absolute Maximum Ratings ^{1,2}

Parameter	Absolute Maximum
Input Power	2 W CW
Operating Temperature	-40°C to +85°C
Storage Temperature	-65°C to +150°C

- 1. Exceeding any one or combination of these limits may cause permanent damage to this device.
- 2. M/A-COM does not recommend sustained operation near these survivability limits.

Handling Procedures

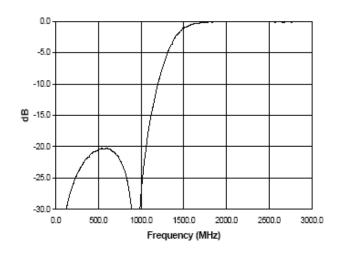
Please observe the following precautions to avoid damage:

Static Sensitivity

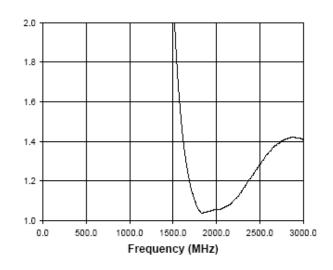
GMIC Circuits are sensitive to electrostatic discharge (ESD) and can be damaged by static electricity. Proper ESD control techniques should be used when handling these devices.

Typical Performance Curves @ 25°C

Insertion Loss vs. Frequency



VSWR vs. Frequency



Visit www.macomtech.com for additional data sheets and product information.

[•] North America Tel: 800.366.2266 • Europe Tel: +353.21.244.6400 • India Tel: +91.80.4155721 • China Tel: +86.21.2407.1588

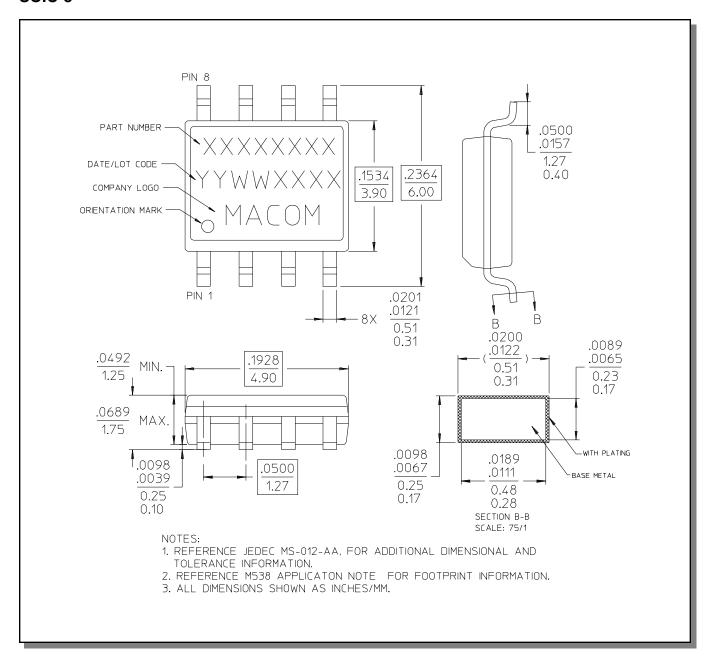
FL05-0002-G



Low Cost SMT High Pass Filter 1700 - 3000 MHz

Rev. V2

SOIC-8[†]



[†] Reference Application Note M538 for solder reflow recommendations.

3

is considering for development. Performance is based on target specifications, simulated results, and/or prototype measurements. Commitment to develop is not guaranteed. PRELIMINARY: Data Sheets contain information regarding a product M/A-COM Technology Solutions has under development. Performance is based on engineering tests. Specifications are typical. Mechanical outline has been fixed. Engineering samples and/or test data may be available. Commitment to produce in volume is not guaranteed.