

## PX6514 **4 x 10 Gb/s VCSEL Driver** Product Brief


April 2006

#### Features

- Single +3.3 V supply dissipating 140 mW per channel
- 4-channel VCSEL driver operates from DC to 10.7 Gb/s
- Serial digital interface for global and individual channel control
- Individual channel control for enable, modulation current, bias current, and VCSEL fault control
- Adjustable temperature compensation for VCSEL bias and modulation current
- VCSEL fault detection with autonomous fault handling and interrupt
- Adjustable VCSEL peaking control
- 250-micron channel pitch matches optical ribbon fiber and VCSEL arrays
- Differential CML compatible inputs with on-chip termination

#### Applications

- 4-lane 10GbE, 10GFC, 8GFC, 4GFC, and OC-192 VSR parallel optical modules
- Proprietary OC-768 parallel optics and CWDM
- Proprietary 4-lane intra-system
  parallel optics



#### Description

The growing use of the Internet has created increasingly higher demand for multi-Gb/s I/O performance. The demand for 100 Gb/s+ WAN bandwidth fuels the growth of short-reach 40 Gb/s infrastructures within high-end telco and datacom routers, switches, servers and other proprietary chassis-to-chassis links.

The Zarlink PX6514 4x10 Gb/s VCSEL Driver is a four-channel VCSEL driver designed for various 4x10 Gb/s parallel optics and CWDM PMD applications. It consists of a DC-coupled amplifier with selectable modulation and bias currents optimized for driving commercially available, common cathode VCSELs from a single +3.3 V supply.

Individual channel settings are used to control the modulation and bias current and their temperature coefficients, allowing the optical output power and extinction ratio to be optimized. Data controlling the Primarion PX6514 VCSEL driver settings is loaded by a simple four-wire CMOS compatible serial interface that features read/write and daisy chain capabilities. Figure 1: 10 Gb/s PRBS31 optical data pattern

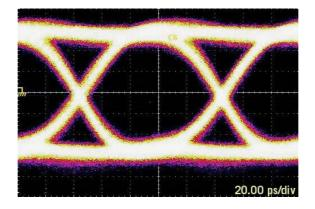
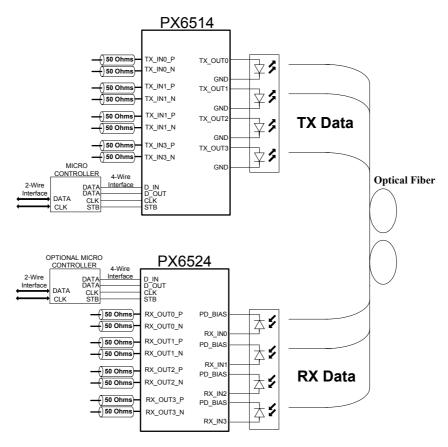


Figure 2: Application block diagram utilizing the PX6514 VCSEL driver and the PX6524 optical receiver.





# For more information about all Zarlink products visit our Web Site at

### www.zarlink.com

Information relating to products and services furnished herein by Zarlink Semiconductor Inc. or its subsidiaries (collectively "Zarlink") is believed to be reliable. However, Zarlink assumes no liability for errors that may appear in this publication, or for liability otherwise arising from the application or use of any such information, product or service or for any infringement of patents or other intellectual property rights owned by third parties which may result from such application or use. Neither the supply of such information or purchase of product or service conveys any license, either express or implied, under patents or other intellectual property rights owned by Zarlink or licensed from third parties by Zarlink, whatsoever. Purchasers of products are also hereby notified that the use of product in certain ways or in combination with Zarlink, or non-Zarlink furnished goods or services may infringe patents or other intellectual property rights owned by Zarlink or licensed from third parties by Zarlink.

This publication is issued to provide information only and (unless agreed by Zarlink in writing) may not be used, applied or reproduced for any purpose nor form part of any order or contract nor to be regarded as a representation relating to the products or services concerned. The products, their specifications, services and other information appearing in this publication are subject to change by Zarlink without notice. No warranty or guarantee express or implied is made regarding the capability, performance or suitability of any product or service. Information concerning possible methods of use is provided as a guide only and does not constitute any guarantee that such methods of use will be satisfactory in a specific piece of equipment. It is the user's responsibility to fully determine the performance and suitability of any equipment using such information and to ensure that any publication or data used is up to date and has not been superseded. Manufacturing does not necessarily include testing of all functions or parameters. These products are not suitable for use in any medical products whose failure to perform may result in significant injury or death to the user. All products and materials are sold and services provided subject to Zarlink's conditions of sale which are available on request.

Purchase of Zarlink's I<sup>2</sup>C components conveys a licence under the Philips I<sup>2</sup>C Patent rights to use these components in and I<sup>2</sup>C System, provided that the system conforms to the I<sup>2</sup>C Standard Specification as defined by Philips.

Zarlink, ZL and the Zarlink Semiconductor logo are trademarks of Zarlink Semiconductor Inc.

Copyright Zarlink Semiconductor Inc. All Rights Reserved.

#### TECHNICAL DOCUMENTATION - NOT FOR RESALE