

CH7026 TV/VGA Encoder

Features

- TV encoder targets for handheld device, surveillance camera and automobile market.
- Supports multiple output formats such as analog TV (NTSC and PAL), VGA and HDTV (480p,576p,720p, 1080i). Sync signals can be provided in separated or composite manner.
- capabilities such as single, double or triple CVBS outputs, YPbPr output, RGB output and simultaneous CVBS and Svideo output.
- 90/180/270 degree image rotation and vertical or horizontal flip.
- 16-Mbit SDRAM is used as a frame buffer for frame rate conversion.
- Flexible up and down scaling.
- Programmable 24-bit/18-bit/16-bit/15-bit/12-bit/8-bit digital input interface supports various RGB (RGB888, RGB666, RGB565 and etc), YCbCr (4:4:4 YCbCr, ITU656) and 2x or 3x multiplexed input. CPU interface is also supported.
- Supports flexible input resolution up to 800x800 and 1024x680.
- Pixel by pixel brightness, contrast, hue and saturation adjustment for each output is supported. (For RGB output, only brightness and contrast adjustment is supported).
- Pixel by pixel horizontal position adjustment and line by line vertical position adjustment.
- Supports CGMS-A for analog TV and HDTV
- TV/Monitor connection detection capability. DAC can be switched off based on detection result.
- Programmable power management.
- Flexible pixel clock frequency from graphics controller is supported. (2.3MHz –120MHz)
- Flexible input clock from crystal or oscillator is supported. (2.3MHz - 64MHz)
- Supports slave input clock mode only.
- Fully programmable through serial port.
- IO and SPC/SPD voltage supported is from 1.2V to 3.3V.
- Offered in BGA or QFP package.

General Description

The CH7026 is a semiconductor device targeting for handheld market, surveillance camera and automobile multimedia system. This device accepts digital video signals through its 24-bit input bus and generates NTSC, PAL, VGA or Three on-chip 10-bit high speed DACs providing flexible output HDTV (480p, 576p, 720p and 1080i) video signal by its 10-bit DACs. In addition, CH7026 has an embedded 16-Mbit SDRAM to support the CPU interface.

> CH7026 has incorporated an advanced technology that can perform real-time video rotations and frame rate conversions for incoming video stream. These complicated tasks are achieved by storing video data to the internal SDRAM and applying scaling process if required. CH7026 provides great flexibility for accepting different video data formats including RGB and YCbCr (e.g. RGB565, RGB 666, RGB 888, ITU 656).

> The CH7026 is available in BGA or OFP package.

Note: the above feature list is subject to change without notice. Please contact Chrontel for more information and current updates.

209-0000-088 Rev. 1.0. 3/5/2008 1

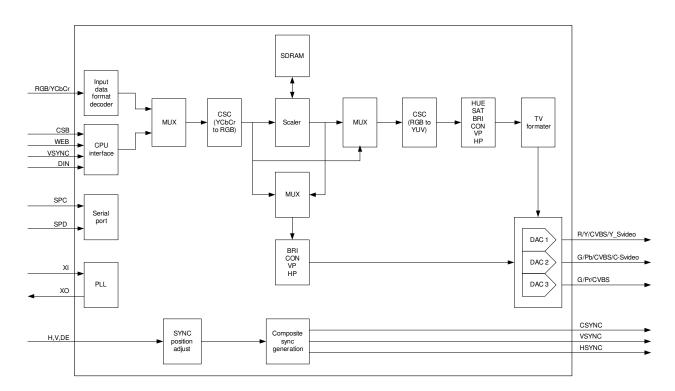


Figure 1: CH7026 block diagram

2 209-0000-088 Rev. 1.0, 3/5/2008

1.0 Pin-out

1.1 Package Diagram

1.1.1 The 80-pin BGA Package Diagram

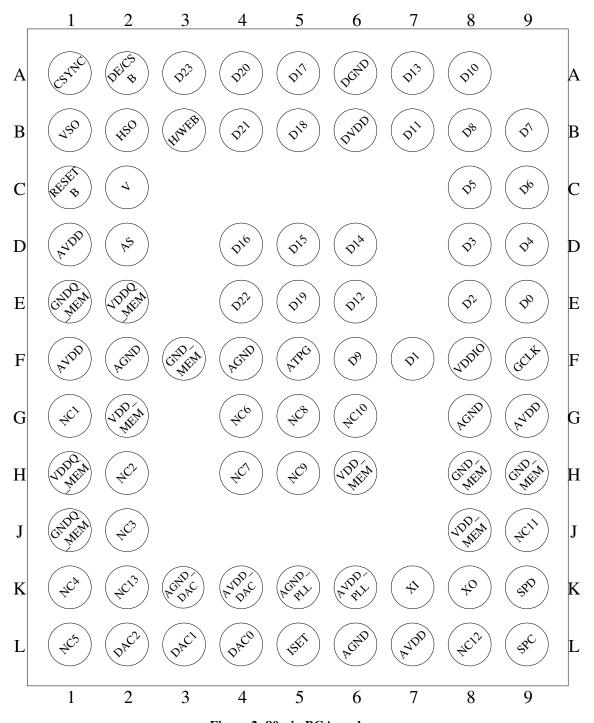


Figure 2: 80-pin BGA package

209-0000-088 Rev. 1.0, 3/5/2008 3

1.1.2 The 80-pin LQFP Package Diagram

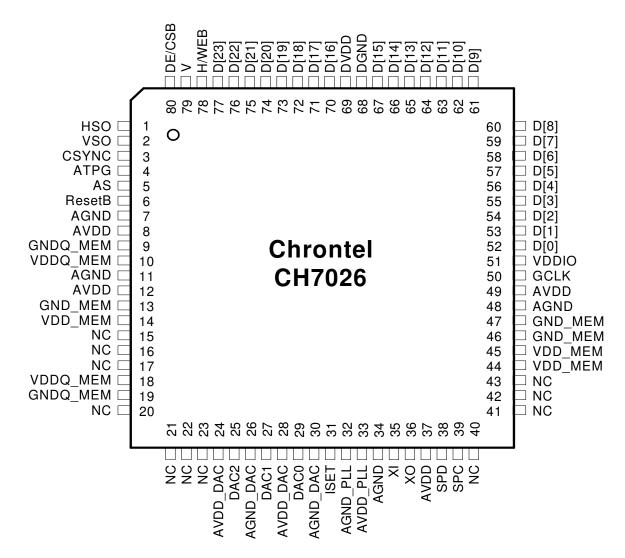


Figure 3: 80-pin LQFP package

209-0000-088 Rev. 1.0, 3/5/2008

2.0 Package Dimensions

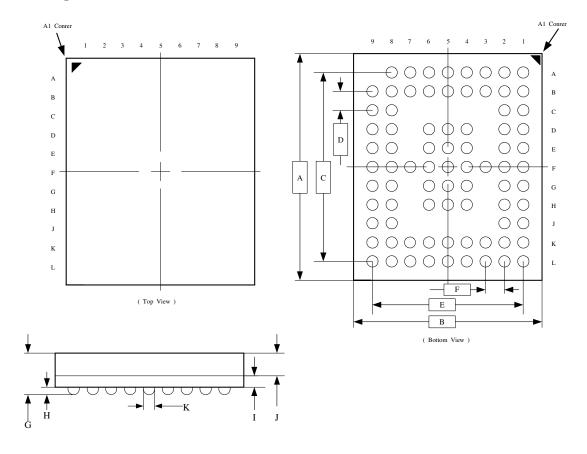


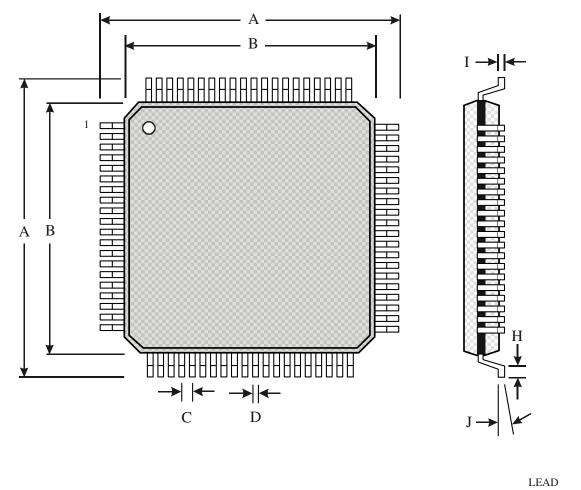
Figure 4: 80 Pin BGA Package

Table of Dimensions

No. of Leads		SYMBOL										
80 (5 X 6 mm)		A	В	C	D	E	F	G	Н	I	J	K
Milli-	Min	6.00	5.00	5.00	0.50	4.00	0.50		0.22	0.30	0.60	0.30
meters	Max	0.00	5.00	5.00	0.50	4.00	0.50	1.20	0.30	0.30	0.00	0.30

Notes:

1. All dimensions conform to JEDEC standard MO-216.



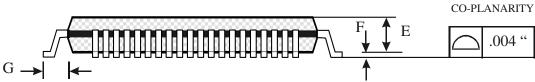


Figure 5: 80 Pin LQFP Package

Table of Dimensions

No. of Leads		SYMBOL									
80 (10 X 10 mm)		A	В	C	D	E	F	G	Н	I	J
Milli-	MIN	11.90	9.90	0.40	0.13	1.35	0.05	1.00	0.45	0.09	0°
meters	MAX	12.10	10.10	0.40	0.23	1.45	0.15	1.00	0.75	0.20	7 °

Notes:

- 1. Conforms to JEDEC standard JESD-30 MS-026D.
- 2. Dimension B: Top Package body size may be smaller than bottom package size by as much as 0.15 mm.
- 3. Dimension B does not include allowable mold protrusions up to 0.25 mm per side.

6 209-0000-088 Rev. 1.0, 3/5/2008

Disclaimer

This document provides technical information for the user. Chrontel reserves the right to make changes at any time without notice to improve and supply the best possible product and is not responsible and does not assume any liability for misapplication or use outside the limits specified in this document. We provide no warranty for the use of our products and assume no liability for errors contained in this document. The customer should make sure that they have the most recent data sheet version. Customers should take appropriate action to ensure their use of the products does not infringe upon any patents. Chrontel, Inc. respects valid patent rights of third parties and does not infringe upon or assist others to infringe upon such rights.

Chrontel PRODUCTS ARE NOT AUTHORIZED FOR AND SHOULD NOT BE USED WITHIN LIFE SUPPORT SYSTEMS OR NUCLEAR FACILITY APPLICATIONS WITHOUT THE SPECIFIC WRITTEN CONSENT OF Chrontel. Life support systems are those intended to support or sustain life and whose failure to perform when used as directed can reasonably expect to result in personal injury or death.

ORDERING INFORMATION								
Part Number Package Type		Copy Protection	Operating Temperature Range					
CH7026B-GF	80TFBGA, Lead-free	None	Commercial : -20 to 70°C					
CH7026B-GFI	80TFBGA, Lead-free	None	Industrial : -40 to 85°C					
CH7026B-TF	80LQFP, Lead-free	None	Commercial : -20 to 70°C					
CH7026B-TFI	80LQFP, Lead-free	None	Industrial : -40 to 85°C					

Chrontel

2210 O'Toole Avenue, Suite 100, San Jose, CA 95131-1326 Tel: (408) 383-9328 Fax: (408) 383-9338

www.chrontel.com E-mail: sales@chrontel.com

©2008 Chrontel, Inc. All Rights Reserved. Printed in the U.S.A.

Rev. 1.0,

3/5/2008

209-0000-088 7