

Features

- Popular T-1 3/4 round package
- High luminous power.
- Typical chromaticity coordinates x=0.26, y=0.27 according to CIE1931.
- [•] Bulk, available taped on reel.
- · ESD-withstand voltage: up to 4KV
- The product itself will remain within RoHS compliant version.

<u>334-15/T2C1-2UWC</u>



Descriptions

- The series is designed for application required
- high luminous intensity.
- The phosphor filled in the reflector converts the
- blue emission of InGaN chip to ideal white.

Applications

- Message panels
- Optical Indicators
- Backlighting
- Marker Lights

Device Selection Guide

DA DEL NO	Cł			
PART NO.	Material	Emitted Color	Lens Color	
334-15/T2C1-2UWC	InGaN	White	Water Clear	

Everlight Electronics Co., Ltd.

http\\:www.everlight.com Rev

Established date:11-14-2008 Established Es

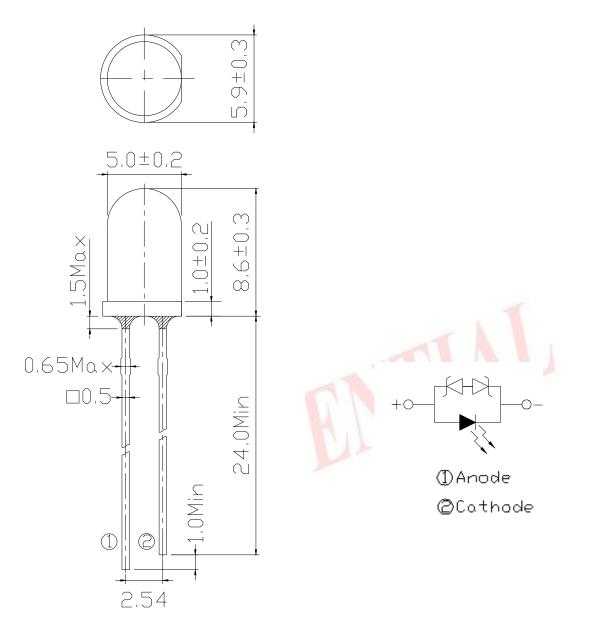
2 Page: 1 of 12 Established by: Ruby Lin

Device Number: DLE-0000319Revision: (2)

LifecyclePhase:Preliminary



Package Dimensions



Notes:

- 1.All dimensions are in millimeters, and tolerance is 0.25mm except being specified.
- 2.Lead spacing is measured where the lead emerges from the package.
- 3. Protruded resin under flange is 1.5mm Max. LED.

 Everlight Electronics Co., Ltd.
 http\\:www.everlight.com
 Rev
 2
 Page: 2 of 12

 Device Number: DLE-0000319
 Established date:11-14-2008
 Established by: Ruby Lin

 Revision
 : (2)
 Release Date:

 LifecyclePhase:Preliminary
 Expired Period: Forever

Absolute Maximum Ratings (Ta=25)

Parameter	Symbol	Rating	Unit
Continuous Forward Current	I_{F}	30	mA
Peak Forward Current(Duty /10 @ 1KHZ)	I_{FP}	100	mA
Reverse Voltage	V _R	5	V
Operating Temperature	T _{opr}	-40 ~ +85	
Storage Temperature	T _{stg}	-40 ~ +100	
Soldering Temperature (T=5 sec)	T _{sol}	260	
Power Dissipation	P _d	100	mW
Zener Reverse Current	Iz	100	mA
Electrostatic Discharge	ESD	4K	V

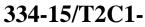
Everlight Electronics Co., Ltd. Device Number: DLE-0000319 http\\:www.everlight.com Rev 2 Page: 3 of 12 Established date:11-14-2008 Established by: Ruby Lin


Release Date:

Revision : (2)

LifecyclePhase:Preliminary

Production Designation





Electro-Optical Characteristics (Ta=25)

Parameter	Symbol	Condition	Min.	Тур.	Max.	Units
Forward Voltage	$V_{\rm F}$	I _F =20mA	2.8		3.6	V
Zener Reverse Voltage	Vz	Iz=5mA	5.2			V
Reverse Current	I _R	V _R =5V			50	uA
Luminous Intensity	Iv	I _F =20mA	9000		18000	mcd
Viewing Angle	2 1/2	I _F =20mA		15		deg
Chromaticity Coordinates	х	L 20 A		0.26		
	У	I _F =20mA		0.27		

 Everlight Electronics Co., Ltd.
 http\\:www.everlight.com
 Rev
 2
 Page: 4 of 12

 Device Number: DLE-0000319
 Established date:11-14-2008
 Established by: Ruby Lin

 Revision
 : (2)
 Release Date:

 LifecyclePhase:Preliminary
 Expired Period: Forever

Luminous Intensity Combination (mcd at 20mA)

Rank	Min	Max
U	9000.0	11250.0
V	11250.0	14250.0
W	14250.0	18000.0

*Measurement Uncertainty of Luminous Intensity: ±10%

Forward Voltage Combination (V at 20mA)

Rank	0	1	2	3
Forward Voltage	2.8~3.0	3.0~3.2	3.2~3.4	<mark>3.4</mark> ~3.6

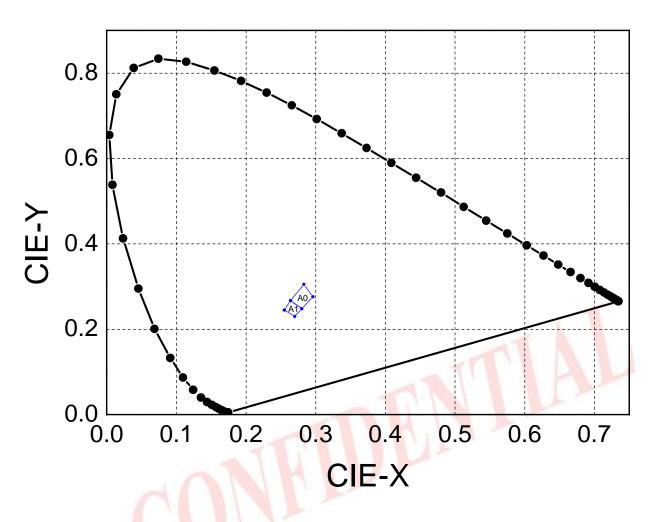
*Measurement Uncertainty of Forward Voltage : ±0.1V

Color Combination (at 20mA)

Group	Bins
2	A1+A0

CIE Chromaticity Diagram

<u>334-15/T2C1-2UWC</u>



Color Ranks (IF=20mA, Ta=25)

Color Ran	ks	CIE			
A 1	Х	0.255	0.264	0.28	0.27
A1	Y	0.245	0.267	0.248	0.23
10	Х	0.264	0.283	0.296	0.28
A0	Y	0.267	0.305	0.267	0.248

*Measurement uncertainty of the color coordinates : ±0.01

Everlight Electronics Co., Ltd. Device Number: DLE-0000319 http\\:www.everlight.com

Established date:11-14-2008 Established Established Belease Date:

2 Page: 6 of 12 Established by: Ruby Lin

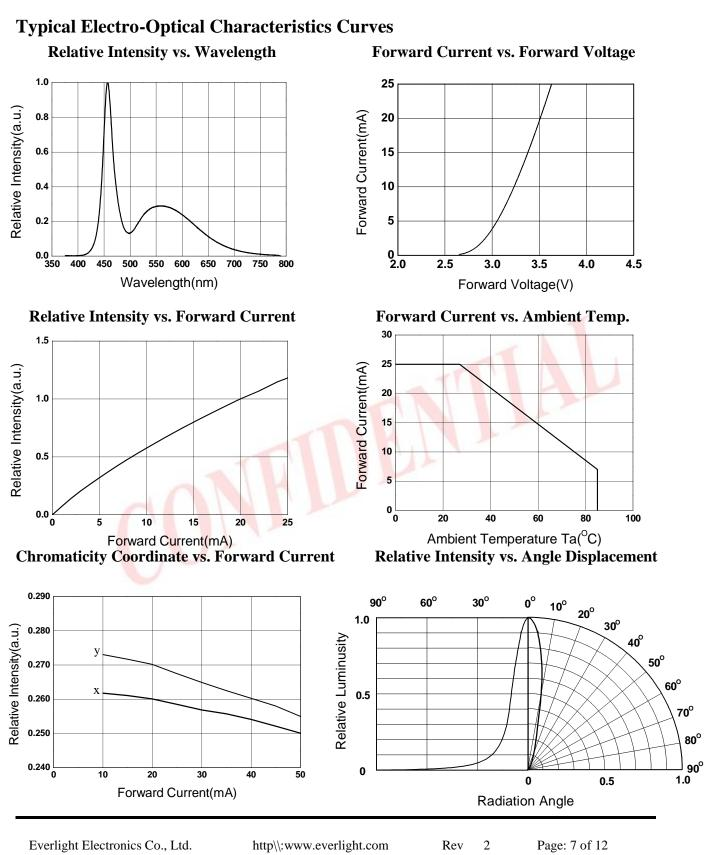
Device Number: DLE-0000319Revision: (2)

LifecyclePhase:Preliminary

Expired Period: Forever

Rev





Established date:11-14-2008

Device Number: DLE-0000319Revision: (2)

LifecyclePhase:Preliminary

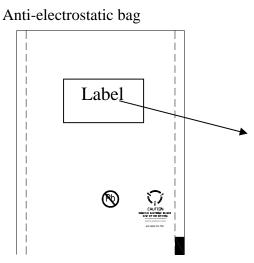
Release Date:

Expired Period: Forever

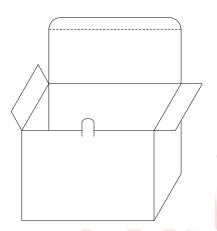
Established by: Ruby Lin

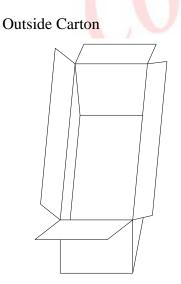


Packing Specification



Inner Carton







Label Form Specification CPN: Customer's Production Number P/N : Production Number QTY: Packing Quantity CAT: Ranks of Luminous Intensity and Forward Voltage HUE: Color Rank REF: Reference LOT No: Lot Number MADE IN TAIWAN: Production Place

Packing Quantity 1. 500 PCS/1 Bag, 5 Bags/1 Inner Carton 2. 10 Inner Cartons/1 Outside Carton

Everlight Electronics Co., Ltd. Device Number: DLE-0000319 Revision : (2)

LifecyclePhase:Preliminary

http://:www.everlight.com Rev 2 Page: 8 of 12 Established date:11-14-2008 Established by: Ruby Lin Release Date:

Notes

- 1. Lead Forming
 - During lead formation, the leads should be bent at a point at least 3mm from the base of the epoxy bulb.
 - Lead forming should be done before soldering.
 - Avoid stressing the LED package during leads forming. The stress to the base may damage the LED's characteristics or it may break the LEDs.
 - Cut the LED leadframes at room temperature. Cutting the leadframes at high temperatures may cause failure of the LEDs.
 - When mounting the LEDs onto a PCB, the PCB holes must be aligned exactly with the lead position of the LED. If the LEDs are mounted with stress at the leads, it causes deterioration of the epoxy resin and this will degrade the LEDs.
- 2. Storage
 - The LEDs should be stored at 30°C or less and 70%RH or less after being shipped from Everlight and the storage life limits are 3 months. If the LEDs are stored for 3 months or more, they can be stored for a year in a sealed container with a nitrogen atmosphere and moisture absorbent material.
 - Please avoid rapid transitions in ambient temperature, especially, in high humidity environments where condensation can occur.
- 3. Soldering
 - Careful attention should be paid during soldering. When soldering, leave more then 3mm from solder joint to epoxy bulb, and soldering beyond the base of the tie bar is recommended.

Hand Soldering		DIP Soldering		
Temp. at tip of iron	300 Max. (30W Max.)	Preheat temp.	100 Max. (60 sec Max.)	
Soldering time	3 sec Max.	Bath temp. & time	260 Max., 5 sec Max	
Distance	3mm Min.(From solder joint to epoxy bulb)	Distance	3mm Min. (From solder joint to epoxy bulb)	

Recommended soldering conditions:

Everlight Electronics Co., Ltd.

http://:www.everlight.com Rev

Established date:11-14-2008

2 Page: 9 of 12 Established by: Ruby Lin

Device Number: DLE-0000319Revision: (2)

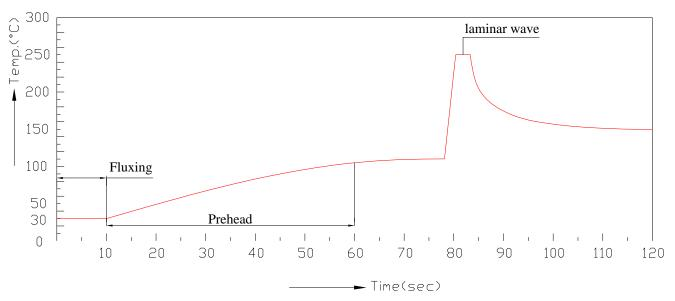
LifecyclePhase:Preliminary

Expired Period: Forever

Release Date:

EVERLIGHT Technical Data Sheet

<u>334-15/T2C1-2UWC</u>



- Avoiding applying any stress to the lead frame while the LEDs are at high temperature particularly when soldering.
- Dip and hand soldering should not be done more than one time
- After soldering the LEDs, the epoxy bulb should be protected from mechanical shock or vibration until the LEDs return to room temperature.
- A rapid-rate process is not recommended for cooling the LEDs down from the peak temperature.
- Although the recommended soldering conditions are specified in the above table, dip or handsoldering at the lowest possible temperature is desirable for the LEDs.
- Wave soldering parameter must be set and maintain according to recommended temperature and dwell time in the solder wave.
- 4. Cleaning
 - When necessary, cleaning should occur only with isopropyl alcohol at room temperature for a duration of no more than one minute. Dry at room temperature before use.
 - Do not clean the LEDs by the ultrasonic. When it is absolutely necessary, the influence of ultrasonic cleaning on the LEDs depends on factors such as ultrasonic power and the assembled condition. Ultrasonic cleaning shall be pre-qualified to ensure this will not cause damage to the LED

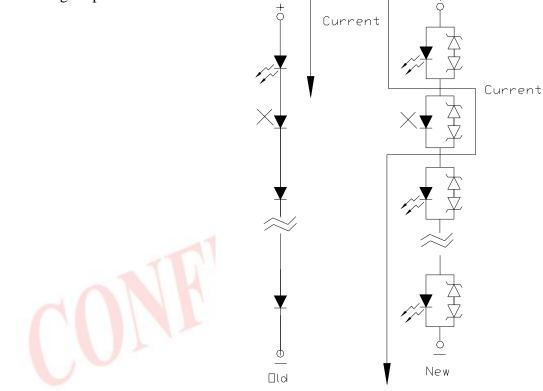
Everlight Electronics Co., Ltd. Device Number: DLE-0000319 Revision : (2)

Expired Period: Forever

LifecyclePhase:Preliminary

5. Circuit Protection

- Below the zener reference voltage Vz, all the current flows through LED and as the voltage rises to Vz, the zener diode "breakdown." If the voltage tries to rise above Vz current flows through the zener branch to keep the voltage at exactly Vz.
- When the LED is connected using serial circuit, if either piece of LED is no light up but current can't flow through causing others to light down. In new design, the LED is parallel with zener diode. if either piece of LED is no light up but current can flow through causing others to light up.



- 6. Heat Management
 - Heat management of LEDs must be taken into consideration during the design stage of LED application. The current should be de-rated appropriately by referring to the de-rating curve found in each product specification.
 - The temperature surrounding the LED in the application should be controlled. Please refer to the data sheet de-rating curve.

 Everlight Electronics Co., Ltd.
 http\::www.everlight.com
 Rev
 2
 Page: 11 of 12

 Device Number: DLE-0000319
 Established date:11-14-2008
 Established by: Ruby Lin

 Revision
 : (2)
 Release Date:

 LifecyclePhase:Preliminary
 Expired Period: Forever

7. ESD (Electrostatic Discharge)

- Electrostatic discharge (ESD) or surge current (EOS) can damage LEDs.
- An ESD wrist strap, ESD shoe strap or antistatic gloves must be worn whenever handling LEDs.
- All devices, equipment and machinery must be properly grounded.
- Use ion blower to neutralize the static charge which might have built up on surface of the LEDs plastic lens as a result of friction between LEDs during storage and handing.
- 8. Other
 - Above specification may be changed without notice. EVERLIGHT will reserve authority on material change for above specification.
 - When using this product, please observe the absolute maximum ratings and the instructions for using outlined in these specification sheets. EVERLIGHT assumes no responsibility for any damage resulting from use of the product which does not comply with the absolute maximum ratings and the instructions included in these specification sheets.
 - These specification sheets include materials protected under copyright of EVERLIGHT corporation. Please don't reproduce or cause anyone to reproduce them without EVERLIGHT's consent.

EVERLIGHT ELECTRONICS CO., LTD. Office: No 25, Lane 76, Sec 3, Chung Yang Rd, Tucheng, Taipei 236, Taiwan, R.O.C

Tel: 886-2-2267-2000, 2267-9936 *Fax:* 886-2267-6244, 2267-6189, 2267-6306 *http:\\www.everlight.com*

Everlight Electronics Co., Ltd.

http://:www.everlight.com Rev 2 Page: 12 of 12

Device Number: DLE-0000319Revision: (2)

Established date:11-14-2008 Establis

8 Established by: Ruby Lin **Release Date:**

LifecyclePhase:Preliminary