

Cree® SMD LED Model # LM1-PRG1-01-N2 Data Sheet

120-degree, 3.2 x 2.8-mm, SMT LED in red and green colors with water-transparent lens

Applications

- Indicators
- Illuminations
- LCD Back Lights
- Automobile Applications

Absolute Maximum Ratings ($T_A = 25^{\circ}C$)

		Absolute Ma>			
Items	Symbol	R G		Unit	
Forward Current Note 1	I _F	50	25	mA	
Peak Forward Current Note 2	I _{FP}	200	100	mA	
Reverse Voltage	V _R	5	5	V	
Power Dissipation	P _D	125	100	mW	
Operation Temperature	T _{opr}	-40 ~	°C		
Storage Temperature	T _{stg}	-40 ~	°C		
Junction Temperature	T,	1:	°C		
Junction/ambient	R _{THJA}	450	400	°C/W	
Junction/solder point	R _{THJS}	300	280	°C/W	

Notes:

- 1. Pulse width ≤ 0.1 msec, duty $\leq 1/10$.
- 2. R_{TH} test condition: mounted on PC Board FR 4 (pad size \geq 16mm²)

Typical Electrical & Optical Characteristics $(T_A = 25^{\circ}C)$

Characteristics	Condition	Symbol	Values		Unit
			R	G	Onic
Wavelength at peak emission	$I_F = 20 \text{ mA}$	PEAK	624	527	nm
Dominant Wavelength	$I_F = 20 \text{ mA}$	DOM	620~628	520~540	nm
Spectral bandwidth at 50% $I_{\rm \tiny REL}$ max	$I_F = 20 \text{ mA}$	Δ	23	38	nm
Viewing Angle at 50% $\rm I_v$	$I_F = 20 \text{ mA}$	2 1/2	120	120	deg
Forward Voltage	$I_{_{F}} = 20 \text{ mA}$	V _{F(avg)}	2.0	3.4	V
Forward voltage		V _{F(max)}	2.5	4.0	V
	$I_{F} = 20 \text{ mA}$	I _{V(min)}	112	280	mcd
Luminous Intensity		$I_{V(avg)}$	180	450	mcd
Reverse Current (max)	$V_{R} = 5 V$	I _R	10	10	А

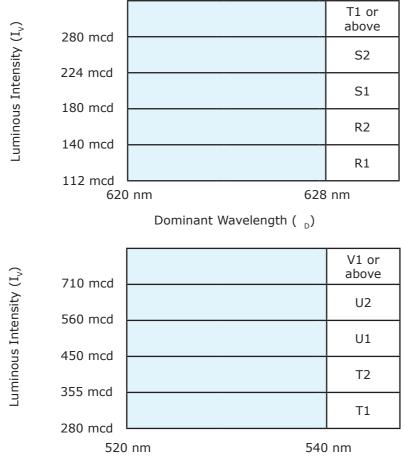


Standard Bins for LM1-PRG1-01-N2 ($I_F = 20 \text{ mA}$)

Lamps are sorted to luminous intensity (I_v) and dominant wavelength $(_p)$ bins shown.

Orders for LM1-PRG1-01-N2 may be filled with any or all bins contained as below.

All luminous intensity (I_v) and dominant wavelength ($_D$) values shown and specified are at $I_F = 20$ mA.



Dominant Wavelength (D)

Important Notes:

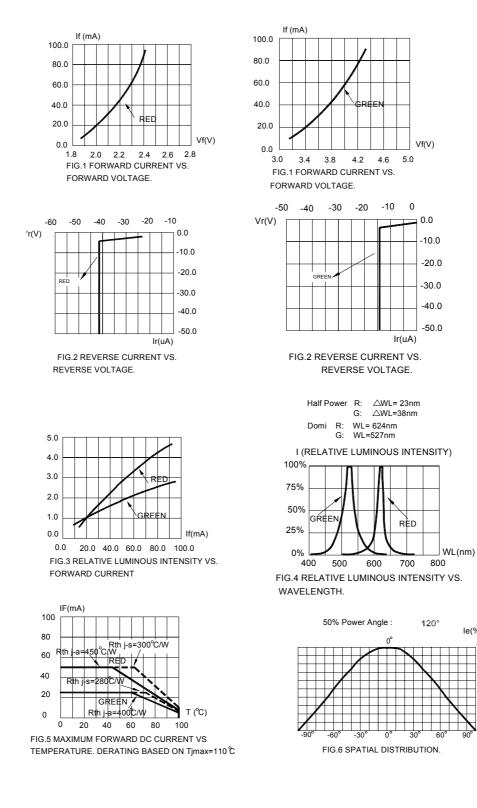
- 1. All ranks will be included per delivery; rank ratio will be based on the dice distribution.
- 2. Tolerance of measurement of luminous intensity is $\pm 10\%$.
- 3. Tolerance of measurement of the dominant wavelength is ± 1 nm.
- 4. Tolerance of measurement of V_{F} is ±0.05 V.
- 5. Packaging methods are available for selection; please refer to the "Cree LED Lamp Packaging Standard" document.
- 6. Please refer to the "Cree LED Lamp Reliability Test Standards" document for reliability test conditions.
- 7. Please refer to the "Cree LED Lamp Soldering & Handling" document for information about how to use this LED product safely.

Copyright © 2007 Cree, Inc. All rights reserved. The information in this document is subject to change without notice. Cree and the Cree logo are registered trademarks of Cree, Inc.

Cree, Inc. 4600 Silicon Drive Durham, NC 27703 USA Tel: +1.919.313.5708 Fax: +1.919.313.5778 www.cree.com/ledlamps



Graphs



Cree, Inc. Cree, Inc. 4600 Silicon Drive Durham, NC 27703 USA Tel: +1.919.313.5300 Fax: +1.919.313.5778 www.cree.com/ledlamps

le(%)

.100%

80%

60%

40%

20%

0%

90

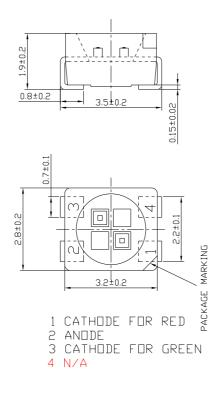
Copyright © 2007 Cree, Inc. All rights reserved. The information in this document is subject to change without notice. Cree and the Cree logo are registered trademarks of Cree, Inc.

3 CLD-CT172.000



Mechanical Dimensions

All dimensions are in mm.



Notes

RoHS Compliance

The levels of environmentally sensitive, persistent biologically toxic (PBT), persistent organic pollutants (POP), or otherwise restricted materials in this product are below the maximum concentration values (also referred to as the threshold limits) permitted for such substances, or are used in an exempted application, in accordance with EU Directive 2002/95/EC on the restriction of the use of certain hazardous substances in electrical and electronic equipment (RoHS), as amended through April 21, 2006.

Vision Advisory Claim

Users should be cautioned not to stare at the light of this LED product. The bright light can damage the eye.

Copyright © 2007 Cree, Inc. All rights reserved. The information in this document is subject to change without notice. Cree and the Cree logo are registered trademarks of Cree, Inc.

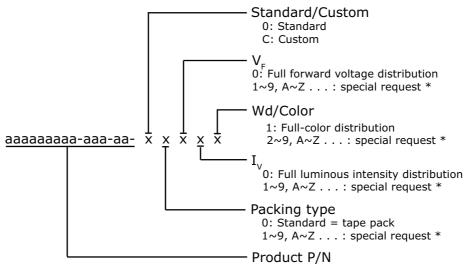
Cree, Inc. 4600 Silicon Drive Durham, NC 27703 USA Tel: +1.919.313.5778 www.cree.com/ledlamps



Kit Number System

Cree LED lamps are tested and sorted into performance bins. A bin is specified by ranges of color, forward voltage, and brightness. Sorted LEDs are packaged for shipping in various convenient options. Please refer to the "Cree LED Lamp Packaging Standard" document for more information about shipping and packaging options.

Cree LEDs are sold by order codes in combinations of bins called kits. Order codes are configured in the following manner:



* Contact your Cree sales representative for ordering information.

Standard Available Kits*

Kit Number	Description
LM1-PRG1-01-N2-00001	SMD 120 High Red and Pure Green, FULL RANK, Tape & Reel

* Please contact your Cree representative about the availability of non-standard kits.

Copyright © 2007 Cree, Inc. All rights reserved. The information in this document is subject to change without notice. Cree and the Cree logo are registered trademarks of Cree, Inc.

Cree, Inc. 4600 Silicon Drive Durham, NC 27703 USA Tel: +1.919.313.5778 Fax: +1.919.313.5778 www.cree.com/ledlamps