

UTC UNISONIC TECHNOLOGIES CO., LTD

8550S

PNP SILICON TRANSISTOR

LOW VOLTAGE HIGH **CURRENT SMALL SIGNAL PNP TRANSISTOR**

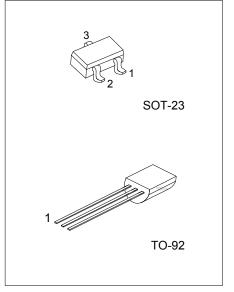
DESCRIPTION

The UTC 8550S is a low voltage high current small signal PNP transistor, designed for Class B push-pull audio amplifier and general purpose applications.

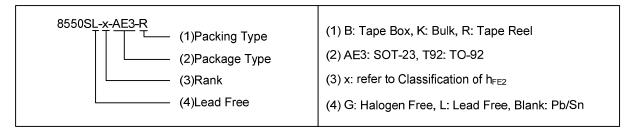
FEATURES

*Collector current up to 700mA *Collector-Emitter voltage up to 20 V *Complimentary to 8050S

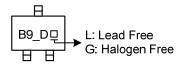
ORDERING INFORMATION



	Dookogo	Pin Assignment			Deaking			
Normal	Lead Free	Halogen-Free	Package	1	2	3	Packing	
8550S-x-AE3-R	8550SL-x-AE3-R	8550SG-x-AE3-R	SOT-23	Е	В	С	Tape Reel	
8550S-x-T92-B	8550SL-x-T92-B	8550SG-x-T92-B	TO-92	Е	С	В	Tape Box	
8550S-x-T92-K	8550SL-x-T92-K	8550SG-x-T92-K	TO-92	Е	С	В	Bulk	



MARKING (For SOT-23 Package)



■ ABSOLUTE MAXIMUM RATINGS (Ta=25°C, unless otherwise specified)

PARAMETER		SYMBOL	RATING	UNITS
Collector-Base Voltage		V _{CBO}	-30	V
Collector-Emitter Voltage		V _{CEO}	-20	V
Emitter-Base Voltage		V _{EBO}	-5	V
Collector Current		lc	-700	mA
	SOT-23		350	mW
Collector Dissipation(Ta=25°C)	TO-92	Pc	1	W
Junction Temperature		TJ	+150	°C
Storage Temperature		T _{STG}	-40 ~ +150	°C

Note: Absolute maximum ratings are those values beyond which the device could be permanently damaged. Absolute maximum ratings are stress ratings only and functional device operation is not implied.

■ ELECTRICAL CHARACTERISTICS (Ta= 25°C, unless otherwise specified)

	0	1				
PARAMETER	SYMBOL	TEST CONDITIONS	MIN	TYP	MAX	UNIT
Collector-Base Breakdown Voltage	BV _{CBO}	I _C =-100μA, I _E =0	-30			V
Collector-Emitter Breakdown Voltage	BV _{CEO}	I _C =-1mA, I _B =0	-20			V
Emitter-Base Breakdown Voltage	BV_{EBO}	I _E =-100μA, I _C =0	-5			V
Collector Cut-off Current	I _{CBO}	V _{CB} =-30V, I _E =0			-1	μA
Emitter Cut-off Current	I _{EBO}	V _{EB} =-5V, I _C =0			-100	nA
	h _{FE1}	V _{CE} =-1V, I _C =-1mA	100			
DC Current Gain	h _{FE2}	V _{CE} =-1V, I _C =-150 mA	120		400	
	h _{FE3}	V _{CE} =-1V, I _C =-500mA	40			
Collector-Emitter Saturation Voltage	V _{CE(SAT)}	I _C =-500mA, I _B =-50mA			-0.5	V
Base-Emitter Saturation Voltage	V _{BE(SAT)}	I _C =-500mA, I _B =-50mA			-1.2	V
Base-Emitter Saturation Voltage	V _{BE}	V _{CE} =-1V, I _C =-10mA			-1.0	V
Current Gain Bandwidth Product	f⊤	V _{CE} =-10V, I _C =-50mA	100			MHz
Output Capacitance	Cob	V _{CB} =-10V, I _E =0, f=1MHz		9.0		pF

■ CLASSIFICATION OF h_{FE2}

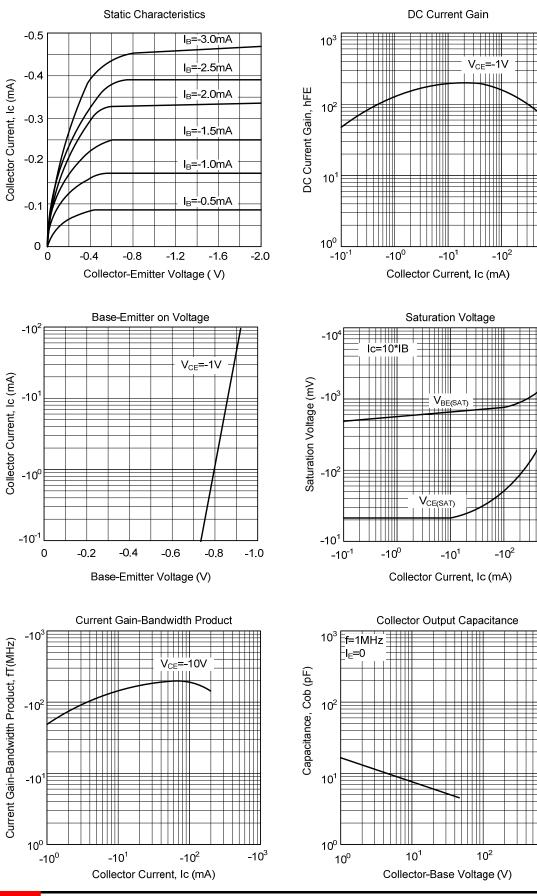
RANK	С	D	E
RANGE	120-200	160-300	280-400



 -10^{3}

-10³

TYPICAL CHARACTERISTICS



UNISONIC TECHNOLOGIES CO., LTD www.unisonic.com.tw 10^{3}

UTC assumes no responsibility for equipment failures that result from using products at values that exceed, even momentarily, rated values (such as maximum ratings, operating condition ranges, or other parameters) listed in products specifications of any and all UTC products described or contained herein. UTC products are not designed for use in life support appliances, devices or systems where malfunction of these products can be reasonably expected to result in personal injury. Reproduction in whole or in part is prohibited without the prior written consent of the copyright owner. The information presented in this document does not form part of any quotation or contract, is believed to be accurate and reliable and may be changed without notice.

