K1109 N-CHANNEL JFET

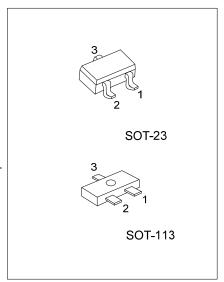
N-CHANNEL JFET FOR ELECTRET CONDENSER MICROPHONE

■ DESCRIPTION

The UTC **K1109** is N-channel JFET for electrets condenser microphone.

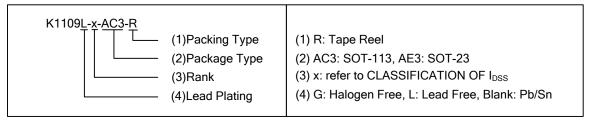
■ FEATURES

- * High GM Implies Low Transfer loss
- * Built-In Gate-Source Diode and Resistor Implies Fast Power on Settling Time

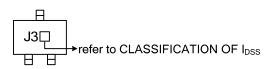


ORDERING INFORMATION

Ordering Number			Dookogo	Pin Assignment			Dooking	
Normal	Lead Free	Halogen Free	Package	1	2	3	Packing	
K1109-x-AC3-R	K1109L-x-AC3-R	K1109G-x-AC3-R	SOT-113	S	D	G	Tape Reel	
K1109-x-AE3-R	K1109L-x-AE3-R	K1109G-x-AE3-R	SOT-23	S	D	G	Tape Reel	



■ MARKING



www.unisonic.com.tw

K1109 N-CHANNEL JFET

■ ABSOLUTE MAXIMUM RATINGS (unless otherwise specified)

PARAMETER	SYMBOL	RATINGS	UNIT
Drain-Source Voltage	V_{DSX}	20	V
Gate-Drain Voltage	V_{GDO}	-20	V
Drain Current	I _D	10	mA
Gate Current	I_{G}	10	mA
Total Power Dissipation	P_{D}	80	mW
Junction Temperature	TJ	+125	°C
Storage Temperature	T _{STG}	-55 ~ +125	°C

Note: Absolute maximum ratings are those values beyond which the device could be permanently damaged. Absolute maximum ratings are stress ratings only and functional device operation is not implied.

■ **ELECTRICAL CHARACTERISTICS** (T_J=25°C, unless otherwise specified)

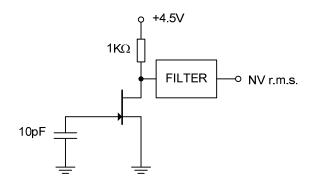
PARAMETER	SYMBOL	TEST CONDITIONS	MIN	TYP	MAX	UNIT
Drain Current	I _{DSS}	V _{DS} =5.0V, V _{GS} =0	40		600	μA
Gate Off Voltage	$V_{GS(OFF)}$	V_{DS} =5.0V, I_{D} =1.0 μ A	-0.1		-1.0	V
Forward Transfer Admittance	IYFSI	V _{DS} =5.0V, V _{GS} =0, f=1kHz	600	1600		μS
Input Capacitance	C _{ISS}	V _{DS} =5.0V, V _{GS} =0, f=1.0MHz		7.0	8.0	pF
Noise Voltage	NV			1.8	3.0	V

■ CLASSIFICATION OF I_{DSS}

RANK	J32	J33	J34	J35	J36	J37
RANGE	40-70	60-110	90-180	150-300	200-450	300-600

K1109 N-CHANNEL JFET

■ TEST CIRCUIT



UTC assumes no responsibility for equipment failures that result from using products at values that exceed, even momentarily, rated values (such as maximum ratings, operating condition ranges, or other parameters) listed in products specifications of any and all UTC products described or contained herein. UTC products are not designed for use in life support appliances, devices or systems where malfunction of these products can be reasonably expected to result in personal injury. Reproduction in whole or in part is prohibited without the prior written consent of the copyright owner. The information presented in this document does not form part of any quotation or contract, is believed to be accurate and reliable and may be changed without notice.