Solid State Relay G3MB

Low cost Subminiature PCB mounting 2 amp Single in-line package (SIP) SSR

- Bottom is approximately 3 times smaller than G3M.
- Low cost "SIP" package switches up to 2A loads.
- Built in Snubber circuit and input resistor as option.
- Two footprints available for design flexibility.
- The G3MB-202PEG-4-DC20MA crosses directly to the Motorola M0C2A-60 series power triac.







Ordering Information

To Order: Specify input voltage at end of part number. Example: G3MB-202P-DC24

Isolation	Output terminal pitch	Zero cross	Input resistor	Built-in snubber circuit	Rated output load	Rated input voltage	Model
Phototriac	7.62 mm	7.62 mm Yes	Yes Yes	Yes	2 A at 100 to 240 VAC	5 VDC	G3MB-202P
						12 VDC	
						24 VDC	
		No			2 A at 100 to 240 VAC	5 VDC	G3MB-202PL
					12 VDC		
						24 VDC	
	5.08 mm	5.08 mm Yes			2 A at 100 to 240 VAC	5 VDC	G3MB-202P-4
				12 VDC			
					24 VDC		
		No		2 A at 100 to 240 VAC	5 VDC	G3MB-202PL-4	
						12 VDC	
						24 VDC	
		Yes	No	No	2 A at 100 to 240 VAC	N/A *(See Note)	G3MB-202PEG-4-DC20MA
		No	7		2 A at 100 to 240 VAC	N/A *(See Note)	G3MB-202PLEG-4-DC20M

Note: 1. For versions without input voltage specified, a current limiting resistor must be placed in series with the input. See LED drive specifications and recommendations below.

2. TUV versions available. Contact your local Omron representative.

Specifications

■ Input Rating

Models with Input Resistor

Rated voltage	Operating range	Input impedance
5 VDC	4 to 6 VDC	440 Ω ±20%
12 VDC	9.60 to 14.40 VDC	1k Ω ±20%
24 VDC	19.20 to 28.80 VDC	2.20k Ω ±20%

■ Output Rating

	Model	Rated load voltage	Load voltage range	Load current	Surge current
e	G3MB+202	100 to 240 VAC	75 to 264 VAC	0.10 to 2 A	30 A (60 Hz, 1 cycle)

■ LED Drive Data

Models without Input Resistor

LED forward current	50 mA max.	
Repetitive peak LED forward current	1 A max.	
LED reverse voltage	5 V max.	

■ Recommended LED Operating Conditions

Models without Input Resistor

	Min.	Standard	Max.
LED forward current	5 mA	10 mA	20 mA
Must drop voltage	0	_	1 V

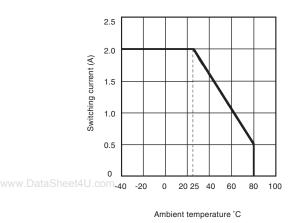
■ Characteristics

	Туре	G3MB-202P G3MB-202PEG	G3MB-202PL G3MB-202PLEG		
Operate time		1/2 of load power source cycle + 1 ms max.	1 ms max.		
Release time		1/2 of load power source cycle -	1/2 of load power source cycle + 1 ms max.		
Output ON voltage drop		1.60 V (RMS) max.	1.60 V (RMS) max.		
Leakage current		1 mA max. at 100 VAC, 1.50 mA	A at 200 VAC		
Non-repetitive peak surg	е	30 A			
Output	PIV (VDRM)	600 V	600 V		
	di/dt	40 A/µs			
	dv/dt	100 V/µs			
	l ² t	4 A ² s			
Junction temperature (Tj)		125°C (257°F) max.			
Insulation resistance		1,000 MΩ min. at 500 VDC			
Dielectric strength		2500 VAC, 50/60 Hz for 1 minut	2500 VAC, 50/60 Hz for 1 minute; 3750 VAC max., 1 second		
Vibration	Malfunction	10 to 55 Hz, 0.75 mm (0.03 in) double amplitude, approx. 5 G			
Shock Malfunction Approx. 100 G					
Ambient temperature	Operating	-30° to 80°C (-22° to 176°F) with	n no icing		
	Storage	-30° to 100°C (-22° to 212°F) wi	-30° to 100°C (-22° to 212°F) with no icing		
Humidity Operating		45% to 85% RH	45% to 85% RH		
Weight	•	Approx. 5 g (0.18 oz)	Approx. 5 g (0.18 oz)		

Note: Data shown are of initial value.

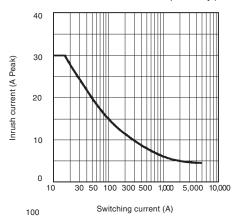
■ Characteristic Data

Load current vs. ambient temperature characteristics



Inrush current resistivity

Non-repetitive (Keep the inrush current to half the rated value if it occurs repetitively.)

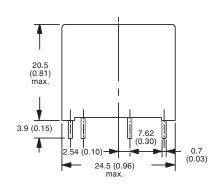


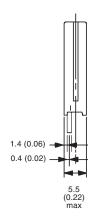
Dimensions

Unit: mm (inch)

■ Relays



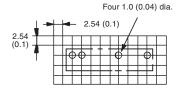




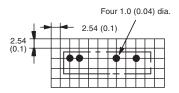
PCB Dimensions

(Bottom view)

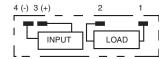
G3MB



G3MB (-4)



Terminal Arrangement/ Internal Connections (Bottom view)



■ Approvals

UL (File No. E64562)

SSR Type	Input voltage	Load type	Load ratings
G3MB-102P 5 to 24 VDC General purpose		General purpose	2 A, 120 VAC
		Tungsten	1 A, 120 VAC
		Motor	1.60 FLA/9.60 LRA, 120 VAC
G3MB-202P		General purpose	2 A, 240 VAC
G3MB-202PL		Tungsten	1 A, 240 VAC
G3MB-202PEG		Motor	1.60 FLA/9.60 LRA, 240 VAC
G3MB-202PLEG			

CSA (File No. LR35535)

SSR Type	Input voltage	Load type	Load ratings
G3MB-102P	5 to 24 VDC	General purpose	2 A, 120 VAC
el4U.com		Tungsten	1 A, 120 VAC
		Motor	1.60 FLA/8.60 LRA, 120 VAC
G3MB-202P		General purpose	2 A, 240 VAC
G3MB-202PL		Tungsten	1 A, 240 VAC
		Motor	1.60 FLA/8.60 LRA, 240 VAC

Note: 1. The rated values approved by each of the safety standards (e.g., UL and CSA) may be different from the performance characteristics individually defined in this catalog.

2. In the interest of product improvement, specifications are subject to change.

Precautions

See General Information Section near the back of this catalog for Solid State Precautions.

Soldering must be completed within 10 seconds at 260°C or less.

Make sure that the space between the bottom of the relay and the PCB is 0.1 mm or less. When making holes on the PCB for the relay's edge terminals, the hole diameters should be slightly smaller than the actual diameters of the edge terminals. This will reduce unnecessary space between the bottom of the relay and the PCB.

To use the SSR output for phase control, select a model that does not incorporate a zero-cross function.

The SSR case serves to dissipate heat. When mounting more than three SSRs as a group, pay attention to the ambient temperature rise and install the Relays so that they are adequately ventilated. If poor ventilation is unavoidable, reduce the load current by half.

Protective Component

The input circuitry does not incorporate a circuit protecting the SSR from being damaged due to a reversed connection. Make sure that the polarity is correct when connecting the input lines.

ALL DIMENSIONS SHOWN ARE IN MILLIMETERS. To convert millimeters into inches, divide by 25.4

www DataSheet4U con

ALL DIMENSIONS SHOWN ARE IN MILLIMETERS. To convert millimeters into inches, divide by 25.4



OMRON ELECTRONICS LLC One Commerce Drive Schaumburg, IL 60173 847-882-2288 OMRON CANADA, INC. 885 Milner Avenue Toronto, Ontario M1B 5V8 416-286-6465

OMRON ON-LINE

Global - http://www.omron.com USA - http://www.omron.com/oei Canada - http://www.omron.ca

Cat. No. GC RLY8

5/03

Specifications subject to change without notice

Printed in USA

www.DataSheet4U.com