## CXA20 Series

Single and dual output



#### DC-DC CONVERTERS 20 W DC-DC Converters

- 4:1 input voltage range
- No minimum load on singles
- 6 A on 3.3 V output (@ 48 Vin) at 50 °C in still air
- Wide operating temperature with overtemperature protection
- ±10% output voltage trim
- Remote On/Off control
- Overvoltage protection
- Available RoHS complaint

The CXA20 is a new 20 W addition to the CXA family of open-frame, isolated, dc-dc converters. The five model series features a 4:1 input voltage range of 18 Vdc to 75 Vdc, making it suitable for a wide variety of communications and distributed power applications. With its  $2.0 \times 1.6$  inch industry standard footprint, the CXA20 provides an easy upgrade option for new and existing Artesyn customers seeking a high-performance, cost-effective power supply. The CXA20 is available in output voltages of 3.3 V, 5 V, 12 V,  $\pm 5 \text{ V}$  and  $\pm 12 \text{ V}$ . The 3.3 V version delivering up to 6 A is fully rated to 20 W. Typical efficiency for the CXA20 is 83%. The CXA20 offers remote ON/OFF as well as overvoltage, overtemperature and short circuit protection features.



SPECIFICATIONS

All specifications are typical at nominal input, full load at 25 °C unless otherwise stated

Open circuit or >2 Vdc

<1.2 Vdc

#### OUTPUT SPECIFICATIONS

OŇ

OFF

OUTPUT SPECIFICATIC	INS	
Voltage accuracy		±1.0%
Line regulation (LL to HL)	Singles/dual positi Dual negatives	ves ±0.1% ±0.1%
Load regulation (not incl. cross reg.)	Full load to minim S3V3 Singles/dual positi Dual negatives	±0.2%
Minimum load	Singles Duals (for imbalan	None ced loads) 10%
Ripple and noise 20 MHz bandwidth	S3V3, S05, D05 S12, D12 All models	75 mV pk-pk max. 100 mV pk-pk max. 20 mV rms max.
Temperature coefficient		±0.02%/°C
Overvoltage protection	See Application Note 107	
Short circuit protection Short <20 m $\Omega$	Hiccup	Continuous automatic recovery
Transient response	25% load step	±2.0% max. dev., 300 μs recovery to within total error band
Load cross regulation (See Note 1)	10% load to full lo either output	ad, ±7.0%
INPUT SPECIFICATION	S	
Input voltage range	48 Vin nominal	18-75 Vdc
Input fuse	HRC recommende	ed 2.0 A
Max. input rise and fall time	48 V ETS300-132	5 V/ms
UVLO turn ON voltage UVLO turn OFF voltage	(See Note 4) (See Note 4)	92% 86%
Remote ON/OFF Logic compatibility	CMC	S/TTL/Open Collector

#### EMC CHARACTERISTICS

ETS 300 386-1 table 5			
Conducted emissions	EN55022, ext. c EN55022, exter		Level A Level B
	VDE0878, 48V r	models	
Radiated emissions	EN55022-B	See App. I	Note 107
Immunity:			
ESD air		3 kV (NP), 15 kV	
ESD contact		3 kV (NP), 8 kV (I	
EFT DC power		2 kV (NP), 4 kV (I	
EFT signal		kV (NP), 2 kV (I	LFS)
Radiated field enclosure	EN61000-4-3 1		
Surges indoor signal	EN61000-4-5 5		
Conducted (dc power)	EN61000-4-6 1		
Conducted (signal)	EN61000-4-6 1 ETS 300 132-2,		
Input transients	E13 300 132-2,	EIN 203	

#### GENERAL SPECIFICATIONS

Efficiency		See table
Overtemp. shutdown		120 °C
Isolation voltage	Input/output test voltage	1500 Vdc
Switching frequency	Fixed	400 kHz
Approvals and standards (See Notes 6,7,8)	UL1950 File N	EN60950 o. E136005
Material flammability		UL94V-0
Weight	26	g (0.92 oz)
MTBF (Representative model 48S05J @ 48 Vin)	MIL-HDBK-217F 3,485 Parts stress method Ground Benign @ 25 °C	5,000 hours

#### ENVIRONMENTAL SPECIFICATIONS

Thermal performance	Operating ambient temperature Non-operating	-40 °C to +60 °C, (See Note 9) -55 °C to +125 °C
ETS 300 019-2-3	Classe	es T3.1, 3.2, 3.3, 3.5
Air temperature	Low: IEC 68-2-1 High: IEC 68-2-2 Change: IEC 68-2-1	-40 °C +60 °C 4 -40 °C to +60 °C
Relative humidity	IEC 68-2-56 IEC 68-2-30	10% to 100% RH Condensation

# CXA20 Series



#### DC-DC CONVERTERS 20 W DC-DC Converters

#### For the most current data and application support visit www.artesyn.com/powergroup/products.htm

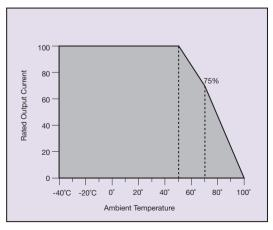
INPUT VOLTAGE	OUTPUT VOLTAGE	OVERVOLTAGE PROTECTION <sup>(2,3)</sup>	OUTPUT CURRENT (MAX.)	TYPICAL EFFICIENCY	MODEL NUMBER <sup>(10,11)</sup>
18-75 Vdc	3.3 V	3.7 V	6 A	80%	CXA20-48S3V3J
18-75 Vdc	5 V	6.67 V	4 A	83%	CXA20-48S05J
18-75 Vdc	12 V	14.25 V	1.66 A	83%	CXA20-48S12J
18-75 Vdc	±5 V	6.67 V	2 A ea.	84%	CXA20-48D05J
18-75 Vdc	±12 V	14.25 V	0.83 A ea.	84%	CXA20-48D12J

#### Notes

- 1 Negative output voltage deviation when either load is changed.
- 2 For TVS/Zener specifications please see Application Note 107.
- 3 On dual output models, OVP protection is on positive outputs only.
- 4 With respect to minimum input voltage.
- 5 With one external 4  $\mu$ F capacitor across the input.
- 6 Unit provides basic insulation up to the 75 Vdc maximum input voltage.
- 7 Maximum continuous output power not to exceed 20 Watts.
- 8 User must provide 2 A HRC (recommended) in line fuse in order to comply with safety approvals.
- 9 Download Application Note 107 and the full data sheet from our website.
  10 The 'J' suffix indicates that these parts are Pb-free (RoHS 6/6) compliant. TSE RoHS 5/6 (non Pb-free) compliant versions may be available on special request, please contact your local sales representative for details.
- 11 NOTICE: Some models do not support all options. Please contact your local Artesyn representative or use the on-line model number search tool at http://www.artesyn.com/powergroup/products.htm to find a suitable alternative.

PIN CONNECTIONS			
PIN NUMBER	SINGLE OUTPUT	DUAL OUTPUT	
1	+ Input	+ Input	
2	– Input	- Input	
3	No Pin	No Pin	
4	Remote On/Off	Remote On/Off	
5	No Pin	+ Output	
6	+ Output	Common	
7	- Output	- Output	
8	Trim	Trim	

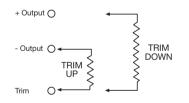
MAX. TEMPERATURES FOR FULL RATED OUTPUT CURRENT			
MODEL	FULL Vin RANGE	Vin <60 Vdc	
48S3V3J	50 °C	50 °C	
48S05J	55 °C	60 °C	
48S12J	50 °C	55 °C	
48D05J	55 °C	60 °C	
48D12J	50 °C	60 °C	



Derating Curve Output Current vs Temperature S3V3J Natural Convection (<0.1 m/s airflow)

#### EXTERNAL OUTPUT TRIMMING

All models can be externally trimmed by  $\pm 10\%$  using either method shown below. See Application Note 107 for details.



CAUTION: Hazardous internal voltages and high temperatures. Ensure that unit is not user accessible.

#### International Safety Standard Approvals



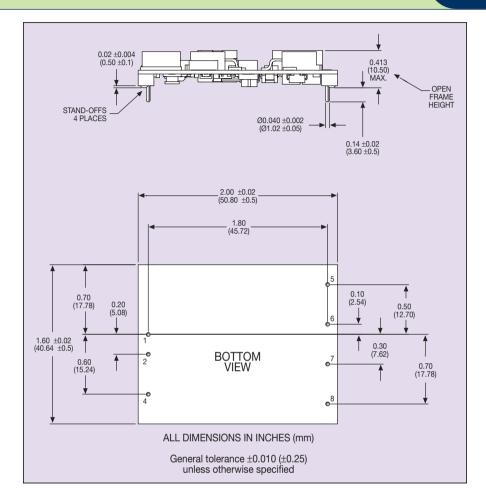
UL/cUL CAN/CSA 22.2 No. 60950-00 : UL 60950 File No. E174104 VDE Certificate No.112836. File No. 10401-3336-0154 CB Report and Certificate to IEC60950, Licence No. 121914

### CXA20 Series Single and dual output



DC-DC CONVERTERS 20 W DC-DC Converters

For the most current data and application support visit www.artesyn.com/powergroup/products.htm



Datasheet © Artesyn Technologies® 2005

The information and specifications contained in this datasheet are believed to be correct at time of publication. However, Artesyn Technologies accepts no responsibility for consequences arising from printing errors or inaccuracies. Specifications are subject to change without notice. No rights under any patent accompany the sale of any such product(s) or information contained herein.

Please consult our website for the following items: V Application Note V Longform Data Sheet