# HIGH POWERED MULTI-LINE TVS ARRAY



# DESCRIPTION

The DLZ Series of silicon transient voltage suppressors (TVS) are available in a ceramic, hermetically sealed dual-in-line package. This series is designed to protect aerospace, standard TTL and MOS bus lines in applications where NEMP, ESD and other induced voltage surges can damage or upset voltage sensitive circuitry.

The DLZ Series has a peak pulse power rating of 1,300 Watts for an 8/20µs waveshape. This devices meets the IEC 61000-4-2, IEC 61000-4-4 and IEC 61000-4-5 requirements.

## **FEATURES**

- Compatible with IEC 61000-4-2 (ESD): Air 15kV, Contact 8kV
- Compatible with IEC 61000-4-4 (EFT): 40A 5/50ns
- Compatible with IEC 61000-4-5 (Surge): 24A, 8/20µs Level 2(Line-Gnd) & Level 3(Line-Line)
- MIL-STD-461 Compatible
- Satisfies Military NEMP Requirements
- 1,300 Watts Peak Pulse Power per Line (tp = 8/20µs)
- Unidirectional & Bidirectional Configurations
- ESD Protection > 25 kilovolts
- Internal Common Ground
- · Available in Multiple Voltages
- Protects up to 15 Lines
- RoHS Compliant
- REACH Compliant

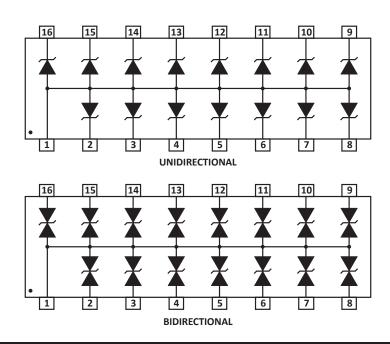
## APPLICATIONS

- Military & Aerospace Data Line Protection
- RS-232 & RS-423 Data Lines
- Microprocessor Based Equipment
- Multiple Data & Power Bus Line Protection

## MECHANICAL CHARACTERISTICS

- Hermetically Sealed Ceramic 16 Pin Dual-In-Line (DIP) Package
- Approximate Weight: 3.2 grams
- Flammability Rating UL 94V-0
- Screening Per MIL-PRF-19500 Available Upon Request: H1 - 100 % Screening (Test Plans 05227 & 05229) H2 - 100% Screening (05228 & 05230)
- Screening to DESC Drawing 94029 (Bidirectional) and 94030 (Unidirectional)

## **PIN CONFIGURATIONS**



# **TYPICAL DEVICE CHARACTERISTICS**

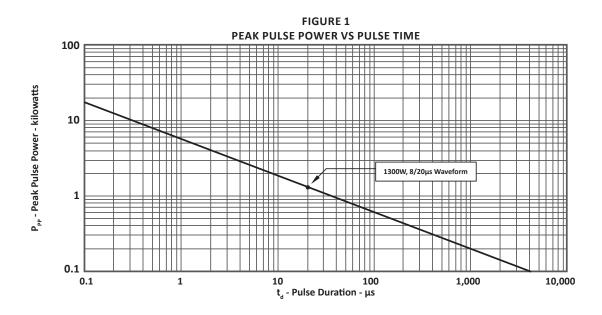
05008

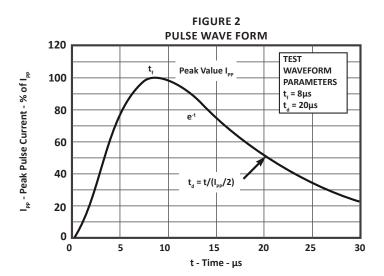
MAXIMUM RATINGS @ 25°C Unless Otherwise Specified				
PARAMETER	SYMBOL	VALUE	UNITS	
Peak Pulse Power (tp = 8/20µs) - See Figure 1	P <sub>pp</sub>	1,300	Watts	
Operating Temperature	Τ <sub>ι</sub>	-55 to 150	°C	
Storage Temperature	Т <sub>stg</sub>	-55 to 150	°C	
Forward Surge Rating (1/120 seconds) Unidirectional	I <sub>F</sub>	10	Amps	

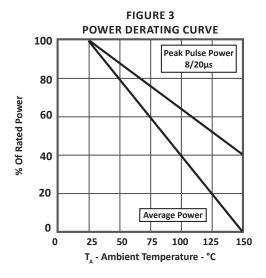
ELECTRICAL CHARACTERISTICS PER LINE @ 25°C Unless Otherwise Specified							
PART NUMBER (Note 1-2)	RATED STAND-OFF VOLTAGE	MINIMUM BREAKDOWN VOLTAGE	MAXIMUM CLAMPING VOLTAGE (Fig. 2)	MAXIMUM CLAMPING VOLTAGE (Fig. 2)	MAXIMUM LEAKAGE CURRENT	MAXIMUM CAPACITANCE	TEMPERATURE COEFFICIENT OF V <sub>(BR)</sub>
	V <sub>wm</sub> VOLTS	@1mA V <sub>(BR)</sub> VOLTS	@ IP = 1A V <sub>c</sub> VOLTS	@ IP = 10A V <sub>c</sub> VOLTS	@V <sub>wM</sub> Ι <sub>D</sub> μΑ	@0V, 1MHz C pF	qV <sub>(BR)</sub> mV/°C
DLZ-5	5.0	6.0	10.2	12.5	200	880	5
DLZ-5A	5.0	6.0	9.5	10.6	200	880	5
DLZ-12	12.0	13.3	21.1	26.0	2	440	18
DLZ-12A	12.0	13.3	19.1	23.5	2	440	18
DLZ-17	17.0	19.2	30.4	37.4	2	330	20
DLZ-17A	17.0	19.2	27.5	33.9	2	330	20
DLZ-24	24.0	26.7	42.3	52.1	2	275	31
DLZ-24A	24.0	26.7	38.3	47.2	2	275	31
DLZ-30	30.0	33.3	52.8	65.0	2	220	39
DLZ-30A	30.0	33.3	47.8	58.8	2	220	39
DLZ8C	8.0	8.5	13.4	16.6	10	440	9
DLZ-13C	13.0	14.4	22.8	28.1	4	385	18
DLZ-13CA	13.0	14.4	20.6	25.4	4	385	18
DLZ-19C	19.0	21.6	34.2	42.1	4	275	24
DLZ-19CA	19.0	21.6	31.0	38.1	4	275	24
DLZ-30C	30.0	33.3	52.8	65.0	4	165	39
DLZ-30CA	30.0	33.3	47.8	58.8	4	165	39

Part numbers with a "C" suffix are bidirectional devices, i.e., DLZ-8<u>C</u>.
 t<sub>clamping</sub> (0V to V<sub>BR</sub> min): Less than 1x10<sup>-12</sup> seconds (10x10<sup>-9</sup> seconds bidirectional).

# **TYPICAL DEVICE CHARACTERISTICS**

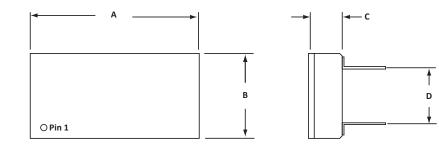




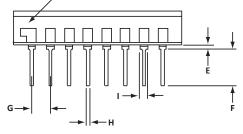


# **16 PIN CDIP PACKAGE INFORMATION**

OUTLINE DIMENSIONS					
DIM	MILLIMETERS		INCHES		
	MIN	MAX	MIN	MAX	
А	22.72	23.48	0.895	0.925	
В	11.43	12.19	0.450	0.480	
С	-	4.87	-	0.192	
D	7.36	7.84	0.290	0.310	
E	-	0.635	-	0.025	
F	4.19	5.21	0.165	0.205	
G	2.42	2.66	0.095	0.105	
н	0.33	0.57	0.023	0.013	
I	0.88	1.12	0.035	0.045	



∠Pin 1 Index



NOTES
-------

05008

1. Dimensions are exclusive of mold flash and metal burrs.

2. Controlling dimensions in inches.

3. Package sealed with ceramic or metal lid.

ORDERING INFORMATION					
BASE PART NUMBER (xx = Voltage) SCREENED SCREENED & GROUP B					
DLZ-xxxx	H1	H2			
NOTES 1. Marking on Part - logo, part number, date code and pin one defined by flag on lead.					
Package outline per document number 06029.R1 9/09					

## COMPANY INFORMATION

### **COMPANY PROFILE**

ProTek Devices, based in Tempe, Arizona USA, is a manufacturer of Transient Voltage Suppression (TVS) products designed specifically for the protection of electronic systems from the effects of lightning, Electrostatic Discharge (ESD), Nuclear Electromagnetic Pulse (NEMP), inductive switching and EMI/RFI. With over 25 years of engineering and manufacturing experience, ProTek designs TVS devices that provide application specific protection solutions for all electronic equipment/systems.

ProTek Devices Analog Products Division, also manufactures analog interface, control, RF and power management products.

## CONTACT US

## **Corporate Headquarters**

2929 South Fair Lane Tempe, Arizona 85282 USA

## By Telephone

General: 602-431-8101 Sales: 602-414-5109 Customer Service: 602-414-5114

#### By Fax

General: 602-431-2288

#### By E-mail:

Sales: <u>sales@protekdevices.com</u> Customer Service: <u>service@protekdevices.com</u> Technical Support: <u>support@protekdevices.com</u>

#### Web

www.protekdevices.com www.protekanalog.com

COPYRIGHT © ProTek Devices 1998 - This literature is subject to all applicable copyright laws and is not for resale in any manner.

SPECIFICATIONS: ProTek reserves the right to change the electrical and or mechanical characteristics described herein without notice.

DESIGN CHANGES: ProTek reserves the right to discontinue product lines without notice and that the final judgement concerning selection and specifications is the buyer's and that in furnishing engineering and technical assistance. ProTek assumes no responsibility with respect to the selection or specifications of such products. ProTek makes no warranty, representation or guarantee regarding the suitability of its products for any particular purpose, nor does ProTek assume any liability arising out of the application or use of any product or circuit and specifically disclaims any and all liability without limitation special, consequential or incidental damages.

LIFE SUPPORT POLICY: ProTek Devices products are not authorized for use in life support systems without written consent from the factory.