

FAN5400 Family USB-Compliant Single-Cell Li-Ion Switching Charger with USB-OTG Boost Regulator

Features

- Fully Integrated, High-Efficiency Charger for Single-Cell Li-Ion and Li-Polymer Battery Packs
- Faster Charging than Linear
- Charge Voltage Accuracy: ±0.5% at 25°C ±1% from 0 to 125°C
- ±5% Input Current Regulation Accuracy
- ±5% Charge Current Regulation Accuracy
- 20V Absolute Maximum Input Voltage
- 6V Maximum Input Operating Voltage
- 1.25A Maximum Charge Rate
- Programmable through High-Speed I²C Interface (3.4Mb/s) with Fast Mode Plus Compatibility
 - Input Current
 - Fast-Charge / Termination Current
 - Charger Voltage
 - Termination Enable
- 3MHz Synchronous Buck PWM Controller with Wide Duty Cycle Range
- Small Footprint 1µH External Inductor
- Safety Timer with Reset Control
- 1.8V Regulated Output from VBUS for Auxiliary Circuits
- Weak Input Sources Accommodated by Reducing Charging Current to Maintain Minimum VBUS Voltage
- Low Reverse Leakage to Prevent Battery Drain to VBUS
- 5V, 300mA Boost Mode for USB OTG for 2.5 to 4.5V Battery Input

Applications

- Cell Phones, Smart Phones, PDAs
- Tablet, Portable Media Players
- Gaming Device, Digital Cameras

All trademarks are the property of their respective owners.

Description

The FAN5400 family (FAN540X) combines a highly integrated switch-mode charger, to minimize single-cell Lithium-ion (Liion) charging time from a USB power source, and a boost regulator to power a USB peripheral from the battery.

The charging parameters and operating modes are programmable through an I^2C Interface that operates up to 3.4Mbps. The charger and boost regulator circuits switch at 3MHz to minimize the size of external passive components.

The FAN540X provides battery charging in three phases: conditioning, constant current, and constant voltage.

To ensure USB compliance and minimize charging time, the input current is limited to the value set through the I^2C host. Charge termination is determined by a programmable minimum current level. A safety timer with reset control provides a safety backup for the I^2C host.

The integrated circuit (IC) automatically restarts the charge cycle when the battery falls below an internal threshold. If the input source is removed, the IC enters a high-impedance mode with leakage from the battery to the input prevented. Charge status is reported back to the host through the I^2C port. Charge current is reduced when the die temperature reaches 120°C.

The FAN540X can operate as a boost regulator on command from the system. The boost regulator includes a soft-start that limits inrush current from the battery.

The FAN540X is available in a 1.96 x 1.87mm, 20-bump, 0.4mm pitch WLCSP package.

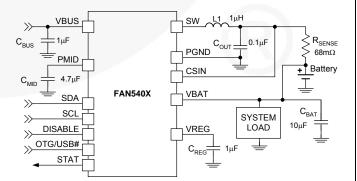


Figure 1. Typical Application (FAN5403-05 Pinout)

Ordering Information

Part Number	Temperature Range	Package	PN Bits: IC_INFO[4:3]	Packing Method
FAN5400UCX	-40 to 85°C		01	Tape and Reel
FAN5401UCX	-40 to 85°C	20- Bump, Wafer- Level Chip-Scale Package (WLCSP),	00	Tape and Reel
FAN5402UCX	-40 to 85°C		01	Tape and Reel
FAN5403UCX	-40 to 85°C	0.4mm Pitch,	10	Tape and Reel
FAN5404UCX	-40 to 85°C	Estimated Size: 1.96 x 1.87mm	11	Tape and Reel
FAN5405UCX	-40 to 85°C		10	Tape and Reel

Table 1. Feature Comparison Summary

Part Number	PN Bits: REG3[4:3]	Slave Address	Automatic Charge	Special Charger ⁽¹⁾	Safety Limits	Battery Absent Behavior	E2 Pin	VREG (E3 Pin)
FAN5400	01	1101011	Yes	No	No	OFF	AUXPWR	
FAN5401	00	1101011	No	No	No	OFF	(Connect to	PMID
FAN5402	01	1101011	Yes	No	No	ON	VBAT)	
FAN5403	10	1101011	Yes	Yes	Yes	OFF		
FAN5404	11	1101011	No	Yes	Yes	OFF	DISABLE	1.8V
FAN5405	10	1101010	Yes	Yes	Yes	ON		

Note:

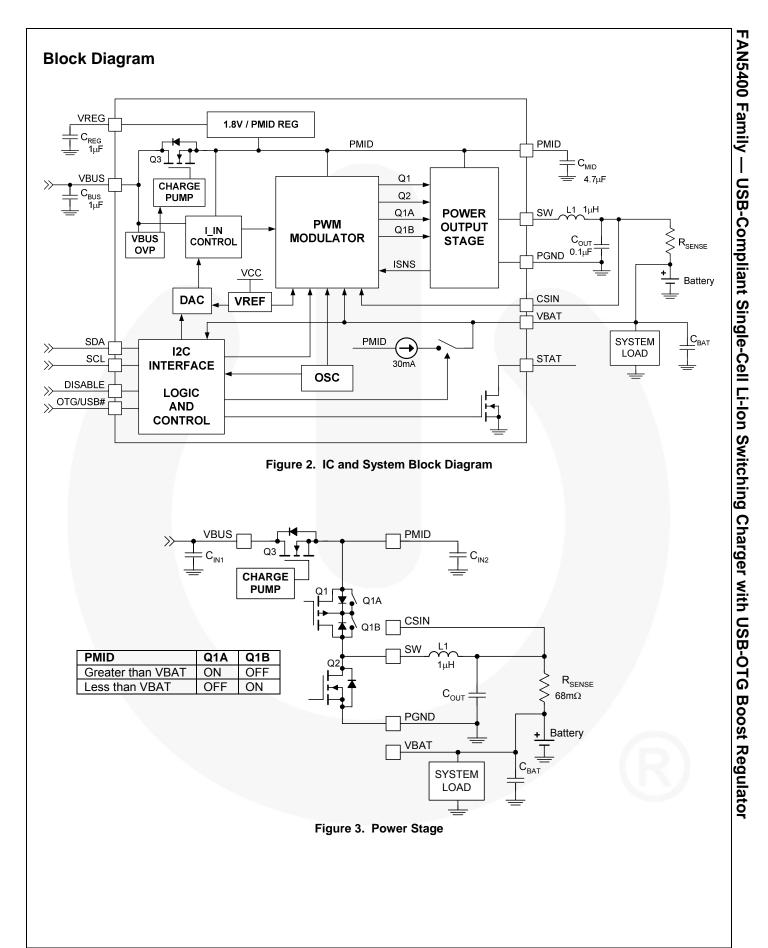
1. Special charger is a current limited charger that is not a USB compliant source.

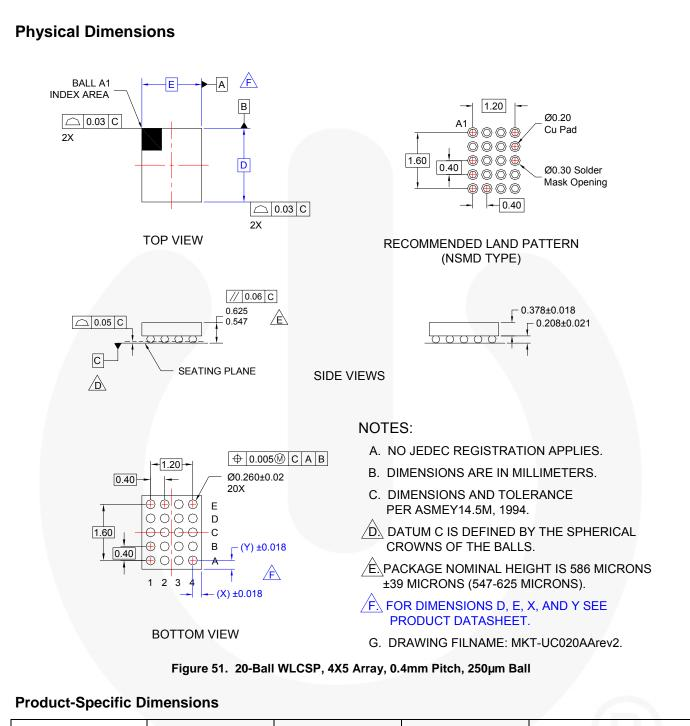
Table 2. Recommended External Components

Component	Description	Vendor	Parameter	Тур.	Unit
L1	1 11 20% 1 24 2010	Murata: LQM2MPN1R0M	L	1.0	μH
LI	1μH, 20%, 1.3A, 2016	or Equivalent	DCR (Series R)	85	mΩ
Сват	10μF, 20%, 6.3V, X5R, 0603	Murata: GRM188R60J106M TDK: C1608X5R0J106M	С	10	μF
C _{MID}	4.7μF, 10%, 6.3V, X5R, 0603	Murata: GRM188R60J475K TDK: C1608X5R0J475K	C ⁽²⁾	4.7	μF
C _{BUS}	1.0μF, 10%, 25V, X5R, 0603	Murata GRM188R61E105K TDK:C1608X5R1E105M	С	1.0	μF

Note:

2. 6.3V rating is sufficient for C_{MID} since PMID is protected from over-voltage surges on VBUS by Q3 (Figure 3).





Product	D	E	X	Y
FAN540XUCX	1.960 <u>+</u> 0.030	1.870 <u>+</u> 0.030	0.180	0.335

Package drawings are provided as a service to customers considering Fairchild components. Drawings may change in any manner without notice. Please note the revision and/or date on the drawing and contact a Fairchild Semiconductor representative to verify or obtain the most recent revision. Package specifications do not expand the terms of Fairchild's worldwide terms and conditions, specifically the warranty therein, which covers Fairchild products.

Always visit Fairchild Semiconductor's online packaging area for the most recent package drawings: <u>http://www.fairchildsemi.com/packaging/.</u>

FAN5400 Family —

USB-Compliant Single-Cell Li-Ion Switching Charger with USB-OTG

Boost Regulator



SEMICONDUCTOR

TRADEMARKS

The following includes registered and unregistered trademarks and service marks, owned by Fairchild Semiconductor and/or its global subsidiaries, and is not intended to be an exhaustive list of all such trademarks.

	of all cool a door har to.
AccuPower™	F-PFS™
Auto-SPM™	FRFET®
Build it Now™	Global Power Resource ^s
CorePLUS™	Green FPS™
CorePOWER™	Green FPS™e-Series™
CROSSVOLT™	G <i>m</i> ax™
CTL™	GTO™
Current Transfer Logic™	IntelliMAX™
DEUXPEED®	ISOPLANAR™
Dual Cool™	MegaBuck™
EcoSPARK [®]	MICROCOUPLER™
EfficientMax™	MicroFET™
ESBC™	MicroPak™
L ^B	MicroPak2™
T	MillerDrive™
Fairchild®	MotionMax™
Fairchild Semiconductor®	Motion-SPM™
FACT Quiet Series™	OptoHiT™
FACT [®] FAST [®]	OPTOLOGIC®
	OPTOPLANAR [®]
FastvCore™	۲
FETBench™	
FlashVVriter®*	PDP SPM™
FPS™	Power-SPM™

PowerTrench[®] PowerXS™ Resource^{s#} Programmable Active Droop™ QFET QS™. Quiet Series™ RapidConfigure™ O™ Saving our world, 1mW/W/kW at a time™ SignalWise™ SmartMax™ SMART STARTM SPM® STEALTH™ SuperFET® SuperSOT™-3 SuperSOT™6 SuperSOT™8 SupreMOS® SyncFET™ Sync-Lock™

The Power Franchise® The Right Technology for Your Success™ the Wer Tranchise TinyBoost™ TinyBuck™ TinyCalc™ TinyCogic® TINYOPTO™ TinyPower™ TinyPower™ TinyPower™ TinyWire™ Tinfault Detect™ TRUECURRENT™* µSerDes™

UHC[®] Ultra FRFET™ UniFET™ VCX™ VisualMax™ XS™

* Trademarks of System General Corporation, used under license by Fairchild Semiconductor.

DISCLAIMER

FAIRCHILD SEMICONDUCTOR RESERVES THE RIGHT TO MAKE CHANGES WITHOUT FURTHER NOTICE TO ANY PRODUCTS HEREIN TO IMPROVE RELABILITY, FUNCTION, OR DESIGN, FAIRCHILD DOES NOT ASSUME ANY LIABILITY ARISING OUT OF THE APPLICATION OR USE OF ANY PRODUCT OR CIRCUIT DESCRIBED HEREIN; NEITHER DOES IT CONVEY ANY LICENSE UNDER ITS PATENT RIGHTS, NOR THE RIGHTS OF OTHERS. THESE SPECIFICATIONS DO NOT EXPAND THE TERMS OF FAIRCHILD'S WORLDWIDE TERMS AND CONDITIONS, SPECIFICALLY THE WARRANTY THEREIN, WHICH COVERS THESE PRODUCTS.

LIFE SUPPORT POLICY

FAIRCHILD'S PRODUCTS ARE NOT AUTHORIZED FOR USE AS CRITICAL COMPONENTS IN LIFE SUPPORT DEVICES OR SYSTEMS WITHOUT THE EXPRESS WRITTEN APPROVAL OF FAIRCHILD SEMICONDUCTOR CORPORATION.

As used herein:

- Life support devices or systems are devices or systems which, (a) are
 intended for surgical implant into the body or (b) support or sustain life,
 and (c) whose failure to perform when properly used in accordance
 with instructions for use provided in the labeling, can be reasonably
 expected to result in a significant injury of the user.
- A critical component in any component of a life support, device, or system whose failure to perform can be reasonably expected to cause the failure of the life support device or system, or to affect its safety or effectiveness.

ANTI-COUNTERFEITING POLICY

Fairchild Semiconductor Corporation's Anti-Counterfeiting Policy. Fairchild's Anti-Counterfeiting Policy is also stated on our external website, www.fairchildsemi.com, under Sales Support.

Counterfeiting of semiconductor parts is a growing problem in the industry. All manufacturers of semiconductor products are experiencing counterfeiting of their parts. Customers who inadvertently purchase counterfeit parts experience many problems such as loss of brand reputation, substandard performance, failed applications, and increased cost of production and manufacturing delays. Fairchild is taking strong measures to protect ourselves and our customers from the proliferation of counterfeit parts. Fairchild strongly encourages customers to purchase Fairchild parts either directly from Fairchild or from Authorized Fairchild Distributors who are listed by country on our web page cited above. Products customers buy either from Fairchild directly or from Authorized Fairchild Distributors are genuine parts, have full traceability, meet Fairchild's quality standards for handling and storage and provide access to Fairchild's full range of up-to-date technical and product information. Fairchild and our Authorized Distributors will stand behind all warranties and will appropriately address any warranty issues that may arise. Fairchild will not provide any warranty coverage or other assistance for parts bought from Unauthorized Sources. Fairchild is committed to combat this global problem and encourage our customers to do their part in stopping this practice by buying direct or from authorized distributors.

PRODUCT STATUS DEFINITIONS

Datasheet Identification	Product Status	Definition		
Advance Information	Formative / In Design	Datasheet contains the design specifications for product development. Specifications may change in any manner without notice.		
Preliminary	First Production	Datasheet contains preliminary data; supplementary data will be published at a later date. Fairchild Semiconductor reserves the right to make changes at any time without notice to improve design.		
No Identification Needed	Full Production	Datasheet contains final specifications. Fairchild Semiconductor reserves the right to make changes at any time without notice to improve the design.		
Obsolete	Not In Production	Datasheet contains specifications on a product that is discontinued by Fairchild Semiconductor. The datasheet is for reference information only.		

Rev. 151