

## **BUL743**

# High voltage fast-switching NPN power transistor

#### **Features**

- Low spread of dynamic parameters
- High voltage capability
- Minimum lot-to-lot spread for reliable operation
- Very high switching speed

## **Applications**

- Electronic ballast for fluorescent lighting up to 256 W (8 x 32 W)
- Switch mode power supplies



The device is manufactured using the diffused collector in planar technology adopting new and enhanced high voltage structure. It has an intrinsic ruggedness which enables the transistor to withstand an high collector current level during breakdown condition, without using the transil protection usually necessary in typical converters for lamp ballast.

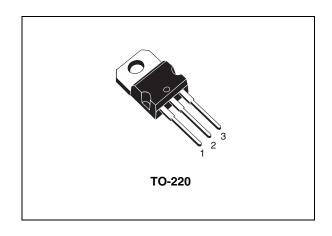


Figure 1. Internal schematic diagram

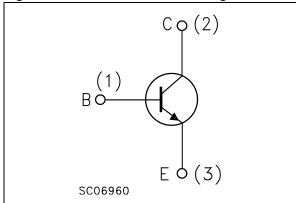


Table 1. Device summary

Order code	Marking	Package	Packaging
BUL743	BUL743	TO-220	Tube

Electrical ratings BUL743

# 1 Electrical ratings

Table 2. Absolute maximum ratings

Symbol	Parameter	Value	Unit
V <sub>CES</sub>	Collector-emitter voltage (V <sub>BE</sub> = 0)	1200	V
V <sub>CEO</sub>	Collector-emitter voltage (I <sub>B</sub> = 0)	500	V
V <sub>EBO</sub>	Emitter-base voltage ( $I_C = 0$ , $I_B = 6$ A, $t_p < 10$ ms)	V <sub>(BR)EBO</sub>	٧
I <sub>C</sub>	Collector current	12	Α
I <sub>CM</sub>	Collector peak current (t <sub>P</sub> < 5 ms)	24	Α
I <sub>B</sub>	Base current	6	Α
I <sub>BM</sub>	Base peak current (t <sub>P</sub> < 5 ms)	12	Α
P <sub>tot</sub>	Total dissipation at T <sub>c</sub> = 25 °C	100	W
T <sub>stg</sub>	Storage temperature	-65 to 150	°C
TJ	Max. operating junction temperature	150	°C

Table 3. Thermal data

Symbol	Parameter	Value	Unit
R <sub>thj-case</sub>	Thermal resistance junction - case	1.25	°C/W
R <sub>thj-amb</sub>	Thermal resistance junction - ambient	62.5	°C/W

## 2 Electrical characteristics

 $(T_{case} = 25 \, ^{\circ}C \text{ unless otherwise specified})$ 

Table 4. Electrical characteristics

Symbol	Parameter	Test conditions	Min.	Тур.	Max.	Unit
I <sub>CES</sub>	Collector cut-off current (V <sub>BE</sub> = 0)	V <sub>CE</sub> = 1200 V		0.2	10	μΑ
I <sub>CEO</sub>	Collector cut-off current $(I_B = 0)$	V <sub>CE</sub> = 500 V		10	250	μΑ
V <sub>(BR)EBO</sub>	Emitter base breakdown voltage $(I_C = 0)$	I <sub>E</sub> = 1 mA	15	19	24	V
V <sub>CEO(sus)</sub> (1)	Collector-emitter sustaining voltage (I <sub>B</sub> = 0)	I <sub>C</sub> = 50 mA	500			V
V <sub>CE(sat)</sub> (1)	Collector-emitter saturation voltage	$I_C = 3 A$ $I_B = 0.6 A$ $I_C = 10 A$ $I_B = 2.5 A$		0.15 0.6	0.5 1.5	V V
V <sub>BE(sat)</sub> (1)	Base-emitter saturation voltage	I <sub>C</sub> = 10 A I <sub>B</sub> = 2.5 A		1.1	1.5	V
h <sub>FE</sub> <sup>(1)</sup>	DC current gain	$I_C = 0.5 \text{ A}$ $V_{CE} = 5 \text{ V}$ $I_C = 2 \text{ A}$ $V_{CE} = 3 \text{ V}$		55 34	80 45	
t <sub>s</sub>	Resistive load Storage time Fall time	$I_C = 6 \text{ A}$ $V_{CC} = 125 \text{ V}$ $I_{B(on)} = -I_{B(off)} = 1.2 \text{ A}$ $I_p = 300  \mu \text{s}$ $V_{BE(off)} = -5 \text{ V}$		2.5 400	3.8 500	μs ns
E <sub>ar</sub>	Repetitive avalanche energy	$L = 2 \text{ mH} \qquad C = 1.8 \text{ nF}$ $V_{BE(off)} = -5 \text{ V}$	3			mJ

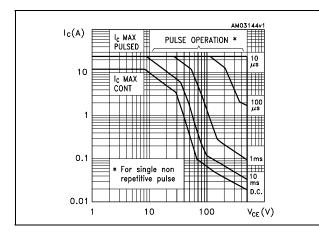
<sup>1.</sup> Pulsed duration = 300  $\mu$ s, duty cycle  $\leq$  1.5%

Electrical characteristics BUL743

#### 2.1 Electrical characteristics (curves)

Figure 2. Safe operating area

Figure 3. Derating curve



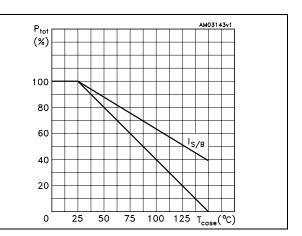
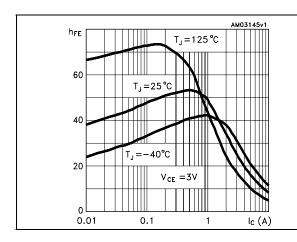


Figure 4. DC current gain  $(V_{CE} = 3 V)$ 

Figure 5. DC current gain  $(V_{CE} = 5 V)$ 



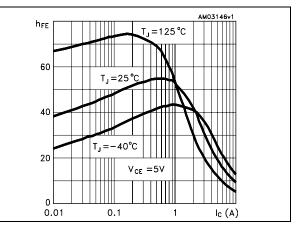
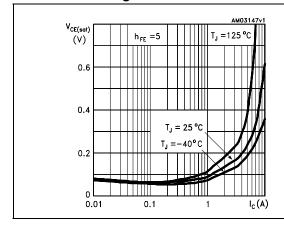


Figure 6. Collector-emitter saturation voltage

Figure 7. Base-emitter saturation voltage



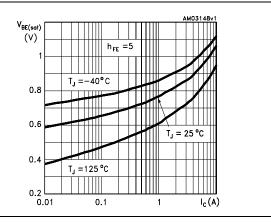


Figure 8. Output characteristics

Figure 9. Reverse biased safe operating area

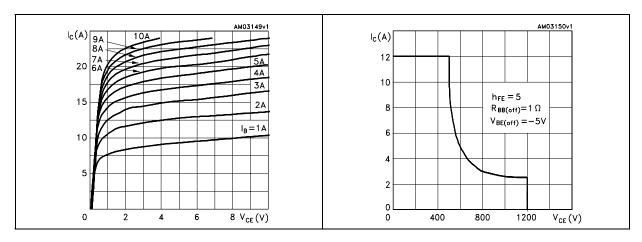
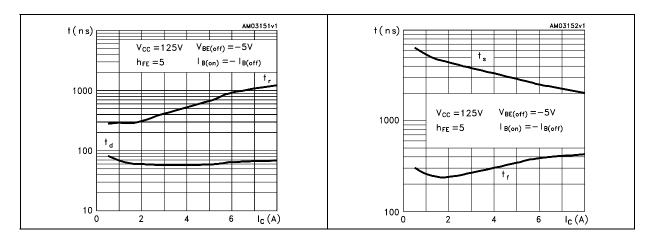


Figure 10. Resistive load switching time (on) Figure 11. Resistive load switching time (off)



Electrical characteristics BUL743

### 2.2 Test circuits

Figure 12. Energy rating test circuit

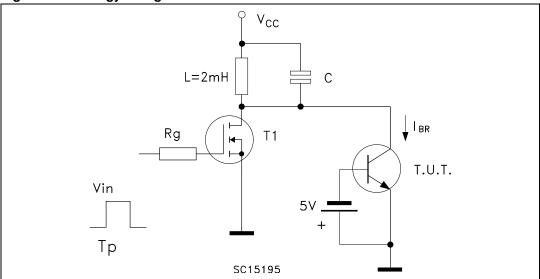
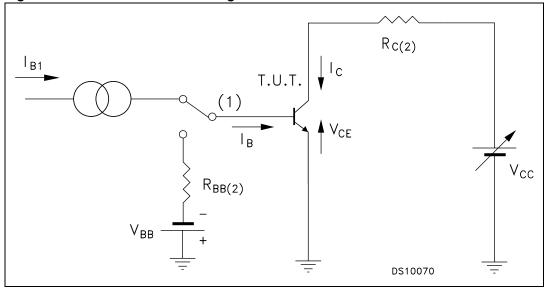


Figure 13. Resistive load switching test circuit



- 1. Fast electronic switch
- 2. Non-inductive resistor

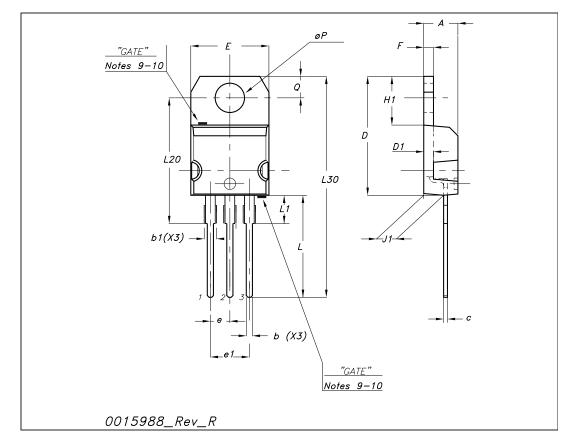
## 3 Package mechanical data

In order to meet environmental requirements, ST offers these devices in different grades of ECOPACK® packages, depending on their level of environmental compliance. ECOPACK® specifications, grade definitions and product status are available at: <a href="https://www.st.com">www.st.com</a>. ECOPACK® is an ST trademark.



#### TO-220 mechanical data

Dim		mm			inch	
	Min	Тур	Max	Min	Тур	Max
Α	4.40		4.60	0.173		0.181
b	0.61		0.88	0.024		0.034
b1	1.14		1.70	0.044		0.066
С	0.48		0.70	0.019		0.027
D	15.25		15.75	0.6		0.62
D1		1.27			0.050	
E	10		10.40	0.393		0.409
е	2.40		2.70	0.094		0.106
e1	4.95		5.15	0.194		0.202
F	1.23		1.32	0.048		0.051
H1	6.20		6.60	0.244		0.256
J1	2.40		2.72	0.094		0.107
L	13		14	0.511		0.551
L1	3.50		3.93	0.137		0.154
L20		16.40			0.645	
L30		28.90			1.137	
ØP	3.75		3.85	0.147		0.151
Q	2.65		2.95	0.104		0.116



BUL743 Revision history

# 4 Revision history

Table 5. Document revision history

Date	Revision	Changes	
09-Dec-2008	1	First release	
20-Mar-2009	2	Added Section 2.1Section 2.1: Electrical characteristics (curves) or page 4	
25-May-2009	3	Document status promoted from preliminary data to datasheet	

#### Please Read Carefully:

Information in this document is provided solely in connection with ST products. STMicroelectronics NV and its subsidiaries ("ST") reserve the right to make changes, corrections, modifications or improvements, to this document, and the products and services described herein at any time, without notice.

All ST products are sold pursuant to ST's terms and conditions of sale.

Purchasers are solely responsible for the choice, selection and use of the ST products and services described herein, and ST assumes no liability whatsoever relating to the choice, selection or use of the ST products and services described herein.

No license, express or implied, by estoppel or otherwise, to any intellectual property rights is granted under this document. If any part of this document refers to any third party products or services it shall not be deemed a license grant by ST for the use of such third party products or services, or any intellectual property contained therein or considered as a warranty covering the use in any manner whatsoever of such third party products or services or any intellectual property contained therein.

UNLESS OTHERWISE SET FORTH IN ST'S TERMS AND CONDITIONS OF SALE ST DISCLAIMS ANY EXPRESS OR IMPLIED WARRANTY WITH RESPECT TO THE USE AND/OR SALE OF ST PRODUCTS INCLUDING WITHOUT LIMITATION IMPLIED WARRANTIES OF MERCHANTABILITY, FITNESS FOR A PARTICULAR PURPOSE (AND THEIR EQUIVALENTS UNDER THE LAWS OF ANY JURISDICTION), OR INFRINGEMENT OF ANY PATENT, COPYRIGHT OR OTHER INTELLECTUAL PROPERTY RIGHT.

UNLESS EXPRESSLY APPROVED IN WRITING BY AN AUTHORIZED ST REPRESENTATIVE, ST PRODUCTS ARE NOT RECOMMENDED, AUTHORIZED OR WARRANTED FOR USE IN MILITARY, AIR CRAFT, SPACE, LIFE SAVING, OR LIFE SUSTAINING APPLICATIONS, NOR IN PRODUCTS OR SYSTEMS WHERE FAILURE OR MALFUNCTION MAY RESULT IN PERSONAL INJURY, DEATH, OR SEVERE PROPERTY OR ENVIRONMENTAL DAMAGE. ST PRODUCTS WHICH ARE NOT SPECIFIED AS "AUTOMOTIVE GRADE" MAY ONLY BE USED IN AUTOMOTIVE APPLICATIONS AT USER'S OWN RISK.

Resale of ST products with provisions different from the statements and/or technical features set forth in this document shall immediately void any warranty granted by ST for the ST product or service described herein and shall not create or extend in any manner whatsoever, any liability of ST.

ST and the ST logo are trademarks or registered trademarks of ST in various countries.

Information in this document supersedes and replaces all information previously supplied.

The ST logo is a registered trademark of STMicroelectronics. All other names are the property of their respective owners.

© 2009 STMicroelectronics - All rights reserved

STMicroelectronics group of companies

Australia - Belgium - Brazil - Canada - China - Czech Republic - Finland - France - Germany - Hong Kong - India - Israel - Italy - Japan - Malaysia - Malta - Morocco - Philippines - Singapore - Spain - Sweden - Switzerland - United Kingdom - United States of America

www.st.com

10/10 Doc ID 15263 Rev 3