

Micro Commercial Components



Micro Commercial Components 20736 Marilla Street Chatsworth CA 91311

Phone: (818) 701-4933 Fax: (818) 701-4939

ER2A THRU ER2M

Features

- Lead Free Finish/Rohs Compliant (Note1) ("P"Suffix designates Compliant. See ordering information)
- Epoxy meets UL 94 V-0 flammability rating
- Moisture Sensitivity Level 1
- Easy Pick And Place
- High Temp Soldering: 260 °C for 10 Seconds At Terminals
- Ultrafast Recovery Times For High Efficiency

2 Amp Ultra Fast Recovery Silicon Rectifier 50 to 1000 Volts

Maximum Ratings

- Operating Temperature: -50°C to +150°C
- Storage Temperature: -50°C to +150°C
- Maximum Thermal Resistance; 20°C/W Junction To Lead

MCC	Device	Maximum	Maximum	Maximum
Catalog	Marking	Recurrent	RMS	DC
Number		Peak Reverse	Voltage	Blocking
		Voltage	_	Voltage
ER2A	ER2A	50V	35V	50V
ER2B	ER2B	100V	70V	100V
ER2C	ER2C	150V	105V	150V
ER2D	ER2D	200V	140V	200V
ER2G	ER2G	400V	280V	400V
ER2J	ER2J	600V	420V	600V
ER2K	ER2K	800V	560V	800V
ER2M	ER2M	1000V	700V	1000V

Electrical Characteristics @ 25°C Unless Otherwise Specified

Average Forward	$I_{F(AV)}$	2.0A	$T_J = 75^{\circ}C$
Current			
Peak Forward Surge	I_{FSM}	50A	8.3ms, half sine
Current			
Maximum			
Instantaneous			
Forward Voltage			
ER2A-D	V_{F}	.975V	$I_{FM} = 2.0A;$
ER2G-J ER2K-M	•	1.35V 1.70V	T _{.1} = 25°C*
Maximum DC			
Reverse Current At	I_R	5μΑ	T _J = 25°C
Rated DC Blocking	10	150μΑ	T _J = 100°C
Voltage		ΙσομΑ	11 - 100 0
Maximum Reverse			
Recovery Time			
FR2A-D	T_{rr}	50ns	I _F =0.5A, I _R =1.0A,
ER2G-J ER2K-M	- 11	60ns 100ns	I _{rr} =0.25A
Typical Junction	C^{γ}	25pF	Measured at
Capacitance			1.0MHz, V _R =4.0V

DO-214AA
(HSMB) (Round Lead)

Cathode Band

A

A

G

G

Cathode Band

Cathode Band

A

A

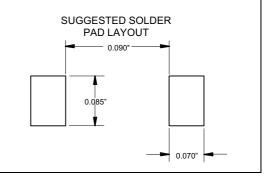
A

A

B

Cathode Band

	INCHES		MM		
DIM	MIN	MAX	MIN	MAX	NOTE
Α	.078	.116	1.98	2.95	
В	.075	.089	1.90	2.25	
С	.002	.008	.05	.20	
О		.02		.51	
Е	.035	.055	.90	1.40	
F	.065	.091	1.65	2.32	
O	.205	.224	5.21	5.69	
H	.160	.180	4.06	4.57	
J	.130	.155	3.30	3.94	



Note: 1. High Temperature Solder Exemptions Applied, see EU Directive Annex 7.

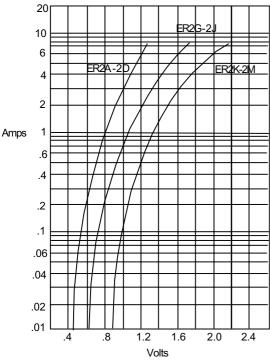
^{*}Pulse test: Pulse width 200 µsec, Duty cycle 2%

ER2A thru ER2M

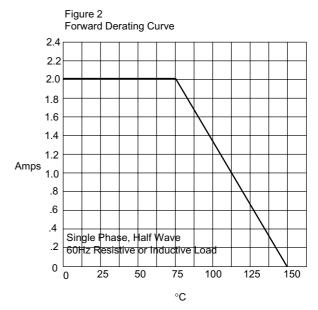
•*M*•*C*•*C*•

Micro Commercial Components





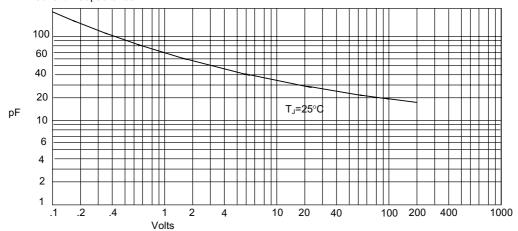
Volts
Instantaneous Forward Current - Amperes versus



Average Forward Rectified Current - Amperes/ersus Ambient Temperature - $^{\circ}$ C



Instantaneous Forward Voltage - Volts

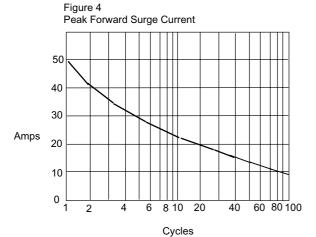


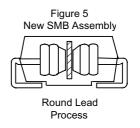
Junction Capacitance - pF*versus* Reverse Voltage - Volts

ER2A thru ER2M



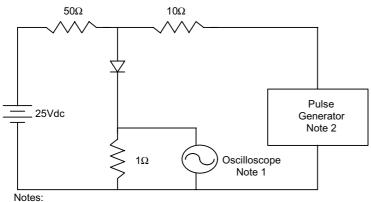
Micro Commercial Components

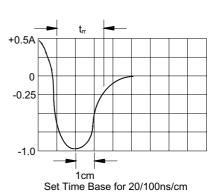




Peak Forward Surge Current - Amperesversus Number Of Cycles At 60Hz - Cycles

Figure 6
Reverse Recovery Time Characteristic And Test Circuit Diagram





1. Rise Time = 7ns max.

Input impedance = 1 megohm, 22pF

- 2. Rise Time = 10ns max.
- Source impedance = 50 ohms
- 3. Resistors are non-inductive



Micro Commercial Components

Ordering Information:

Device	Packing
Part Number-TP	Tape&Reel: 3Kpcs/Reel

IMPORTANT NOTICE

Micro Commercial Components Corp. reserves the right to make changes without further notice to any product herein to make corrections, modifications, enhancements, improvements, or other changes. **Micro Commercial Components Corp.** does not assume any liability arising out of the application or use of any product described herein; neither does it convey any license under its patent rights, nor the rights of others. The user of products in such applications shall assume all risks of such use and will agree to hold **Micro Commercial Components Corp.** and all the companies whose products are represented on our website, harmless against all damages.

LIFE SUPPORT

MCC's products are not authorized for use as critical components in life support devices or systems without the express written approval of Micro Commercial Components Corporation.

CUSTOMER AWARENESS

Counterfeiting of semiconductor parts is a growing problem in the industry. Micro Commercial Components (MCC) is taking strong measures to protect ourselves and our customers from the proliferation of counterfeit parts. MCC strongly encourages customers to purchase MCC parts either directly from MCC or from Authorized MCC Distributors who are listed by country on our web page cited below. Products customers buy either from MCC directly or from Authorized MCC Distributors are genuine parts, have full traceability, meet MCC's quality standards for handling and storage. MCC will not provide any warranty coverage or other assistance for parts bought from Unauthorized Sources. MCC is committed to combat this global problem and encourage our customers to do their part in stopping this practice by buying direct or from authorized distributors.