

Thick Film Thermal Printhead (300dpi)

KD3003-DC92A

KD3003-DC92A is developing type of GL40 series which are developed mainly for label printers.

We have adopted low coefficient of abrasion and conductive protection coat to GL40 series which are possible for high speed and good printing quality.

That is KD3003-DC92A which is 24V standard thick film thermal print head with high speed, high quality of printing, high durability, long life, and strong resistance to abration.

Applications

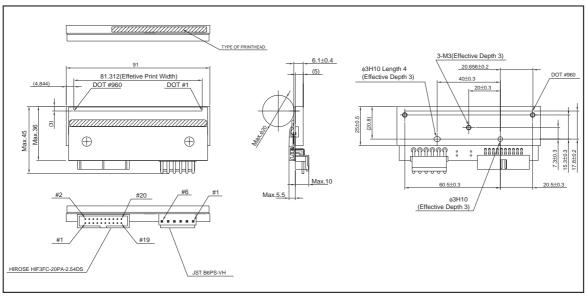
High speed label printer Food label printer High speed ticket printer High speed terminal printer

Features

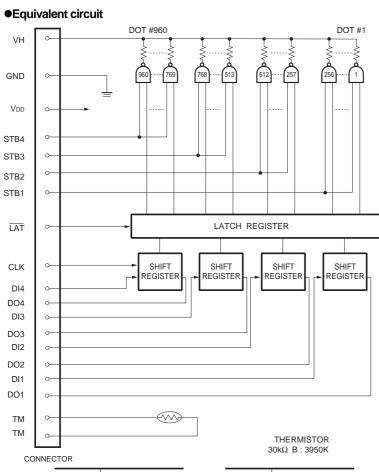
- 1) Perform 150km life time adopting new protective coat.

 (Perform three times life time by coefficient of abrasion which is about 1/10 of current mass-producing coat.)
- 2) Build in thermal high speeded heater and perform high printing 4 IPS. (100mm/s)
- 3) Available for thermal transfer printing by adopting specific partial glaze.

●Dimensions (Unit:mm)



KD3003-DC92A Data Sheet



DI No.	DOT No.
DI1	1 to 256
DI2	257 to 512
DI3	513 to 768
DI4	769 to 960

STB No.	DOT No.		
STB1	1 to 256		
STB2	257 to 512		
STB3	513 to 768		
STB4	769 to 960		

Fig. 1

●Pin configuration

CONNECTOR A							
No.	Circuit	No.	Circuit				
1	GND	11	TM				
2	V _{DD}	12	TM				
3	GND	13	DI3				
4	V _{DD}	14	DO3				
5	STB4	15	DI2				
6	CLK	16	DO2				
7	DI4	17	STB2				
8	DO4	18	STB1				
9	STB3	19	DI1				
10	LAT	20	DO1				

CONNECTOR B					
No.	Circuit				
1	VH				
2	VH				
3	VH				
4	GND				
5	GND				
6	GND				

KD3003-DC92A Data Sheet

Timing chart

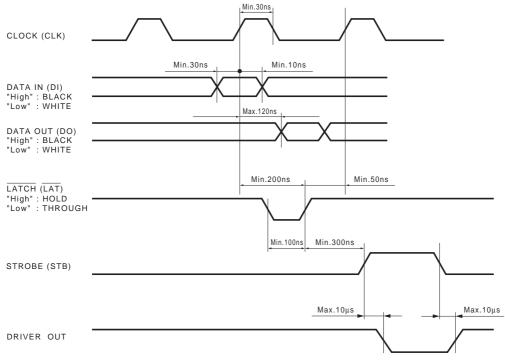


Fig.2

Characteristics

Parameter	Symbol	Тур.	Unit
Effective printing width		81.31	mm
Dot pitch	_	0.0847	mm
Total dot number	_	960	dots
Average resistance value	Rave	1250	Ω
Applied voltage	Vн	24	V
Applied power	Po	0.53	W / dot
Print cycle	SLT	0.83	ms
Maximum number of dots energized simultaneously		960	dots
Maximum clock frequency	_	12	MHz
Maximum roller diameter		ф20.0	mm
Running life / pulse life	_	150 / 1×10 ⁸	km / pulses
Operating temperature	_	5 to 45	°C

●Data sheet

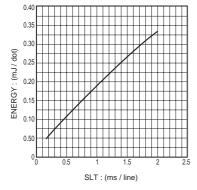


Fig.3 Maximum energy curve

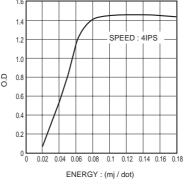


Fig.4 Representative density curve

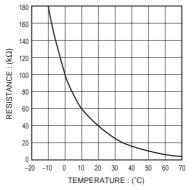


Fig.5 Thermistor curve

Notes

No copying or reproduction of this document, in part or in whole, is permitted without the consent of ROHM CO.,LTD.

The content specified herein is subject to change for improvement without notice.

The content specified herein is for the purpose of introducing ROHM's products (hereinafter "Products"). If you wish to use any such Product, please be sure to refer to the specifications, which can be obtained from ROHM upon request.

Examples of application circuits, circuit constants and any other information contained herein illustrate the standard usage and operations of the Products. The peripheral conditions must be taken into account when designing circuits for mass production.

Great care was taken in ensuring the accuracy of the information specified in this document. However, should you incur any damage arising from any inaccuracy or misprint of such information, ROHM shall bear no responsibility for such damage.

The technical information specified herein is intended only to show the typical functions of and examples of application circuits for the Products. ROHM does not grant you, explicitly or implicitly, any license to use or exercise intellectual property or other rights held by ROHM and other parties. ROHM shall bear no responsibility whatsoever for any dispute arising from the use of such technical information.

The Products specified in this document are intended to be used with general-use electronic equipment or devices (such as audio visual equipment, office-automation equipment, communication devices, electronic appliances and amusement devices).

The Products are not designed to be radiation tolerant.

While ROHM always makes efforts to enhance the quality and reliability of its Products, a Product may fail or malfunction for a variety of reasons.

Please be sure to implement in your equipment using the Products safety measures to guard against the possibility of physical injury, fire or any other damage caused in the event of the failure of any Product, such as derating, redundancy, fire control and fail-safe designs. ROHM shall bear no responsibility whatsoever for your use of any Product outside of the prescribed scope or not in accordance with the instruction manual.

The Products are not designed or manufactured to be used with any equipment, device or system which requires an extremely high level of reliability the failure or malfunction of which may result in a direct threat to human life or create a risk of human injury (such as a medical instrument, transportation equipment, aerospace machinery, nuclear-reactor controller, fuel-controller or other safety device). ROHM shall bear no responsibility in any way for use of any of the Products for the above special purposes. If a Product is intended to be used for any such special purpose, please contact a ROHM sales representative before purchasing.

If you intend to export or ship overseas any Product or technology specified herein that may be controlled under the Foreign Exchange and the Foreign Trade Law, you will be required to obtain a license or permit under the Law.

Thank you for your accessing to ROHM product informations.

More detail product informations and catalogs are available, please contact your nearest sales office.

ROHM Customer Support System

THE AMERICAS / EUROPE / ASIA / JAPAN

www.rohm.com

Contact us : webmaster@rohm.co.jp

Copyright © 2009 ROHM Co.,Ltd.

ROHM Co., Ltd. 21 Saiin Mizosaki-cho, Ukyo-ku, Kyoto 615-8585, Japan

TEL:+81-75-311-2121 FAX:+81-75-315-0172

