Frequency Synthesizer

KSN-2175A-119+

50Ω 2114 to 2175 MHz

The Big Deal

- · Low phase noise and spurious
- · Robust design and construction
- Small size 0.80" x 0.58" x 0.15"



CASE STYLE: DK1042

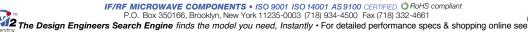
Product Overview

The KSN-2175A-119+ is a Frequency Synthesizer, designed to operate from 2114 to 2175 MHz for W-CDMA application. The KSN-2175A-119+ is packaged in a metal case (size of 0.80" x 0.58" x 0.15") to shield against unwanted signals and noise.

Key Features

Feature	Advantages
Low phase noise and spurious: • Phase Noise: -108 dBc/Hz typ. @ 10 kHz offset • Comparison Spurious: -94 dBc typ. • Reference Spurious: -105 dBc typ.	Low phase noise and spurious improve system EVM (Error Vector Magnitude).
Robust design and construction	To enhance the robustness of KSN-2175A-119+, each internal component is secured to the substrate with chip bonder, thereby eliminating the risk of tombstoning during subsequent solder reflow operations by the customer.
Small size, 0.80" x 0.58" x 0.15"	The small size enables the KSN-2175A-119+ to be used in compact designs.







Frequency Synthesizer

KSN-2175A-119+

 50Ω 2114 to 2175 MHz

Features

- Integrated VCO + PLL
- Low phase noise and spurious
- · Robust design and construction
- Low operating voltage (VCC VCO=+5V, VCC PLL=+3.3V)
- Small size 0.80" x 0.58" x 0.15"



CASE STYLE: DK1042 PRICE: \$29.95 ea. QTY (1-9)

+ RoHS compliant in accordance with EU Directive (2002/95/EC)

The +Suffix has been added in order to identify RoHS Compliance. See our web site for RoHS Compliance methodologies and qualifications.

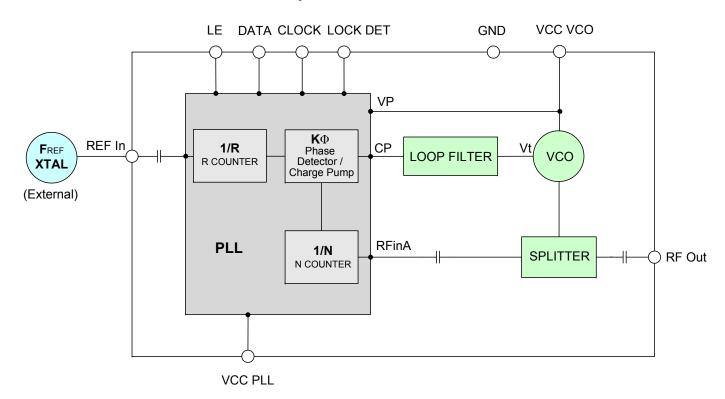
Applications

W-CDMA

General Description

The KSN-2175A-119+ is a Frequency Synthesizer, designed to operate from 2114 to 2175 MHz for W-CDMA application. The KSN-2175A-119+ is packaged in a metal case (size of 0.80" x 0.58" x 0.15") to shield against unwanted signals and noise. To enhance the robustness of KSN-2175A-119+, each internal component is secured to the substrate with chip bonder, thereby eliminating the risk of tombstoning during subsequent solder reflow operations by the customer.

Simplified Schematic





IF/RF MICROWAVE COMPONENTS • ISO 9001 ISO 14001 AS 9100 CERTIFIED © ROHS compliant
P.O. Box 350166, Brooklyn, New York 11235-0003 (718) 934-4500 Fax (718) 332-4661
The Design Engineers Search Engine finds the model you need, Instantly • For detailed performance specs & shopping online see



REV. OR M126018 EDR-8704/1F1 KSN-2175A-119+ Category-A1 RAV 100321 Page 2 of 11

Electrical Specifications (over operating temperature -40°C to +85°C)

Parameters		Test Conditions	Min.	Тур.	Max.	Units	
Frequency Range		-	2114	-	2175	MHz	
Step Size		-	-	200	-	kHz	
Settling Time		Within ± 1 kHz	-	30	-	mSec	
Output Power		-	+1	+3	+5	dBm	
		@ 100 Hz offset	-	-62	-		
		@ 1 kHz offset	-	-80	-74		
SSB Phase Noise		@ 10 kHz offset	-	-108	-103	dBc/Hz	
		@ 100 kHz offset	-	-130	-125	1	
		@ 1 MHz offset	-	-150	-144	1	
Reference Spurious Suppress	sion	Ref. Freq. 26 MHz	-	-105	-86		
Comparison Spurious Suppre	ession	Step Size 200 kHz	-	-94	-80	40.	
Non - Harmonic Spurious Sur	pression	-	-	-90	-	dBc	
Harmonic Suppression		-	-	-26	-20		
VCO Supply Voltage		+5.00	+4.75	+5.00	+5.25	V	
PLL Supply Voltage		+3.30	+3.15	+3.30	+3.45	7 v	
VCO Supply Current		-	-	48	54	4	
PLL Supply Current		-	-	8	14	mA mA	
	Frequency	26 (square wave)	-	26	-	MHz	
Reference Input	Amplitude	1	-	1	-	V _{P-P}	
(External)	Input impedance	-	-	100	-	ΚΩ	
	Phase Noise @ 1 kHz offset	-	-	-135	-	dBc/Hz	
RF Output port Impedance		-	-	50	-	Ω	
lanut Lagia Laval	Input high voltage	-	2.80	-	-	V	
Input Logic Level	Input low voltage	-	-	-	0.60	V	
District Look Datast	Locked	-	2.75	-	3.45	V	
Digital Lock Detect	Unlocked	-	-	-	0.40	V	
Frequency Synthesizer PLL	-	ADF4118					
PLL Programming		-	3-wire seria	3-wire serial 3.3V CMOS			
	F_Register	-	(MSB) X0X	(MSB) X0XXX00000X0010010010 (LSB)			
Register Map @ 2175 MHz	N_Register	-	(MSB) 100001010100111101101 (LSB)				
	R_Register	-	(MSB) XXX	(XX00000010	00001000 (LSB)	

Absolute Maximum Ratings

9	
Parameters	Ratings
VCO Supply Voltage	6V
PLL Supply Voltage	6V
VCO Supply Voltage to PLL Supply Voltage	-0.3V to +5.5V
Reference Frequency Voltage	-0.3Vmin, VCC PLL +0.3Vmax
Data, Clock, LE Levels	-0.3Vmin, VCC PLL +0.3Vmax
Operating Temperature	-40°C to +85°C
Storage Temperature	-55°C to +100°C

Permanent damage may occur if any of these limits are exceeded



IF/RF MICROWAVE COMPONENTS • ISO 9001 ISO 14001 AS 9100 CERTIFIED ₺ RoHS compliant P.O. Box 350166, Brooklyn, New York 11235-0003 (718) 934-4500 Fax (718) 332-4661



Typical Performance Data

FREQUENCY	POWER OUTPUT			VCO CURRENT			PLL CURENT		
(MHz)		(dBm)		(mA)			(mA)		
	-45°C	+25°C	+85°C	-45°C	+25°C	+85°C	-45°C	+25°C	+85°C
2114	3.33	3.31	3.33	45.30	47.31	48.88	6.05	7.56	8.99
2115	3.27	3.30	3.32	45.32	47.32	48.89	6.05	7.56	9.00
2125	3.18	3.21	3.18	45.36	47.36	48.93	6.07	7.55	8.98
2135	3.17	3.18	3.08	45.41	47.41	48.96	6.06	7.58	9.01
2145	3.30	3.23	3.09	45.45	47.44	48.98	6.08	7.56	9.00
2155	3.47	3.36	3.21	45.48	47.46	49.00	6.07	7.59	9.03
2165	3.61	3.49	3.39	45.51	47.48	49.01	6.06	7.58	9.01
2175	3.65	3.59	3.53	45.52	47.50	49.02	6.09	7.60	9.04

FREQUENCY		HARMONICS (dBc)					
(MHz)	F2 F3						
	-45°C	+25°C	+85°C	-45°C	+25°C	+85°C	
2114	-43.13	-41.60	-35.01	-24.14	-25.27	-27.08	
2115	-44.82	-41.61	-34.96	-24.99	-25.36	-27.14	
2125	-46.28	-40.26	-34.03	-25.34	-26.33	-28.04	
2135	-43.62	-38.34	-32.94	-24.23	-26.16	-27.91	
2145	-42.00	-38.06	-32.56	-25.07	-25.83	-27.43	
2155	-40.22	-39.81	-33.63	-25.76	-26.67	-28.04	
2165	-39.61	-41.54	-34.88	-24.62	-26.71	-28.46	
2175	-39.58	-41.98	-34.96	-24.22	-25.86	-27.80	



FREQUENCY (MHz)	PHASE NOISE (dBc/Hz) @OFFSETS +25°C							
(=)	100Hz	1kHz	10kHz	100kHz	1MHz			
2114	-58.11	-81.38	-108.91	-129.84	-149.98			
2115	-57.41	-81.26	-108.52	-129.98	-149.69			
2125	-58.18	-80.59	-108.87	-129.86	-149.77			
2135	-59.16	-81.21	-108.65	-129.88	-149.55			
2145	-59.36	-80.68	-108.27	-129.91	-149.58			
2155	-58.49	-79.79	-108.30	-129.77	-148.35			
2165	-59.50	-78.97	-108.06	-129.59	-149.64			
2175	-59.69	-78.97	-107.98	-129.65	-149.72			

FREQUENCY	PHASE NOISE (dBc/Hz) @OFFSETS								
(MHz)	-45°C								
, ,	100Hz	1kHz	10kHz	100kHz	1MHz				
2114	-63.08	-82.13	-109.39	-131.08	-150.78				
2115	-61.72	-81.69	-109.38	-130.77	-150.86				
2125	-62.96	-81.71	-109.35	-130.82	-150.44				
2135	-62.79	-81.55	-109.10	-130.95	-151.52				
2145	-63.03	-80.45	-109.15	-130.71	-150.71				
2155	-62.76	-81.00	-108.74	-130.88	-151.15				
2165	-63.67	-80.14	-108.64	-130.81	-150.81				
2175	-62.74	-79.14	-108.53	-130.82	-150.82				

FREQUENCY	PHASE NOISE (dBc/Hz) @OFFSETS									
(MHz)		+85°C								
, ,	100Hz	1kHz	10kHz	100kHz	1MHz					
2114	-58.23	-79.59	-107.45	-128.75	-148.53					
2115	-60.91	-79.92	-107.57	-128.65	-148.40					
2125	-59.56	-79.14	-107.17	-128.73	-148.76					
2135	-58.73	-77.56	-106.88	-128.64	-148.90					
2145	-58.48	-79.05	-107.04	-128.36	-148.89					
2155	-57.19	-78.88	-106.45	-128.33	-147.62					
2165	-57.69	-78.61	-106.50	-128.24	-148.50					
2175	-61.37	-77.05	-106.06	-128.12	-147.94					



COMPARISON SPURIOUS ORDER	COMPARISON SPURIOUS @Fcarrier 2114MHz+(n*Fcomparison) (dBc) note 1		COMPARISON SPURIOUS @ Fcarrier 2144MHz+(n*Fcomparison) (dBc) note 1			COMPARISON SPURIOUS @ Fcarrier 2175MHz+(n*Fcomparison) (dBc) note 1			
n	-45°C	+25°C	+85°C	-45°C	+25°C	+85°C	-45°C	+25°C	+85°C
-5	-116.99	-119.30	-120.46	-115.23	-119.74	-114.47	-119.57	-114.02	-115.71
-4	-116.60	-110.76	-114.29	-112.82	-117.11	-116.39	-118.26	-117.15	-114.83
-3	-112.58	-107.37	-111.59	-113.54	-113.84	-114.90	-114.49	-111.56	-113.70
-2	-105.65	-102.65	-107.30	-106.35	-104.62	-105.02	-104.45	-107.78	-108.24
-1	-92.63	-96.44	-89.53	-97.73	-97.08	-95.79	-93.73	-90.90	-91.99
o ^{note 2}	-	-	-	-	-	-	-	-	-
+1	-97.60	-91.35	-90.29	-91.97	-94.85	-97.59	-91.92	-93.07	-94.94
+2	-108.67	-108.45	-107.60	-102.82	-102.42	-108.05	-107.50	-108.37	-101.48
+3	-113.13	-113.74	-113.33	-113.65	-113.11	-113.75	-110.90	-112.47	-111.48
+4	-115.81	-111.17	-110.31	-111.09	-116.82	-115.05	-112.40	-114.31	-111.89
+5	-118.16	-115.81	-115.22	-119.80	-110.74	-116.24	-117.10	-116.51	-118.37

Note 1: Comparison frequency 200 kHz

Note 2: All spurs are referenced to carrier signal (n=0).

REFERENCE SPURIOUS ORDER	REFERENCE SPURIOUS @ Fcarrier 2114MHz+(n*Freference) (dBc) note 3			REFERENCE SPURIOUS @Fcarrier 2144MHz+(n*Freference) (dBc) note 3			REFERENCE SPURIOUS @ Fcarrier 2175MHz+(n*Freference) (dBc) note 3		
n	-45°C	+25°C	+85°C	-45°C	+25°C	+85°C	-45°C	+25°C	+85°C
-5	-120.84	-121.18	-125.83	-127.66	-126.82	-124.91	-123.48	-122.12	-128.90
-4	-122.94	-123.69	-127.09	-125.12	-126.85	-124.97	-125.18	-127.42	-124.34
-3	-123.66	-120.99	-125.14	-127.39	-124.74	-127.72	-128.28	-123.89	-125.22
-2	-112.45	-111.64	-111.59	-106.76	-107.30	-107.25	-114.68	-113.13	-112.16
-1	-104.36	-104.43	-104.34	-107.19	-107.71	-108.74	-103.26	-103.83	-104.93
o ^{note 4}	-	-	-	-	-	-	-	-	-
+1	-107.03	-105.47	-103.40	-102.42	-101.49	-100.69	-105.91	-103.54	-101.98
+2	-107.81	-108.13	-109.15	-110.50	-114.03	-115.18	-105.83	-107.60	-108.02
+3	-128.85	-128.34	-123.74	-123.53	-123.36	-124.17	-126.28	-125.06	-124.90
+4	-122.62	-127.19	-120.65	-127.71	-121.70	-124.68	-124.42	-124.97	-124.41
+5	-125.54	-126.37	-127.99	-120.55	-126.85	-123.20	-118.99	-125.44	-128.08

Note 3: Reference frequency 26 MHz

Note 4: All spurs are referenced to carrier signal (n=0).

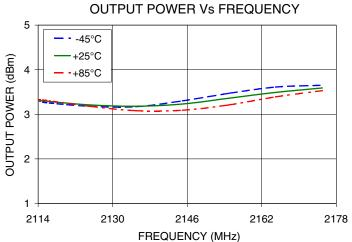


IF/RF MICROWAVE COMPONENTS • ISO 9001 ISO 14001 AS 9100 CERTIFIED O RoHS compliant
P.O. Box 350166, Brooklyn, New York 11235-0003 (718) 934-4500 Fax (718) 332-4661

The Design Engineers Search Engine finds the model you need, Instantly • For detailed performance specs & shopping online see

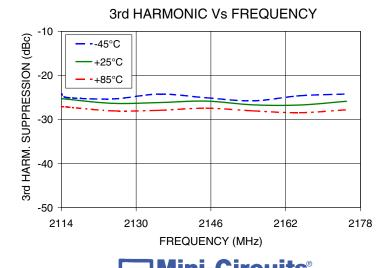


Typical Performance Curves



2nd HARMONIC Vs FREQUENCY -10 --45°C -+25°C --+85°C ---85°C ---10 --20 ---10 --25°C ---10 --25°C ---10 --25°C ---10 --25°C ---10 --25°C ---10 --25°C ---10 ---10 ---25°C ---10

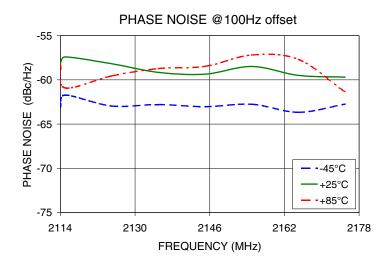
FREQUENCY (MHz)

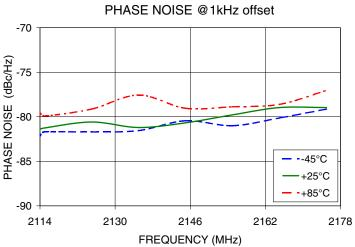


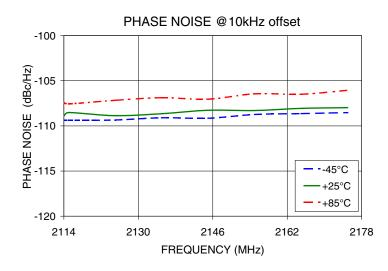
IF/RF MICROWAVE COMPONENTS • ISO 9001 ISO 14001 AS 9100 CERTIFIED O ROHS compliant P.O. Box 350166, Brooklyn, New York 11235-0003 (718) 934-4500 Fax (718) 332-4661

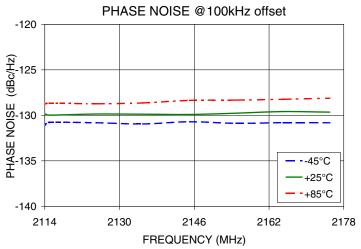
P.O. Box 350166, Brooklyn, New York 11235-0003 (718) 934-4500 Fax (718) 332-4661

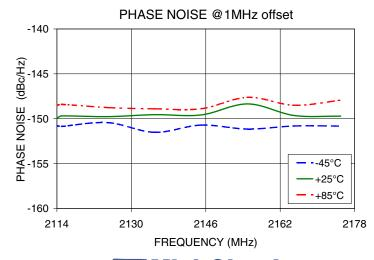
The Design Engineers Search Engine finds the model you need, Instantly • For detailed performance specs & shopping online see











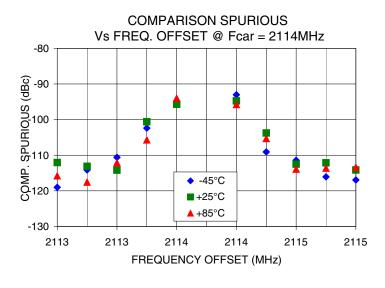
Mini-Circuits

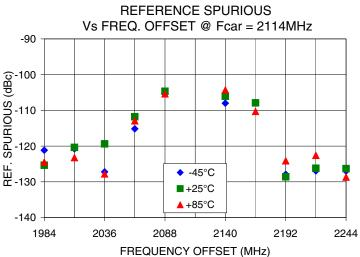
IF/RF MICROWAVE COMPONENTS • ISO 9001 ISO 14001 AS 9100 CERTIFIED ₺ RoHS compliant P.O. Box 350166, Brooklyn, New York 11235-0003 (718) 934-4500 Fax (718) 332-4661

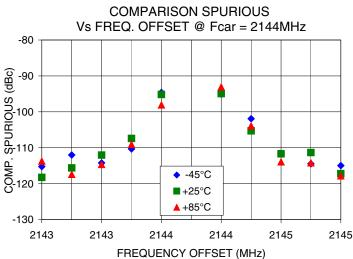
F.O. Box 3501166, Brooklyn, New York 11235-00003 (716) 9394-49000 Fax (716) 9325-40001

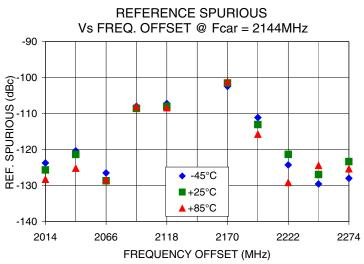
The Design Engineers Search Engine finds the model you need, Instantly • For detailed performance specs & shopping online see

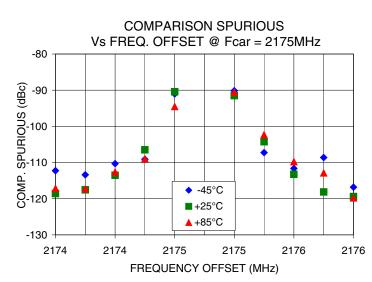


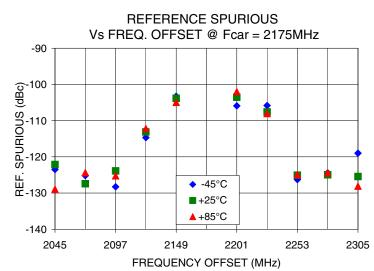












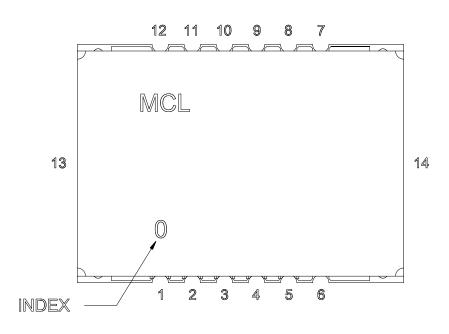
Mini-Circuits

IF/RF MICROWAVE COMPONENTS • ISO 9001 ISO 14001 AS 9100 CERTIFIED ₺ RoHS compliant P.O. Box 350166, Brooklyn, New York 11235-0003 (718) 934-4500 Fax (718) 332-4661

P.O. Box 350166, Brooklyn, New York 11235-0003 (718) 934-4500 Fax (718) 332-4661

The Design Engineers Search Engine finds the model you need, Instantly • For detailed performance specs & shopping online see

Pin Configuration

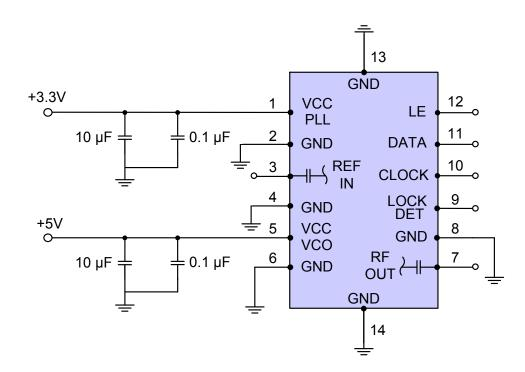


Pin Connection

Pin Number	Function
1	VCC PLL
2	GND
3	REF IN
4	GND
5	VCC VCO
6	GND
7	RF OUT
8	GND
9	LOCK DET
10	CLOCK
11	DATA
12	LE
13	GND
14	GND

Recommended Application Circuit

Note: REF IN and RF OUT ports are internally AC coupled.



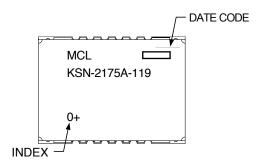


IF/RF MICROWAVE COMPONENTS • ISO 9001 ISO 14001 AS 9100 CERTIFIED O ROHS compliant
P.O. Box 350166, Brooklyn, New York 11235-0003 (718) 934-4500 Fax (718) 332-4661

The Design Engineers Search Engine finds the model you need, Instantly • For detailed performance specs & shopping online see



Device Marking



Additional Detailed Technical Information

Additional information is available on our web site. To access this information enter the model number on our web site home page.

Case Style: DK1042

Tape & Reel: TR-F28

Suggested Layout for PCB Design: PL-249

Evaluation Board: TB-567-1+

Environment Ratings: ENV03T2

