

# LUXEON® Flash Module

#### Introduction

LUXEON® Flash is a family of ultra-compact light sources specifically designed and tested for use as a camera flash in space-constrained, portable digital imaging applications. The LUXEON Flash products are based on proven LUXEON technology and provide the highest levels of light output available for a solid state light source. The uniquely bright source density characteristics of the LUXEON Flash products will provide greater amounts of light where needed, enabling higher resolution pictures to be taken in lower level ambient light environments at greater distances. Camera cell phones, digital still cameras and PDAs can all incorporate LUXEON Flash into sleek designs while maintaining high levels of light output.



# PHILIPS

#### **Features**

- Highest illuminance per LED on the market
- Very small emitter size
- Integrated lens for optimal radiation patterns for Camera Flash
- Integrated Thermal Solution
- Rear or Side Mountable
- Surface Mountable

#### **Benefits**

- High lux and long distances (3m)
- Enables higher resolution pictures in darker environments
- Small emitter size allows for smaller overall package size
- Flexible Integration Options Suitable for Multiple Designs

#### **Typical Applications**

- Wireless camera-phones
- Digital still cameras

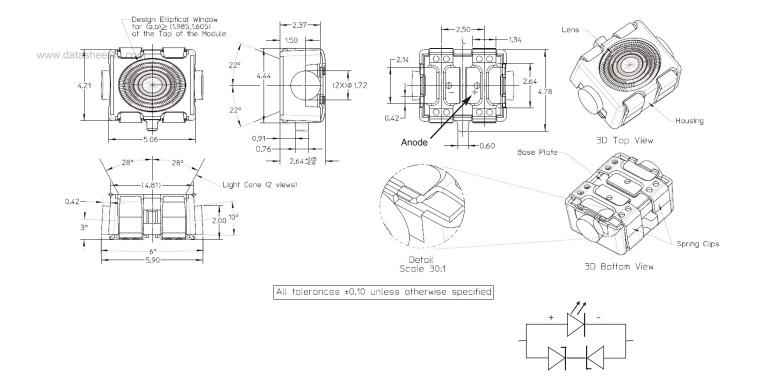


## **Table of Contents**

Mechanical Dimensions	3
Electrical and Optical Characteristics, $T_J = 25^{\circ}C$	4
www.daTypicalaForward Voltage (V <sub>F</sub> ) vs. Drive Current (I <sub>F</sub> ), $T_J = 25^{\circ}C$	5
Absolute Maximum Ratings	5
Typical Wavelength Characteristics, $T_J = 25^{\circ}C$	6
Derating Curves	7
Typical Change in Color	8
Solder Pad Design	9
Reel Packaging (LXCL-PWM1)	.10

### **Mechanical Dimensions**

LXCL-PWM1



Notes:

- 1. Drawings not to scale.
- 3. All dimensions are in millimeters.
- 4. Measurements without tolerances are for reference only .

	Table 1.						
	Part Number	Current (mA) Parameter		Min.	Тур.	Max.	Units
			Illuminance (at 1m distance)	28	45		lux
			Forward Voltage	3.2	3.8	4.8	V
	LXCL-PWM1	1000	Color Temperature	5000	7000	10000	K
www.da	tasheet4u.com		Dynamic Resistance <sup>7</sup>		0.2		Ω
			Temp Coefficient of Forward Voltage7		-2.0		mV/°C
			Thermal Resistance, Junction to Case7		10		°C/W



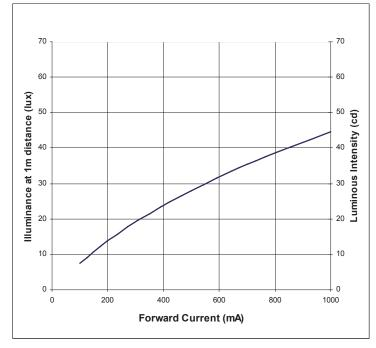
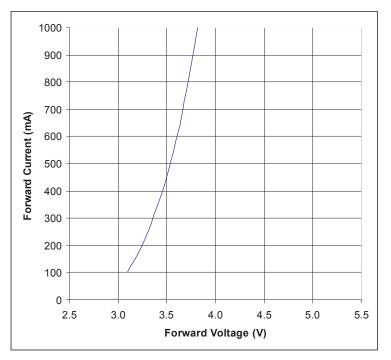


Figure 1. Axial Intensity (cd) and Illuminance (lux) vs. Drive Current,  $T_J = 25^{\circ}C$ 

Notes for Table 1 & Figure 1:

- 1. Minimum illuminance performance guaranteed within published operating conditions. Philips Lumileds maintains a tolerance of 10% on illuminance measurements.
- 2. LUXEON types with even higher luminous flux levels will become available in the future. Please consult your Philips Lumileds Authorized Distributor or Philips Lumileds sales representative for more information.
- 3. Philips Lumileds maintains a tolerance of ±0.06V on forward voltage measurements.
- 4. All values assume a junction temperature  $T_J$  of 25°C.
- 5. For flash modes, it is recommended that the drive current be as high as possible (up to 1000 mA) for optimal results.
- 6. Dynamic resistance is the inverse of the slope in linear forward voltage model for LEDs.
- 7. Measured between  $25^{\circ}C \le T_J \le 110^{\circ}C$  at I<sub>F</sub> = 1000mA.

# Typical Forward Voltage (V<sub>F</sub>) vs. Drive Current (I<sub>F</sub>), $T_J = 25^{\circ}C$



www.datasheet4u.com

Figure 2. Typical Forward Voltage (V<sub>F</sub>) vs. Drive Current (I<sub>F</sub>),  $T_J = 25^{\circ}C$ 

#### **Absolute Maximum Ratings**

Table 2.					
Parameter	Value				
Max DC Operating Current (mA)	200				
Peak Pulsed Forward Current (mA)	1000				
ESD Sensitivity <sup>[1]</sup> (volts HBM)	2000				
LED Junction Temperature (°C) [2]	135				
Storage Temperature (°C)	-40 to +120				
Reflow Soldering Temperature (°C)	260 for 5 seconds max				
Ambient Operating Temperature (°C)	-40 to +85				
Moisture Sensitivity Level (JEDEC-STD-020C)	1 - Unlimited floor life (out of bag) at factory ambient				

Notes for Table 2:

1. LUXEON Flash Modules are not designed to be driven in reverse bias. Philips Lumileds does not guarantee at reverse bias conditions.

2. Tested in continuous drive mode.

Typical Wavelength Characteristics, T<sub>J</sub> = 25°C

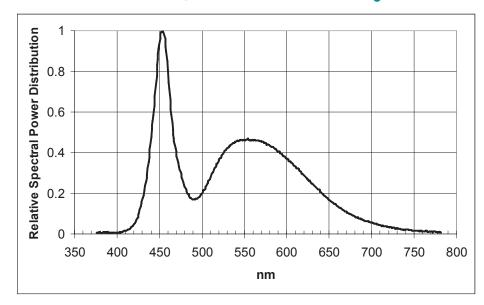


Figure 3. White Color Spectrum of Typical CCT Part, Integrated Measurement.

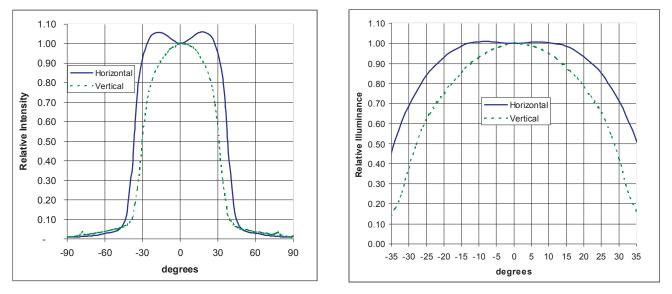


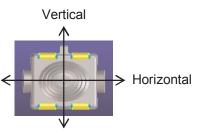
Figure 4. Typical Intensity Distribution.



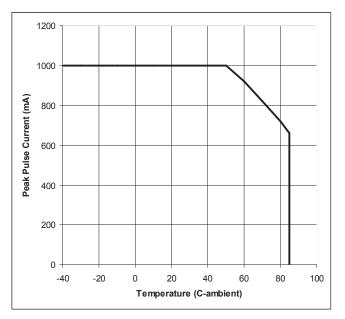
Notes for Figures 3, 4 and 5:

www.datasheet4u.com

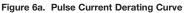
- 1. Illuminance, measured in lux (lumens/m<sup>2</sup>), drives the response of camera module.
- 2. Field of view (FOV) for typical camera module is 56 x 44 degrees .

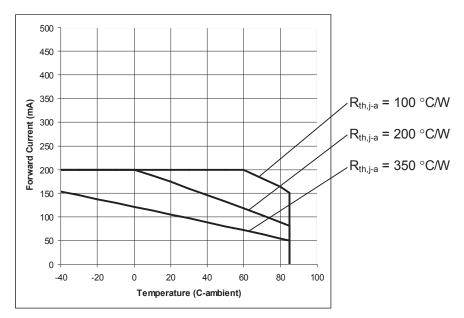


## **Derating Curves**



Pulse time < 300 msec

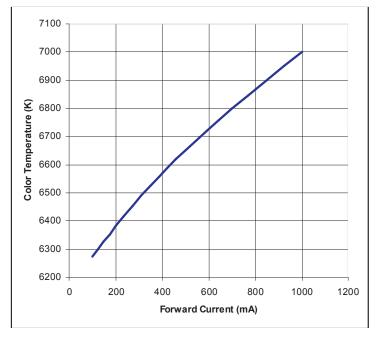






www.datasheet4u.com

# **Typical Change in Color**



www.datasheet4u.com



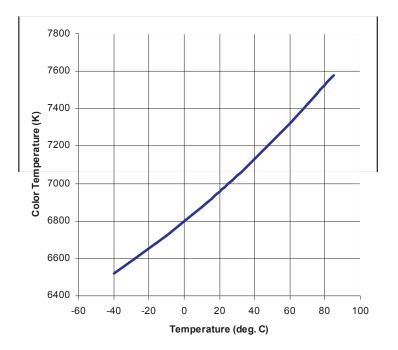


Figure 8. Typical Change in Color vs. Change in Temperature.

Note: Tests performed in pulse mode.

# Solder Pad Design

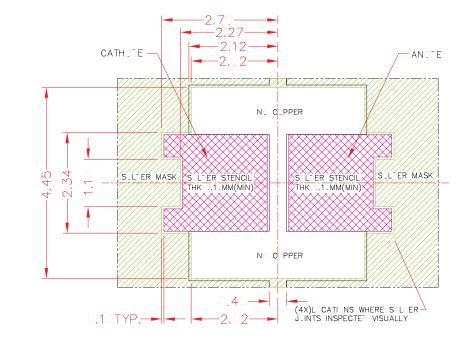



Figure 9. Recommended Solder Pad Design.

Notes for Figure 9:

www.datasheet4u.com

- 1. All dimensions are in MM.
- 2. Tolerance +/-0.05MM.



**Relative Part Orientation** 

Reel Packaging (LXCL-PWM1)

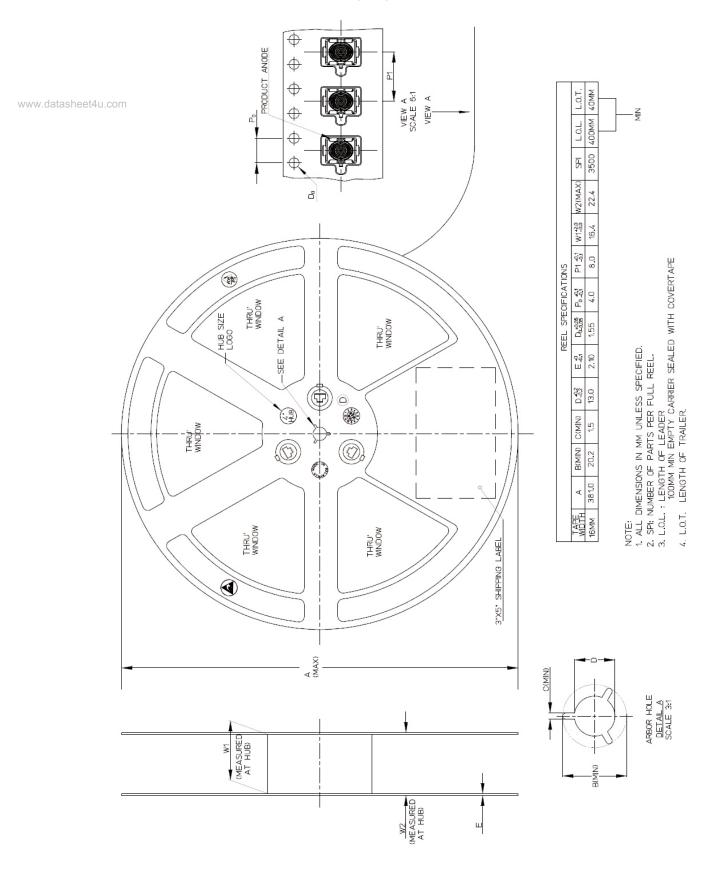


Figure 10. Reel dimensions and orientation.

# PHILIPS

LUMILEDS

www.datasheet4u.com

#### Company Information

LUXEON<sup>®</sup>, SuperFlux and SnapLED are developed, manufactured and marketed by Philips Lumileds Lighting Company. Philips Lumileds is a world-class supplier of Light Emitting Diodes (LEDs) producing billions of LEDs annually. Philips Lumileds is a fully integrated supplier, producing core LED material in all three base colors (Red, Green, Blue) and White. Philips Lumileds has R&D centers in San Jose, California and in The Netherlands and production capabilities in San Jose and Penang, Malaysia. Founded in 1999, Philips Lumileds is the high-flux LED technology leader and is dedicated to bridging the gap between solid-state LED technology and the lighting world. Philips Lumileds technology, LEDs and systems are enabling new applications and markets in the lighting world.

Philips Lumileds may make process or materials changes affecting the performance or other characteristics of our products. These products supplied after such changes will continue to meet published specifications, but may not be identical to products supplied as samples or under prior orders.



WWW.LUXEON.COM

FOR TECHNICAL ASSISTANCE OR THE LOCATION OF YOUR NEAREST SALES OFFICE CONTACT ANY OF THE FOLLOWING:

North America: + 1 888 589 3662 or Askluxeon@futureelectronics.com

EUROPE: 00 800 443 88 873 or

ASIA: 800 5864 5337 or LUMILEDS.ASIA@FUTUREELECTRONICS.COM

LUXEON.EUROPE@FUTUREELECTRONICS.COM

©2006 Philips Lumileds Lighting Company. All rights reserved. Product specifications are subject to change without notice. Luxeon is a registered trademark of the Philips Lumileds Lighting Company in the United States and other countries.