POWERTAP™ II SWITCHMODE™ Power Rectifier

... using the Schottky Barrier principle with a platinum barrier metal. These state–of–the–art devices have the following features:

Features:

- Dual Diode Construction May be Paralleled for Higher Current Output
- Guardring for Stress Protection
- Low Forward Voltage Drop
- 150°C Operating Junction Temperature
- Recyclable Epoxy
- Guaranteed Reverse Avalanche Energy Capability
- Improved Mechanical Ratings

MAXIMUM RATINGS

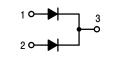
Rating	Symbol	Value	Unit	
Peak Repetitive Reverse Voltage Working Peak Reverse Voltage DC Blocking Voltage	V _{RRM} V _{RWM} V _R	45	V	
Average Rectified Forward Current (At Rated V_R , $T_C = 100^{\circ}C$) Per Leg Per Device	I _{F(AV)}	200 400	A	
Peak Repetitive Forward Current (At Rated V _R , Square Wave, 20 kHz, T _C = 100°C)	I _{FRM}	400	A	
Non–Repetitive Peak Surge Current (Surge Applied at Rated Load Conditions Halfwave, Single Phase, 60 Hz)	I _{FSM}	2500	A	
Peak Repetitive Reverse Current (2.0 μs, 1.0 kHz)	I _{RRM}	2.0	A	
Storage and Operating Case Temperature Range	T _{stg} , T _C	-55 to +150	°C	
Operating Junction Temperature	Τ _J	-55 to +150	°C	
Voltage Rate of Change (Rated V_R)	dv/dt	1000	V/μs	

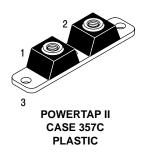


ON Semiconductor"

http://onsemi.com

SCHOTTKY BARRIER RECTIFIER 400 AMPERES 45 VOLTS





MARKING DIAGRAM



B40045L = Device Code YY = Year WW = Work Week

ORDERING INFORMATION

Device	Package	Shipping
MBRP40045CTL	POWERTAP II	25 Units/Tray

THERMAL CHARACTERISTICS

Rating		Symbol	Value	Unit
Thermal Resistance — Junction-to-Case	Per Leg	$R_{ extsf{ heta}JC}$	0.45	°C/W

ELECTRICAL CHARACTERISTICS

Rating		Symbol	Value		Unit
Maximum Instantaneous Forward Voltage (Note 1.)	Per Leg	V _F	T _C = 25°C	T _C = 125°C	V
(I _F = 200 (I _F = 400		0.57 0.73	0.52 0.68		
Maximum Instantaneous Reverse Current (Note 1.)	Per Leg	I _R	T _C = 25°C	T _C = 125°C	mA
(Rated DC Voltage)			10	400	

1. Pulse Test: Pulse Width = 380 $\mu s,$ Duty Cycle \leq 2%.

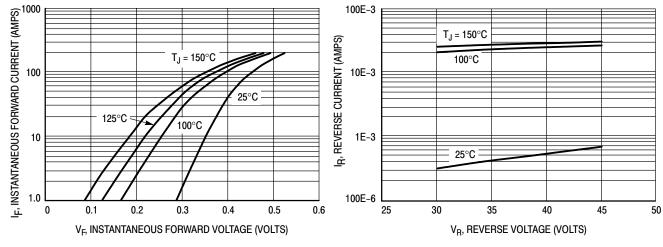
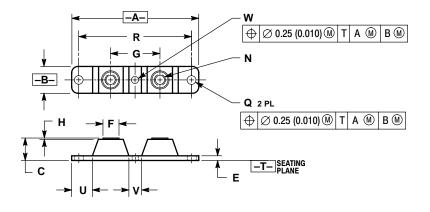


Figure 1. Typical Forward Voltage

Figure 2. Typical Reverse Current

PACKAGE DIMENSIONS

CASE 357C-03 POWERTAP PLASTIC PACKAGE ISSUE E



NOTES: 1. DIMENSIONING AND TOLERANCING PER ANSI Y14.5M, 1982. 2. CONTROLLING DIMENSION: INCH. 3. TERMINAL PENETRATION: 5.97 (0.235) MAXIMUM.

	INC	HES	MILLIMETERS		
DIM	MIN	MAX	MIN	MAX	
Α	3.450	3.635	87.63	92.33	
В	0.700	0.810	17.78	20.57	
C	0.615	0.640	15.63	16.26	
E	0.120	0.130	3.05	3.30	
F	0.435	0.445	11.05	11.30	
G	1.370	1.380	34.80	35.05	
н	0.007	0.030	0.18	0.76	
N	1/4-20UNC-2B		1/4-20UNC-2B		
Q	0.270	0.285	6.86	7.23	
R	31.50 BSC		80.01 BSC		
U	0.600	0.630	15.24	16.00	
V	0.330	0.375	8.39	9.52	
W	0.170	0.190	4.32	4.82	

POWERTAP and SWITCHMODE are trademarks of Semiconductor Components Industries, LLC.

ON Semiconductor and without limitation special, consequential or incidental damages. "Typical" parameters which may be provided in SCILLC data sheets and/or specifications can and do vary in different applications and actual performance may vary over time. All operating parameters, including "Typical" parameters, including vary on the rights of the solution by customer's technical experts. SCILLC foes not convey any license under trights not the rights of others. SCILLC products are not designed, intended, or authorized for use as components in systems intended for surgical implant into the body, or other applications in which the failure of the SCILLC product could create a situation where personal injury or death may occur. Should Buyer purchase or use SCILLC products for any such unintended or unauthorized application, Buyer shall indemnify and hold SCILLC and its officers, employees, subsidiaries, affiliates, and distibutors harmless against all claims, costs, damages, and expenses, and reasonable attorney fees arising out of, directly or indirectly, any claim of personal injury or death associated with such unintended or unauthorized use, even if such claim alleges that SCILLC was negligent regarding the design or manufacture of the part. SCILLC is an Equal Opportunity/Affirmative Action Employer.

PUBLICATION ORDERING INFORMATION

NORTH AMERICA Literature Fulfillment:

Literature Distribution Center for ON Semiconductor P.O. Box 5163, Denver, Colorado 80217 USA Phone: 303–675–2175 or 800–344–3860 Toll Free USA/Canada Fax: 303–675–2176 or 800–344–3867 Toll Free USA/Canada Email: ONlit@hibbertco.com Fax Response Line: 303–675–2167 or 800–344–3810 Toll Free USA/Canada

N. American Technical Support: 800–282–9855 Toll Free USA/Canada

EUROPE: LDC for ON Semiconductor – European Support

- German Phone: (+1) 303–308–7140 (Mon–Fri 2:30pm to 7:00pm CET) Email: ONlit–german@hibbertco.com
- French Phone: (+1) 303–308–7141 (Mon–Fri 2:00pm to 7:00pm CET) Email: ONlit–french@hibbertco.com
- English Phone: (+1) 303–308–7142 (Mon–Fri 12:00pm to 5:00pm GMT) Email: ONlit@hibbertco.com

EUROPEAN TOLL-FREE ACCESS*: 00-800-4422-3781 *Available from Germany, France, Italy, UK, Ireland

CENTRAL/SOUTH AMERICA:

Spanish Phone: 303–308–7143 (Mon–Fri 8:00am to 5:00pm MST) Email: ONlit–spanish@hibbertco.com Toll–Free from Mexico: Dial 01–800–288–2872 for Access –

then Dial 866–297–9322

ASIA/PACIFIC: LDC for ON Semiconductor – Asia Support Phone: 303-675-2121 (Tue–Fri 9:00am to 1:00pm, Hong Kong Time) Toll Free from Hong Kong & Singapore: 001-800-4422-3781 Email: ONlit–asia@hibbertco.com

JAPAN: ON Semiconductor, Japan Customer Focus Center 4–32–1 Nishi–Gotanda, Shinagawa–ku, Tokyo, Japan 141–0031 Phone: 81–3–5740–2700 Email: r14525@onsemi.com

ON Semiconductor Website: http://onsemi.com

For additional information, please contact your local Sales Representative.