

Micro Commercial Components Corp.

Products End of Life Notification

Issue date: Jan-1th-2009

Last Buy Date: N/A

Description and Purpose:

MCC has undergone a review of its core business and products , and determined to discontinue below products:

Discontinued Devices	Possible Replacements	
MBRX0520	B5817WS	
MBRX0530	B5818WS	
MBRX0540	B5819WS	
MBRX0560	Under Development	





Micro Commercial Components

Micro Commercial Components 20736 Marilla Street Chatsworth

CA 91311

Phone: (818) 701-4933 Fax: (818) 701-4939

MBRX0520 THRU MBRX0560

0.5 Amp Schottky Rectifier 20 to 60 Volts

Features

- Lead Free Finish/RoHS Compliant ("P" Suffix designates RoHS Compliant. See ordering information)
- Extremely Low Thermal Resistance
- For Surface Mount Application and High Current Capability
- Higher Temp Soldering: 260°C for 10 Seconds At Terminals
- Case Material: Molded Plastic. UL Flammability Classification Rating 94V-0 and MSL Rating 1

Maximum Ratings

Operating Temperature: -55°C to +125°C

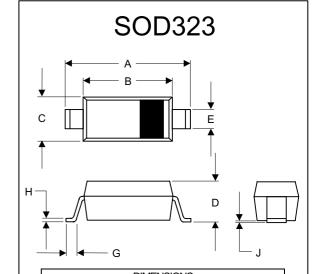
Storage Temperature: -55°C to +150°C

Maximum Thermal Resistance: 5°C/W Junction to Lead

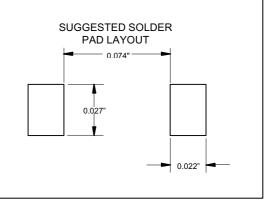
MCC Catalog Number	Device Marking	Maximum Recurrent Peak Reverse Voltage	Maximum RMS Voltage	Maximum DC Blocking Voltage
MBRX0520	2	20V	14V	20V
MBRX0530	3	30V	21V	30V
MBRX0540	4	40V	28V	40V
MBRX0560	6	60V	42V	60V

Electrical Characteristics @ 25°C Unless Otherwise Specified

Average Forward Current	I _{F(AV)}	0.5A	T _J =90°C
Peak Forward Surge Current	I _{FSM}	5A	8.3ms half sine
Maximum Instantaneous Forward Voltage MBRX0520 MBRX0530 MBRX0540 MBRX0560	V _F	0.45V 0.55V 0.55V 0.70V	I _{FM} =0.5A T _J =25°C
Maximum DC Reverse Current At Rated DC Blocking Voltage	I _R	0.3mA	T _A =25°C
Typical Junction Capacitance	CJ	30pF	Measured at 1.0MHz, V _R =4.0V
Power Dissipation	P _D	250mW	



	DIMENSIONS				
DIM	INCHES		N	1M	NOTE
	MIN	MAX	MIN	MAX	
Α	.090	.113	2.30	2.88	
В	.063	.071	1.60	1.80	
С	.045	.053	1.15	1.35	
D	.031	.049	0.80	1.24	
Е	.010	.016	0.25	0.40	
G	.004	.018	0.10	0.45	
Н	.004	.010	0.10	0.25	
J		.006		0.15	



MBRX0520 thru MBRX0560



Figure 1 Typical Forward Characteristics

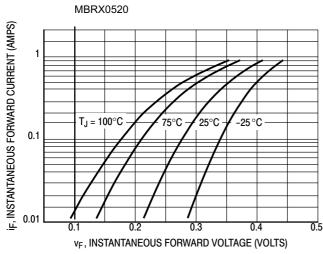


Figure 3 Typical Forward Characteristics

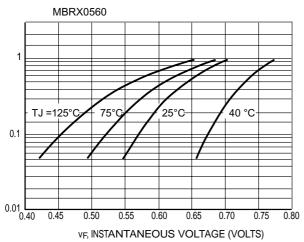


Figure 4 Junction Capacitance

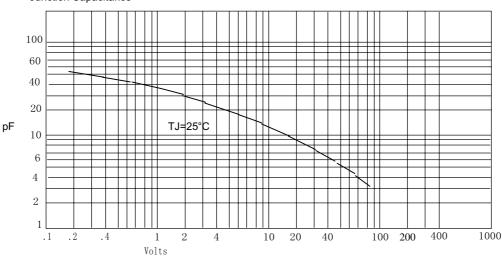
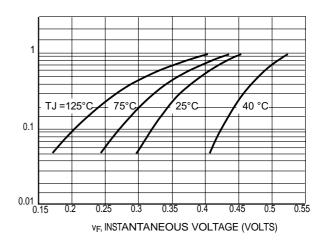


Figure 2 Typical Forward Characteristics MBRX0530~MBRX0540

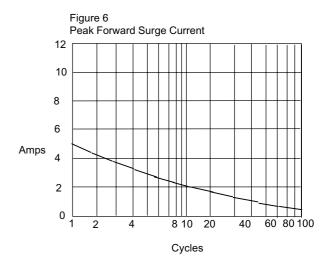




MBRX0520 thru MBRX0560

Figure 5 Forward Derating Curve 1.2 1.0 .8 .6 Amps .4 Single Phase, Half Wave 60Hz Resistive or Inductive 50 75 100 125 150 175 ٥С

Average Forward Rectified Current - Amperes/ersus Ambient Temperature -°C



Peak Forward Surge Current - Amperesversus Number Of Cycles At 60Hz - Cycles



Ordering Information

Device	Packing
(Part Number)-TP	Tape&Reel3Kpcs/Reel

IMPORTANT NOTICE

Micro Commercial Components Corp . reserves the right to make changes without further notice to any product herein to make corrections, modifications, enhancements, improvements, or other changes. *Micro Commercial Components Corp* . does not assume any liability arising out of the application or use of any product described herein; neither does it convey any license under its patent rights ,nor the rights of others. The user of products in such applications shall assume all risks of such use and will agree to hold *Micro Commercial Components Corp* . and all the companies whose products are represented on our website, harmless against all damages.

APPLICATIONS DISCLAIMER

Products offer by *Micro Commercial Components Corp* . are not intended for use in Medical, Aerospace or Military Applications.