


Vishay General Semiconductor

Trench MOS Barrier Schottky Rectifier for PV Solar Cell Bypass Protection

Ultra Low $V_F = 0.33 \text{ V}$ at $I_F = 5 \text{ A}$

TMBS[®] TO-263AB



PRIMARY CHARACTERISTCS			
I _{F(DC)}	20 A		
V_{RRM}	45 V		
I _{FSM}	160 A		
V_F at $I_F = 20 A$	0.51 V		
T _{OP} max. (AC mode)	150 °C		
T _J max. (DC forward current)	200 °C		

FEATURES





• Low forward voltage drop, low power losses

(e3)

High efficiency operation

 Meets MSL level 1, per J-STD-020, LF maximum peak of 245 °C

ROHS

Compliant to RoHS Directive 2011/65/EU

TYPICAL APPLICATIONS

For use in solar cell junction box as a bypass diode for protection, using DC forward current without reverse bias.

MECHANICAL DATA

Case: TO-263AB

Molding compound meets UL 94 V-0 flammability rating Base P/N-E3 - RoHS compliant, commercial grade

Terminals: Matte tin plated leads, solderable per

J-STD-002 and JESD 22-B102

E3 suffix meets JESD 201 class 1A whisker test

Polarity: As marked

Mounting Torque: 10 in-lbs maximum

MAXIMUM RATINGS (T _A = 25 °C unless otherwise noted)					
PARAMETER	SYMBOL	VBT2045BP	UNIT		
Maximum repetitive peak reverse voltage	V_{RRM}	45	V		
Maximum DC forward bypassing current (fig. 1)	I _{F(DC)} (1)	20	А		
Peak forward surge current 8.3 ms single half sine-wave superimposed on rated load	I _{FSM}	160	А		
Operating junction temperature range (AC mode)	T _{OP}	- 40 to + 150	°C		
Junction temperature in DC forward current without reverse bias, $t \le 1 \text{ h}$	T _J ⁽²⁾	≤ 200	°C		

Notes

⁽¹⁾ With heatsink

⁽²⁾ Meets the requirements of IEC 61215 ed.2 bypass diode thermal test



Vishay General Semiconductor

ELECTRICAL CHARACTERISTICS (T _A = 25 °C unless otherwise noted)							
PARAMETER	TEST CO	NDITIONS	SYMBOL	TYP.	MAX.	UNIT	
Instantaneous forward voltage	I _F = 5 A		V _E (1)	0.44	-	V	
	I _F = 10 A	T _A = 25 °C		0.49	-		
	I _F = 20 A			0.57	0.66		
	I _F = 5 A	T _A = 125 °C	V _F ('')	0.33	-		
	I _F = 10 A			0.41	-		
	I _F = 20 A			0.51	0.63		
Reverse current	V _R = 45 V	T _A = 25 °C	I _R ⁽²⁾	-	2000	μΑ	
	v _R = 45 v	T _A = 125 °C		10	30	mA	

Notes

(1) Pulse test: 300 µs pulse width, 1 % duty cycle

(2) Pulse test: Pulse width ≤ 40 ms

THERMAL CHARACTERISTICS (T _A = 25 °C unless otherwise noted)				
PARAMETER	SYMBOL VBT2045BP		UNIT	
Typical thermal resistance	$R_{ heta JC}$	1.5	°C/W	

ORDERING INFORMATION (Example)						
PACKAGE	PREFERRED P/N	UNIT WEIGHT (g)	PACKAGE CODE	BASE QUANTITY	DELIVERY MODE	
TO-263AB	VBT2045BP-E3/4W	1.37	4W	50/tube	Tube	
TO-263AB	VBT2045BP-E3/8W	1.37	8W	800/reel	Tape and reel	

RATINGS AND CHARACTERISTICS CURVES

(T_A = 25 °C unless otherwise noted)

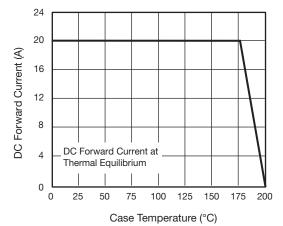


Fig. 1 - Maximum Forward Current Derating Curve

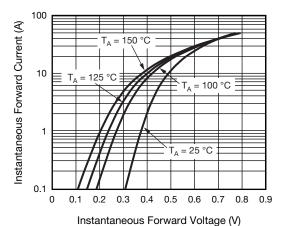
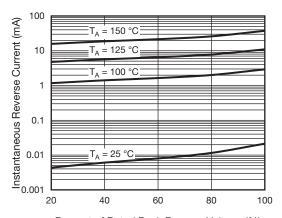


Fig. 2 - Typical Instantaneous Forward Characteristics



Vishay General Semiconductor



Percent of Rated Peak Reverse Voltage (%)

Fig. 3 - Typical Reverse Characteristics

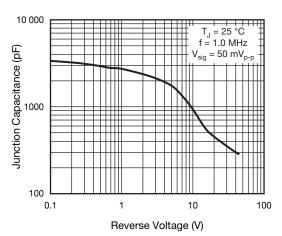


Fig. 4 - Typical Junction Capacitance

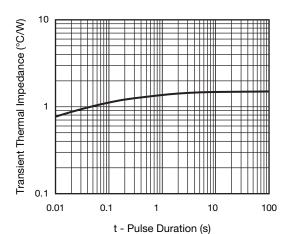
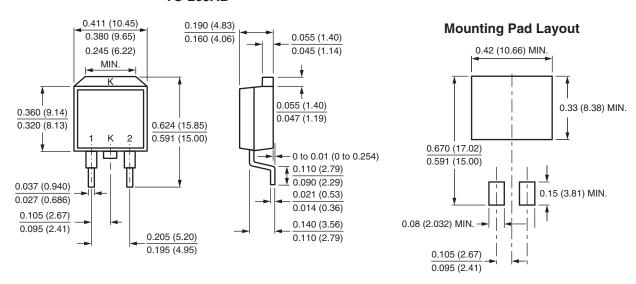


Fig. 5 - Typical Transient Thermal Impedance

PACKAGE OUTLINE DIMENSIONS in inches (millimeters)

TO-263AB





Legal Disclaimer Notice

Vishay

Disclaimer

ALL PRODUCT, PRODUCT SPECIFICATIONS AND DATA ARE SUBJECT TO CHANGE WITHOUT NOTICE TO IMPROVE RELIABILITY, FUNCTION OR DESIGN OR OTHERWISE.

Vishay Intertechnology, Inc., its affiliates, agents, and employees, and all persons acting on its or their behalf (collectively, "Vishay"), disclaim any and all liability for any errors, inaccuracies or incompleteness contained in any datasheet or in any other disclosure relating to any product.

Vishay makes no warranty, representation or guarantee regarding the suitability of the products for any particular purpose or the continuing production of any product. To the maximum extent permitted by applicable law, Vishay disclaims (i) any and all liability arising out of the application or use of any product, (ii) any and all liability, including without limitation special, consequential or incidental damages, and (iii) any and all implied warranties, including warranties of fitness for particular purpose, non-infringement and merchantability.

Statements regarding the suitability of products for certain types of applications are based on Vishay's knowledge of typical requirements that are often placed on Vishay products in generic applications. Such statements are not binding statements about the suitability of products for a particular application. It is the customer's responsibility to validate that a particular product with the properties described in the product specification is suitable for use in a particular application. Parameters provided in datasheets and/or specifications may vary in different applications and performance may vary over time. All operating parameters, including typical parameters, must be validated for each customer application by the customer's technical experts. Product specifications do not expand or otherwise modify Vishay's terms and conditions of purchase, including but not limited to the warranty expressed therein.

Except as expressly indicated in writing, Vishay products are not designed for use in medical, life-saving, or life-sustaining applications or for any other application in which the failure of the Vishay product could result in personal injury or death. Customers using or selling Vishay products not expressly indicated for use in such applications do so at their own risk and agree to fully indemnify and hold Vishay and its distributors harmless from and against any and all claims, liabilities, expenses and damages arising or resulting in connection with such use or sale, including attorneys fees, even if such claim alleges that Vishay or its distributor was negligent regarding the design or manufacture of the part. Please contact authorized Vishay personnel to obtain written terms and conditions regarding products designed for such applications.

No license, express or implied, by estoppel or otherwise, to any intellectual property rights is granted by this document or by any conduct of Vishay. Product names and markings noted herein may be trademarks of their respective owners.

Material Category Policy

Vishay Intertechnology, Inc. hereby certifies that all its products that are identified as RoHS-Compliant fulfill the definitions and restrictions defined under Directive 2011/65/EU of The European Parliament and of the Council of June 8, 2011 on the restriction of the use of certain hazardous substances in electrical and electronic equipment (EEE) - recast, unless otherwise specified as non-compliant.

Please note that some Vishay documentation may still make reference to RoHS Directive 2002/95/EC. We confirm that all the products identified as being compliant to Directive 2002/95/EC conform to Directive 2011/65/EU.