

ADSL Transformer

P3901

Features

- * Lead-free (Pb-free)
- * Low Distortion
- * IEC 950 and UL 60950 Certified
- * UL Recognized Component
- * Supplementary Insulation
- * Surface Mount

Applications

- * Alcatel DynaMiTe CPE
- * ADSL over ISDN


DESCRIPTION

P3901 is designed for Customer Premises ADSL over ISDN applications using Alcatel MTK-20140 chipset.

P3901 is certified to standards IEC 950 and UL 60950 for supplementary insulation, 250V working voltage. P3901 is a UL Recognized Component and is supported by an IEC CB Test Certificate

The part is completely lead-free and suitable for lead-free and conventional processing..

The safety system yields very low transformer parasitics, ensuring that P3901 exhibits excellent frequency response and balance; in combination with its good harmonic distortion performance, P3901 is ideally suited to low cost yet demanding ADSL applications.





SPECIFICATIONS

Electrical

Typical values at T = 25° C, unless otherwise stated.

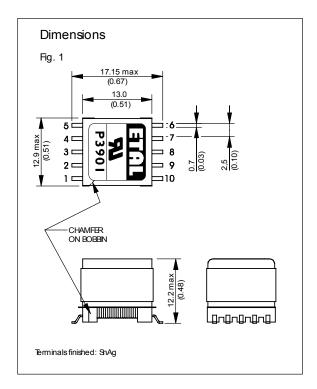
Parameter	Conditions	Min	Тур	Max	Units
Inductance	10kHz 100mV 1-4 (link 2-3)	95	100	105	μН
Leakage inductance	100kHz, 100mV, 1-4 (link 2-3; link 7, 8, 9, 10)	-	-	5	μН
Interwinding capacitance	100kHz 100mV 1-10 (link 1, 2, 3, 4; link 7, 8, 9, 10)	-	20	-	pF
DC resistance	1-3; 2-4; 7-9; 8-10	-	0.26	-	Ω
Turns ratio	1-3 : 2-4 7-9 : 8-10 1-3 : 8-10	0.99	1.00	1.01	-
Voltage isolation (1)	50Hz DC (1, 2, 3, 4 : 7, 8, 9, 10)	2.12 3.0	-	- -	kVrms kV
Operating range: Functional Storage	Ambient temperature	-40 -40	-	+85 +85	°C °C

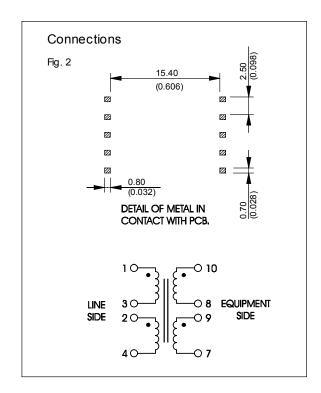
Note

1. Components are 100% tested at 3.25kV DC.



CONSTRUCTION





Dimensions shown are in millimetres (inches).

SAFETY

Constructed in accordance with IEC 60950-1, EN 60950-1 and UL 60950-1, supplementary insulation, 250V maximum working voltage, flammability class V-0.

Installation requirements should be observed whereby a minimum of 1.0mm creepage and 1.5mm clearance is maintained between the ferrite core and accessible conductive parts in the host equipment.

ABSOLUTE MAXIMUM RATINGS

(Ratings of components independent of circuit).

Short term isolation voltage (1s) 2.12kVrms,

3.0kVDC

Storage temperature -40°C to

+85°C

Reflow temperature (10s) 260°C



CERTIFICATION

Certified by BSI to IEC 950:1991/A4:1996 (IEC CB Test Certificate No. GB518W) sub-clauses 1.5, 1.5.1, 1.5.3, 2.2, 2.2.2, 2.2.3, 2.2.4, 2.9.2, 2.9.3, 2.9.4, 4.4, 4.4.3.2 (class V-0) and 5.3 for a maximum working voltage of 250Vrms, nominal mains supply voltage not exceeding 300Vrms and a maximum operating temperature of +85°C in Pollution Degree 2 environments, supplementary insulation, clearance greater than 2.0mm, creepage greater than 2.5mm, distance through solid insulation greater than 0.4mm.

Recognized under the Component Recognition Program of Underwriters Laboratories Inc. to US and Canadian requirements CAN/CSA C22.2 No. 60950-1-03/UL60950-1, First Edition, based on IEC 60950-1, First Edition, maximum working voltage 250Vrms, Pollution Degree 2, supplementary insulation.

UL File number E203175.

Additionally, Profec Technologies certifies all transformers as providing voltage isolation of 2.12kVrms, 3kV DC minimum. All shipments are supported by a Certificate of Conformity to current applicable safety standards.

COPYRIGHT

ETAL and P3901 are Trade Marks of Profec Technologies Ltd.

The Trade Mark ETAL is registered at the UK Trade Marks Registry.

Profec Technologies Ltd. is the owner of the design right under the Copyright Designs and Patents Act 1988 and no rights or licences are hereby granted or implied to any third party.

© 2000 – 2004 Profec Technologies Ltd. Reproduction prohibited.







ETAL Group Oy, Kuormatie 14, FIN-03101, Nummela Telephone: +358 (0)20 7500 330 Fax: +358 (0)20 7500 333 Website: www.etalgroup.com Email: etalgroup@egruppen.com