



Features

- Industry standard half-brick
- Low-cost design
- 100°C baseplate operation
- · Open-frame packaging
- 24V and 48V input versions
- Input Pi filter
- · Optional enable logic
- 1500V isolation

Description

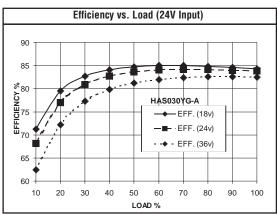
HAS dc-dc converters provide up to 30 watts of output power in an industry-standard package and footprint. With a maximum case temperature of 100°C, the HAS is well suited for the most demanding telecom, networking, and industrial applications. The HAS features 1500 VDC isolation, short circuit, and overtemperature protection, as well as six-sided shielding. The HAS series is available with optional enable and voltage trim pins. Please see the HAD Series for dual-output applications.

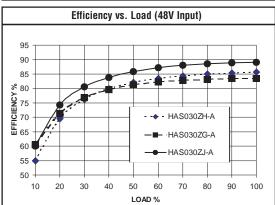
Technical Specifications

Input	
Voltage Range	
24 VDC Nominal	18 - 36 VDC
48 VDC Nominal	36 - 75 VDC
Transient	100V/100ms
Reflected Ripple	50 mA

Output	
Setpoint Accuracy	±1%
Line Regulation V _{in} Min V _{in} Max., I _{out} Rated	0.2% V _{out}
Load Regulation I _{out} Min I _{out} Max., V _{in} Nom.	0.2% V _{out}
Remote Sense Headroom	0.5 VDC
Minimum Output Current	10 %
Dynamic Regulation, Loadstep	25% l _{out}
Pk Deviation	4% Vout
Settling Time	500 μs
Voltage Trim Range	±10%
Short Circuit / Overcurrent Protection	Hiccup
Current Limit Threshold Range, % of I _{OUT} Rated	110 - 140%
OVP Trip Range	115 - 140% V _{out} Nom.
Remote Shutdown Reference	V _{in} Negative
Shutdown Pin Current, Sourced At Off	10 mA Max.

General			
Turn-On Time Remote Shutdown Switching Frequency Isolation	10 ms Positive/Negative Logic 250 kHz		
Input - Output Input - Case Output - Case Temperature Coefficient Case Temperature	1500 VDC 1050 VDC 500 VDC 0.03%/°C		
Operating Range Storage Range Humidity Max., Non-Condensing Vibration, 3 Axes, 5 Min Each	-40 To +100°C -40 To +125°C 95% 5 g, 10 - 55 Hz		
MTBF [†] (Bellcore TR-NWT-000332) Safety Weight (Approx.)	2.5 X 10 ⁶ hrs UL, cUL, TUV 1.4 oz		





$\ensuremath{^{\dagger}}$ MTBF predictions may vary slightly from model to model.

Notes

Specifications typically at 25°C, normal line, and full load, unless otherwise stated.

Soldering Conditions: I/O pins, 260°C, ten seconds; fully compatible with commercial wave-soldering equipment.

Safety: Agency approvals may vary from model to model. Please consult factory for specific model information.

Units are water-washable and fully compatible with commercial spray or immersion post wave-solder washing equipment.



Model Selection

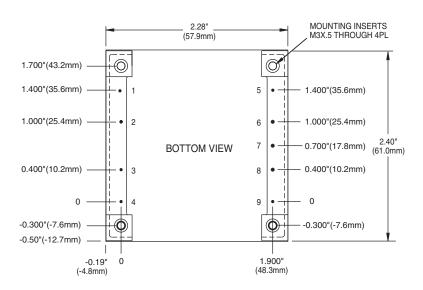
MODEL	INPUT VOLTAGE (VOLTS)	INPUT VOLTAGE Range (volts)	MAXIMUM INPUT Current (AMPS)*	OUTPUT Voltage (volts)	RATED OUTPUT Current (AMPS)	RIPPLE & NOISE pk-pk (mV)	TYPICAL Efficiency**
HASO30YG-A	24	18-36	2.2	5	6.0	100	83%
HAS030YH-A	24	18-36	2.2	12	2.5	150	87%
HASO30YJ-A	24	18-36	2.2	15	2.0	150	86%
HASO30ZE-AT	48	36-75	1.0	3.3	6.0	100	81%
HASO30ZG-A	48	36-75	1.3	5	6.0	100	83%
HASO30ZH-A	48	36-75	1.3	12	2.5	150	88%
HASO30ZJ-A	48	36-75	1.3	15	2.0	150	88%

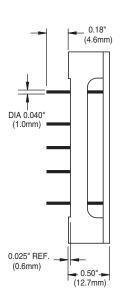
NOTES:

- * Maximum input current at minimum input voltage, maximum rated output power.
- $^{\star\,\star}$ At nominal $V_{\mbox{\scriptsize in}},$ rated output.

Model numbers highlighted in yellow or shaded are not recommended for new designs.

Mechanical Drawing





Thermal Impedance			
Natural Convection 100 LFM 200 LFM 300 LFM 400 LFM	7.9 °C/W 6.8 °C/W 4.9 °C/W 3.6 °C/W 3.0 °C/W		
Note: Thermal impedance data is dependent on many environmental factors. The exact thermal performance should be validated for specific application.			

Pin	Function	
1	-V _{in}	
2	Case	
3	On/Off	
4	+V _{in}	
5	-V _{out}	
6	-Sense	
7	Trim	
8	+Sense	
9	$^{+V}$ out	
	out	

Tolerances		
Inches: .XX ± 0.020 .XXX ± 0.010	(Millimeters) .X ± 0.5 .XX ± 0.25	
Pin: ± 0.002	± 0.05	
(Dimensions as listed unless otherwise specified.)		



This page is offered as a reference. Consult factory for actual availability of options. When ordering equipment options, use the following suffix information. Select preferred option(s) and add the suffix to the model number. Ordering option examples are located below the options table.

OPTION	SUFFIX	APPLICABLE SERIES	REMARKS
Negative Logic	N	HAS, HBD, HBS, HES, HLS, HLD, LES, QBS, QES, QLS, TES, TQD	TTL "Low" Turns Module ON TTL "High" Turns Module OFF
Lucent-Compatible Trim	Т	HAS, HBD, HBS, HES, HLS, QBS, QES, QLS	
Trim	1	IAS, LES	
Enable	2	IAD, IAS, LES, SMS	
Trim and Enable	3	IAS, LES	
Pin Length and Heatsink Options			Standard Pin Length is 0.180" (4.6mm)
· · · · · · · · · · · · · · · · · · ·	0	All Leaded Models	Standard Fill Length is 0.100 (4.011111)
0.110" (2.8mm) Pin Length	8		
0.150" (3.8mm) Pin Length	9	All Leaded Models	
0.24" (6.1mm) Horizontal Heatsink	1H	All 1/4-Bricks, 1/2-Bricks, 3/4-Bricks, Full-Bricks (Except HLS, HLD, QLS, TLD, and TKD Packages)	Includes Thermal Pad
0.24" (6.1mm) Vertical Heatsink	1V	All 1/4-Bricks, 1/2-Bricks, 3/4-Bricks, Full-Bricks (Except HLS, HLD, QLS, TLD, and TKD Packages)	Includes Thermal Pad
0.45" (11.4mm) Horizontal Heatsink	2H	All 1/4-Bricks, 1/2-Bricks, 3/4-Bricks, Full-Bricks (Except HLS, HLD, QLS, TLD, and TKD Packages)	Includes Thermal Pad
0.45" (11.4mm) Vertical Heatsink	2V	All 1/4-Bricks, 1/2-Bricks, 3/4-Bricks, Full-Bricks (Except HLS, HLD, QLS, TLD, and TKD Packages)	Includes Thermal Pad
0.95" (24.1mm) Horizontal Heatsink	3H	All 1/4-Bricks, 1/2-Bricks, 3/4-Bricks, Full-Bricks (Except HLS, HLD, QLS, TLD, and TKD Packages)	Includes Thermal Pad
0.95" (24.1mm) Vertical Heatsink	3V	All 1/4-Bricks, 1/2-Bricks, 3/4-Bricks, Full-Bricks (Except HLS, HLD, QLS, TLD, and TKD Packages)	Includes Thermal Pad

Example Options:

HBS050ZG-ANT3V = HBS050ZG-A with negative logic, Lucent-compatible trim, and 0.95" vertical heatsink. LES015YJ-3N = LES015YJ with optional trim and enable, negative logic.

QBS066ZG-AT8 = QBS066ZG-A with Lucent-compatible trim and 0.110" pin length.

NUCLEAR AND MEDICAL APPLICATIONS - Power-One products are not authorized for use as critical components in life support systems, equipment used in hazardous environments, or nuclear control systems without the express written consent of the respective divisional president of Power-One, Inc.

TECHNICAL REVISIONS - The appearance of products, including safety agency certifications pictured on labels, may change depending on the date manufactured. Specifications are subject to change without notice.