

### Description

LES DC/DC converters provide up to 15 watts of output power in an industry-standard package and footprint. With a maximum case temperature of 100°C, the LES is well suited for the most demanding telecom, networking, and industrial applications. The LES features 1500VDC isolation, short circuit protection, and six-sided shielding. The LES is available with optional enable and voltage trim pins. Please see the IAD Series for dual output applications.



## **Technical Specifications**

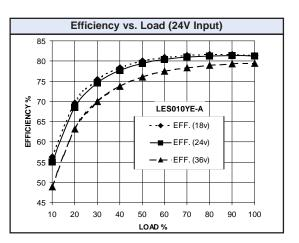
Input	
Voltage Range 24 VDC Nominal 48 VDC Nominal Reflected Ripple	18 - 36 VDC 36 - 75 VDC 50 mA

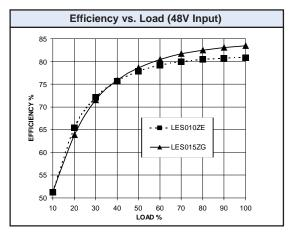
Output	
Setpoint Accuracy	±1%
Line Regulation Vin Min Vin Max., lout Rated	0.2%
	Vout
Load Regulation lout Min lout Max., Vin Nom.	0.5% Vout
Minimum Output Current	10% Iout Rated
Dynamic Regulation, Loadstep	25% lout
Pk Deviation	2% Vout
Settling Time	500 ms
Voltage Trim Range	±10%
Short Circuit / Overcurrent Protection	Shutdown / Hiccup
Current Limit Threshold Range, % of lout Rated	110 - 150%
Short Circuit Current Max. (12Vout & 15Vout : 4.0A when Vout= 0.25V)	200% Iout
Ovp Trip Range	115 -140% Vout Nom.
Оvр Туре	Second Control Loop

Notes	
† MTBF predictions may vary slightly from moc	lel to model.
Specifications typically at 25°C, normal line, and unless otherwise stated.	full load,
Soldering Conditions: I/O pins, 260°C, ten secor compatible with commercial wave-soldering equ	
Safety: Agency approvals may vary from model Please consult factory for specific model inform	
Units are water-washable and fully compatible w spray or immersion post wave-solder washing e	

#### Features

- Industry Standard Package
- Industry Standard Pinout
- 100°C Case Operation
- Short Circuit Protection
- 24V and 48V Inputs
- Input Pi Filter and 6-Sided Shielding
- Regulated Outputs
- 1500V Isolation





General				
Turn-On Time	10 ms			
Remote Shutdown	Positive/Negative Logic			
Switching Frequency	400 kHz			
Isolation				
Input - Output	1500 VDC			
Output - Case	500 VDC			
Temperature Coefficient	0.02 ppm/°C			
Case Temperature				
Operating Range	-40 To +100°C			
Storage Range	-40 To +100°C			
Humidity Max., Non-Condensing	95%			
Vibration, 3 Axes, 5 Min Each	5 g, 10 - 55 Hz			
MTBF <sup>†</sup> (Bellcore TR-NWT-000332)	2.5 X 10 <sup>6</sup> hrs			
Safety	UL, cUL, TUV			

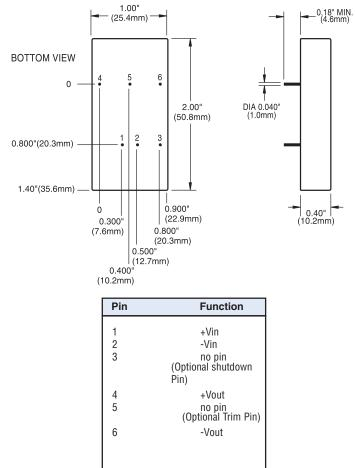


#### **Model Selection**

MODEL	INPUT VOLTAGE (VOLTS)	INPUT VOLTAGE Range (volts)	MAXIMUM INPUT CURRENT (AMPS)*	OUTPUT VOLTAGE (VOLTS)	RATED OUTPUT CURRENT (AMPS)	RIPPLE & NOISE pk-pk (mV)	TYPICAL EFFICIENCY**
LESO08YD	24	18-36	0.6	2.5	3.00	75	77%
LES010YE	24	18-36	0.8	3.3	3.00	100	81%
LES015YG	24	18-36	1.1	5	3.00	100	84%
LES015YH	24	18-36	1.3	12	1.25	120	85%
LES015YJ	24	18-36	1.3	15	1.00	150	86%
LES008ZD	48	36-75	0.35	2.5	3.00	75	77%
LES010ZE	48	36-75	0.4	3.3	3.00	100	81%
LES015ZG	48	36-75	0.6	5	3.00	100	83%
LES020ZG-3N	48	40-60	0.63	5	4.00	100	84%
LES015ZH	48	36-75	0.65	12	1.25	120	86%
LES015ZJ	48	36-75	0.65	15	1.00	150	86%

NOTES: \* Maximum input current at minimum input voltage, maximum rated output power. \*\* At nominal V<sub>in</sub>, rated output.

# Mechanical Drawing



Tolerances		
Inches: .XX ± 0.020 .XXX ± 0.010	(Millimeters) .X ± 0.5 .XX ± 0.25	
Pin: ± 0.002	± 0.05	
Case: + 0.04, - 0.00	+ 1.0, - 0.00	
(Dimensions as listed unless otherwise specified.)		

Thermal Imp	Thermal Impedance				
Natural Convection 100 LFM 200 LFM 300 LFM 400 LFM	15.4 °C/W 12.2 °C/W 9.3 °C/W 7.4 °C/W 6.4 °C/W				
Note: Thermal impedance dependent on many tal factors. The exa performance should for specific applicati	environmen- ct thermal I be validated				

REV. JUL 11, 2003



This page is offered as a reference. Consult factory for actual availability of options. When ordering equipment options, use the following suffix information. Select preferred option(s) and add the suffix to the model number. Ordering option examples are located below the options table.

OPTION	SUFFIX	APPLICABLE SERIES	REMARKS
Negative Logic	N	HAS, HBD, HBS, HES, HLS, HLD, LES, QBS, QES, QLS, TES, TQD	TTL "Low" Turns Module ON TTL "High" Turns Module OFF
Lucent-Compatible Trim	Т	HAS, HBD, HBS, HES, HLS, QBS, QES, QLS	
Trim	1	IAS, LES	
Enable	2	IAD, IAS, LES, SMS	
Trim and Enable	3	IAS, LES	
Pin Length and Heatsink Options			Standard Pin Length is 0.180" (4.6mm)
0.110" (2.8mm) Pin Length	8	All Leaded Models	
0.150" (3.8mm) Pin Length	9	All Leaded Models	
0.24" (6.1mm) Horizontal Heatsink	1H	All 1/4-Bricks, 1/2-Bricks, 3/4-Bricks, Full-Bricks (Except HLS, HLD, QLS, TLD, and TKD Packages)	Includes Thermal Pad
0.24" (6.1mm) Vertical Heatsink	1V	All 1/4-Bricks, 1/2-Bricks, 3/4-Bricks, Full-Bricks (Except HLS, HLD, QLS, TLD, and TKD Packages)	Includes Thermal Pad
0.45" (11.4mm) Horizontal Heatsink	2H	All 1/4-Bricks, 1/2-Bricks, 3/4-Bricks, Full-Bricks (Except HLS, HLD, QLS, TLD, and TKD Packages)	Includes Thermal Pad
0.45" (11.4mm) Vertical Heatsink	2V	All 1/4-Bricks, 1/2-Bricks, 3/4-Bricks, Full-Bricks (Except HLS, HLD, QLS, TLD, and TKD Packages)	Includes Thermal Pad
0.95" (24.1mm) Horizontal Heatsink	3H	All 1/4-Bricks, 1/2-Bricks, 3/4-Bricks, Full-Bricks (Except HLS, HLD, QLS, TLD, and TKD Packages)	Includes Thermal Pad
0.95" (24.1mm) Vertical Heatsink	3V	All 1/4-Bricks, 1/2-Bricks, 3/4-Bricks, Full-Bricks (Except HLS, HLD, QLS, TLD, and TKD Packages)	Includes Thermal Pad

Example Options:

 $\label{eq:HBS050ZG-ANT3V} HBS050ZG-A \mbox{ with negative logic, Lucent-compatible trim, and 0.95" vertical heatsink. \\ LES015YJ-3N = LES015YJ \mbox{ with optional trim and enable, negative logic.}$ 

QBS066ZG-AT8 = QBS066ZG-A with Lucent-compatible trim and 0.110" pin length.

NUCLEAR AND MEDICAL APPLICATIONS - Power-One products are not authorized for use as critical components in life support systems, equipment used in hazardous environments, or nuclear control systems without the express written consent of the respective divisional president of Power-One, Inc.

TECHNICAL REVISIONS - The appearance of products, including safety agency certifications pictured on labels, may change depending on the date manufactured. Specifications are subject to change without notice.