

### 67-31J/RSC-AZ0Z2B9Z5/CT

#### **Features**

- P-LCC-3 package.
- High flux output.
- High current capability.
- White package.
- Optical indicator.
- Colorless clear window.
- Ideal for backlight and light pipe application.
- Inter reflector
- Wide viewing angle.
- Suitable for automatic placement equipment.
- Suitable for reflow and wave solder processes.
- Available on tape and reel (12mm Tape).
- Pb-free.
- The product itself will remain within RoHS compliant version.

### **Descriptions**

• The 67-31J series is available in soft orange, red and yellow. Due to the package design, the LED has wide viewing angle and optimized light coupling by inter reflector.

This feature makes the ideal for light pipe application. The low current requirement makes this device ideal for portable equipment or any other application where power is at a premium.

### **Applications**

- Indicator and backlight for audio and video equipment.
- Indicator and backlight in office and family equipment.
- Flat backlight for LCD's, switches and symbols.
- Light pipe application.
- General use.

#### **Device Selection Guide**

Chip Material	Emitted Color	Resin Color	
AlGaInP	Brilliant Red	Water Clear	

Everlight Electronics Co., Ltd. http://www.everlight.com Rev. 1 Page: 1 of 10 Device No.: DSE-0001812 Prepared date: 23-Jul-2007 Prepared by: Josh Chou



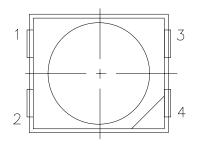


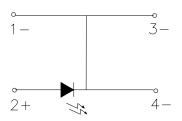
# EVERLIGHT EVERLIGHT ELECTRONICS CO., LTD.

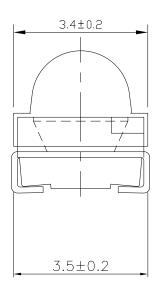
# **Technical Data Sheet Power Top View LEDs with Lens**

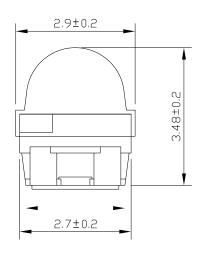
# 67-31J/RSC-AZ0Z2B9Z5/CT

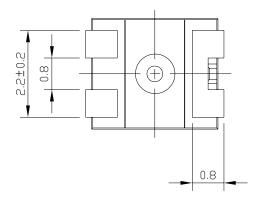
# **Package Dimensions**

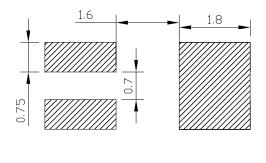












**Note:** Tolerance unless mentioned is  $\pm 0.1$ mm; Unit = mm

Everlight Electronics Co., Ltd. Device No.: DSE-0001812

http://www.everlight.com

Rev. 1

Page: 2 of 10

Prepared date: 23-Jul-2007 Prepared by: Josh Chou



## 67-31J/RSC-AZ0Z2B9Z5/CT

Absolute Maximum Ratings (T<sub>a</sub>=25°C)

Parameter Parameter	Symbol	Rating	Unit
Reverse Voltage	$V_R$	5	V
Forward Current	$I_F$	50	mA
Peak Forward Current	$I_{FP}$	100	mA
Power Dissipation	Pd	120	mW
Electrostatic Discharge(HBM)	ESD	2000	V
Operating Temperature	$T_{opr}$	-40 ~ +85	$^{\circ}\!\mathbb{C}$
Storage Temperature	$T_{stg}$	-40 ~ +90	$^{\circ}\!\mathbb{C}$
Soldering Temperature	Tsol	Reflow Soldering : 260 °C for 10 sec. Hand Soldering : 350 °C for 3 sec.	

**Electronic Optical Characteristics** 

Parameter	Symbol	Min.	Typ.	Max.	Unit	Condition
Luminous Intensity	$I_{\mathbf{v}}$	4500		18000	mcd	I <sub>F</sub> =50mA
Viewing Angle	$2\theta_{1/2}$		30		deg	I <sub>F</sub> =50mA
Peak Wavelength	$\lambda_{ m P}$		632		nm	I <sub>F</sub> =50mA
Dominant Wavelength	$\lambda_{ m d}$	623.5		633.5	nm	I <sub>F</sub> =50mA
Spectrum Radiation Bandwidth	Δλ		20		nm	I <sub>F</sub> =50mA
Forward Voltage	$V_{\rm F}$	2.15		2.75	V	I <sub>F</sub> =50mA
Reverse Current	$I_R$			10	μΑ	V <sub>R</sub> =5V

### **Notes:**

- 1. Tolerance of Luminous Intensity ±11%
- 2. Tolerance of Dominant Wavelength ±1nm
- 3. Tolerance of Forward Voltage ±0.1V

Everlight Electronics Co., Ltd. http://www.everlight.com Rev. 1 Page: 3 of 10

Device No.: DSE-0001812 Prepared date: 23-Jul-2007 Prepared by: Josh Chou



# 67-31J/RSC-AZ0Z2B9Z5/CT

**Bin Range of Luminous Intensity** 

Bin	Min	Max	Unit	Condition
Z0	4500	7200		
Z1	7200	11500	mcd	I <sub>F</sub> =50mA
Z2	11500	18000		

## **Bin Range of Dominant Wavelengths**

Bin Code	Min.	Max.	Unit	Condition
E4	623.5	626.5		I <sub>F</sub> =50mA
E5	626.5	629.5	nm	
E6	629.5	632.5		
E7	632.5	635.5		

### **Bin Range of Forward Voltage**

Bin	Min	Max	Unit	Condition
2	2.15	2.35		
3	2.35	2.55	V	I <sub>F</sub> =50mA
4	2.55	2.75		

#### **Notes:**

Everlight Electronics Co., Ltd.

Device No.: DSE-0001812

1. Tolerance of Luminous Intensity: ±11%

2. Tolerance of Dominant Wavelength: ±1nm

3. Tolerance of Forward Voltage: ±0.1V

http://www.everlight.com Rev. 1 Page: 4 of 10

Prepared date: 23-Jul-2007 Prepared by: Josh Chou

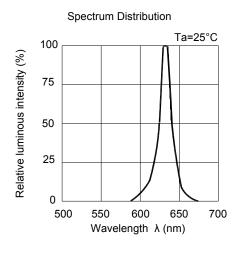


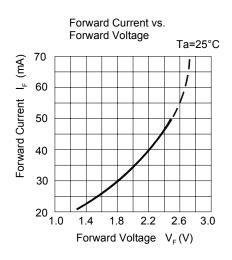
# ERLIGHT EVERLIGHT ELECTRONICS CO., LTD.

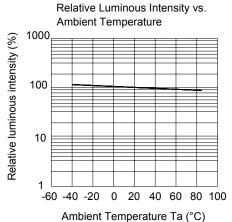
# **Technical Data Sheet Power Top View LEDs with Lens**

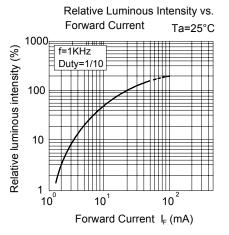
# 67-31J/RSC-AZ0Z2B9Z5/CT

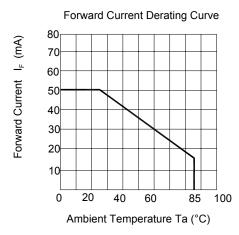
### **Typical Electro-Optical Characteristic Curves**

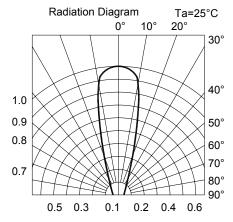












Everlight Electronics Co., Ltd. http://www.everlight.com Rev. 1 Page: 5 of 10 Device No.: DSE-0001812 Prepared date: 23-Jul-2007 Prepared by: Josh Chou



# 67-31J/RSC-AZ0Z2B9Z5/CT

### **Label Explanation**

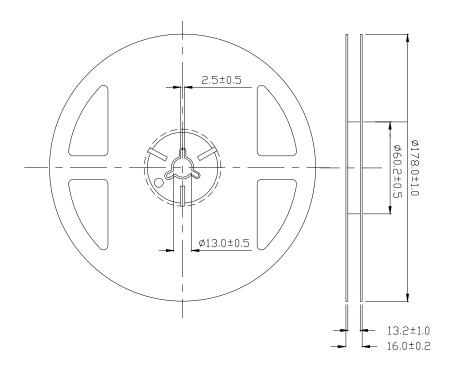
**CAT: Luminous Intensity Rank** 

**HUE: Dom. Wavelength Rank** 

**REF: Forward Voltage Rank** 



### **Reel Dimensions**



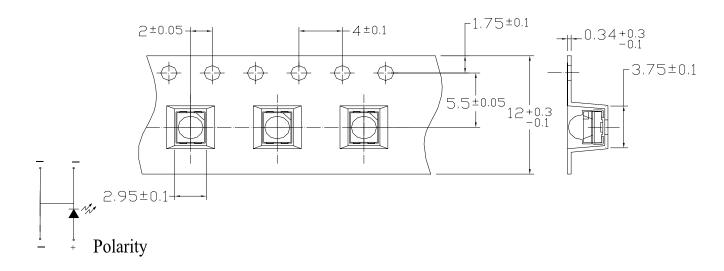
**Note:** Tolerance unless mentioned is  $\pm 0.1$ mm, Unit = mm

Everlight Electronics Co., Ltd. http://www.everlight.com Rev. 1 Page: 6 of 10 Device No.: DSE-0001812 Prepared date: 23-Jul-2007 Prepared by: Josh Chou



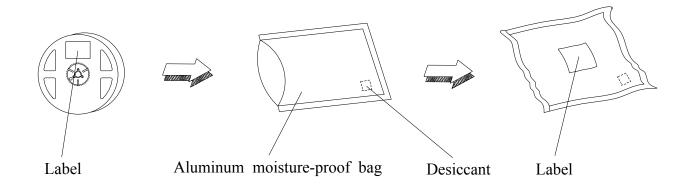
# 67-31J/RSC-AZ0Z2B9Z5/CT

Carrier Tape Dimensions: Loaded Quantity 1500 pcs Per Reel



**Note**: Tolerance unless mentioned is  $\pm 0.1$ mm; Unit = mm

## **Moisture Resistant Packing**



Everlight Electronics Co., Ltd.

Device No.: DSE-0001812

http://www.everlight.com Prepared date: 23-Jul-2007 Rev. 1 Page: 7 of 10

Prepared by: Josh Chou



# 67-31J/RSC-AZ0Z2B9Z5/CT

## **Reliability Test Items and Conditions**

The reliability of products shall be satisfied with items listed below.

Confidence level: 90%

LTPD: 10%

No.	Items	Test Condition	Test Hours/Cycles	Sample Size	Ac/Re
1	Reflow Soldering	Temp. : 260°C±5°C Min. 5 sec.	6 Min.	22 PCS	0/1
2	Temperature Cycle	H:+100°C 15min $ ∫ 5 min $ L:-40°C 15min	300 Cycles	22 PCS.	0/1
3	Thermal Shock	H:+100°C 5min $\int 10 \sec$ L:-10°C 5min	300 Cycles	22 PCS.	0/1
4	High Temperature Storage	Temp. : 100°C	1000 Hrs.	22 PCS.	0/1
5	Low Temperature Storage	Temp. : -40°℃	1000 Hrs.	22 PCS.	0/1
6	DC Operating Life	$I_F = 50 \text{ mA} / 25^{\circ}\text{C}$	1000 Hrs.	22 PCS.	0/1
7	High Temperature / High Humidity	85°C/85%RH	1000 Hrs.	22 PCS.	0/1

Everlight Electronics Co., Ltd. http://www.everlight.com Rev. 1 Page: 8 of 10

Device No.: DSE-0001812 Prepared date: 23-Jul-2007 Prepared by: Josh Chou



### 67-31J/RSC-AZ0Z2B9Z5/CT

### **Precautions for Use**

### 1. Over-current-proof

Customer must apply resistors for protection, otherwise slight voltage shift will cause big current change ( Burn out will happen ).

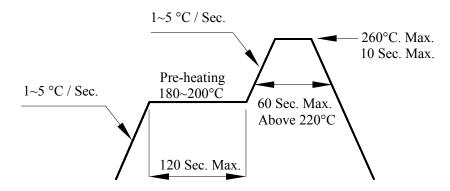
#### 2. Storage

- 2.1 Do not open moisture proof bag before the products are ready to use.
- 2.2 Before opening the package: The LED should be kept at 30℃ or less and 90%RH or less.
- 2.3 After opening the package: The LED floor life are 72 hours under 30℃ or less and 60% RH or less. If unused LED remains, it should be stored in moisture proof packages.
- 2.4 If the moisture absorbent material (silica gel) has faded away or the LED have exceeded the storage time, baking treatment should be performed using the following conditions.

Baking treatment :  $60\pm5^{\circ}$ C for 24 hours.

#### 3. Soldering Condition

3.1 Pb-free solder temperature profile



- 3.2 Reflow soldering should not be done more than two times.
- 3.3 When soldering, do not put stress on the LEDs during heating.
- 3.4 After soldering, do not warp the circuit board.

Everlight Electronics Co., Ltd. http://www.everlight.com Rev. 1 Page: 9 of 10

Device No.: DSE-0001812 Prepared date: 23-Jul-2007 Prepared by: Josh Chou



### 67-31J/RSC-AZ0Z2B9Z5/CT

### 4. Soldering Iron

Each terminal is to go to the tip of soldering iron temperature less than 350°C for 3 seconds within once in less than the soldering iron capacity 25W. Leave two seconds and more intervals, and do soldering of each terminal. Be careful because the damage of the product is often started at the time of the hand solder.

### 5. Repairing

Repair should not be done after the LEDs have been soldered. When repairing is unavoidable, a double-head soldering iron should be used. It should be confirmed beforehand whether the characteristics of the LEDs will or will not be damaged by repairing.

EVERLIGHT ELECTRONICS CO., LTD.

Office: No 25, Lane 76, Sec 3, Chung Yang Rd, Tucheng, Taipei 236, Taiwan, R.O.C

http://www.everlight.com

Tel: 886-2-2267-2000, 2267-9936

Fax: 886-2267-6244, 2267-6189, 2267-6306

Everlight Electronics Co., Ltd. http://www.everlight.com Rev. 1 Page: 10 of 10 Device No.: DSE-0001812 Prepared date: 23-Jul-2007 Prepared by: Josh Chou