

T-1 (3mm) RIGHT ANGLE LED INDICATOR

WP934ZH/GD

GREEN

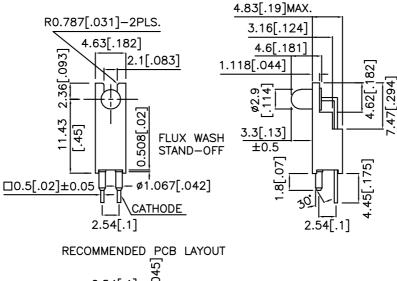
Features

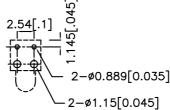
- ●I.C. COMPATIBLE.
- WIDE VIEWING ANGLE.
- •HIGH RELIABILITY LIFE MEASURED IN YEARS.
- ●UL RATING: 94V-0.
- ●HOUSING MATERIAL: TYPE 66 NYLON.
- ●RoHS COMPLIANT.

Description

The Green source color devices are made with Gallium Phosphide Green Light Emitting Diode.

Package Dimensions





Notes:

- All dimensions are in millimeters (inches).
- 2. Tolerance is $\pm 0.25(0.01")$ unless otherwise noted.
- 3. Lead spacing is measured where the leads emerge from the package.
- 4. Specifications are subject to change without notice.

 SPEC NO: DSAF1863
 REV NO: V.1
 DATE: APR/07/2005
 PAGE: 1 OF 3

 APPROVED: J. Lu
 CHECKED: Allen Liu
 DRAWN: Y.W.WANG
 ERP:1102003720

Kingbright

Selection Guide

| Part No. | Dice | Lens Type | Iv (mcd) @ 10mA | | Viewing Angle |
|------------|-------------|----------------|--------------------|------|------------------|
| | | | Min. | Тур. | 201/2 |
| WP934ZH/GD | GREEN (GaP) | GREEN DIFFUSED | 8 | 20 | 40° |

Note:

Electrical / Optical Characteristics at Ta=25°C

| Symbol | Parameter | Device | Тур. | Max. | Units | Test Conditions |
|--------|--------------------------|--------|------|------|-------|-----------------|
| λpeak | Peak Wavelength | Green | 565 | | nm | IF=20mA |
| λD | Dominant Wavelength | Green | 568 | | nm | IF=20mA |
| Δλ1/2 | Spectral Line Half-width | Green | 30 | | nm | IF=20mA |
| С | Capacitance | Green | 15 | | pF | VF=0V;f=1MHz |
| VF | Forward Voltage | Green | 2.2 | 2.5 | V | IF=20mA |
| IR | Reverse Current | Green | | 10 | uA | VR = 5V |

Absolute Maximum Ratings at Ta=25°C

| Parameter | Green | Units | | | |
|-------------------------------|---------------------|-------|--|--|--|
| Power dissipation | 105 | mW | | | |
| DC Forward Current | 25 | mA | | | |
| Peak Forward Current [1] | 140 | mA | | | |
| Reverse Voltage | 5 | V | | | |
| Operating/Storage Temperature | -40°C To +85°C | | | | |
| Lead Solder Temperature [2] | 260°C For 3 Seconds | | | | |
| Lead Solder Temperature [3] | 260°C For 5 Seconds | | | | |

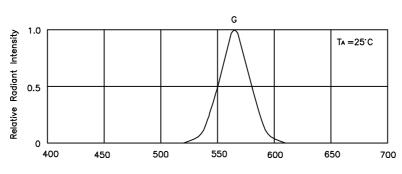
Notes:

- 1. 1/10 Duty Cycle, 0.1ms Pulse Width.
- 2. 2mm below package base.
- 3. 5mm below package base.

SPEC NO: DSAF1863 REV NO: V.1 DATE: APR/07/2005 PAGE: 2 OF 3
APPROVED: J. Lu CHECKED: Allen Liu DRAWN: Y.W.WANG ERP:1102003720

^{1.} θ 1/2 is the angle from optical centerline where the luminous intensity is 1/2 the optical centerline value.

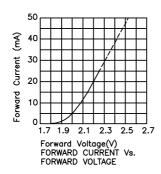
Kingbright

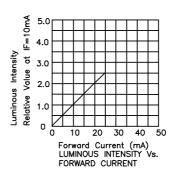


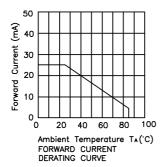
 $\label{eq:wavelength} \mbox{wavelength} \ \ \, \mbox{\wedge (nm)$} \\ \mbox{RELATIVE INTENSITY Vs. WAVELENGTH}$

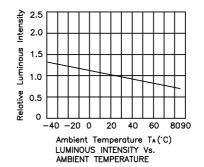
Green

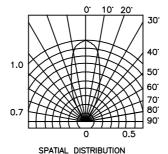
WP934ZH/GD











Domarko

If special sorting is required (e.g. binning based on forward voltage, luminous intensity, or wavelength), the typical accuracy of the sorting process is as follows:

- 1. Wavelength: +/-1nm
- 2. Luminous Intensity: +/-15%
- 3. Forward Voltage: +/-0.1V

Note: Accuracy may depend on the sorting parameters.

 SPEC NO: DSAF1863
 REV NO: V.1
 DATE: APR/07/2005
 PAGE: 3 OF 3

 APPROVED: J. Lu
 CHECKED: Allen Liu
 DRAWN: Y.W.WANG
 ERP:1102003720