High Power Directional Coupler

ZGDC20-33HP+

50Ω 20dB 300 to 3000 MHz

The Big Deal

High Power Handling: 250W
Low Insertion Loss: 0.08 dB*
Rugged IP67 Weatherproof case



CASE STYLE: HT1412

Product Overview

The Mini-Circuits ZGDC20-33HP+ broadband high power directional coupler offers excellent performance across a wide range of popular frequency bands. Built using low loss suspended substrate construction, the ZGDC20-33HP+ can pass up to 3A of DC current from input to output and handle up to 250W CW. The rugged sealed construction makes this coupler ideal for use in field applications or remote monitoring sites; however, it is also ideal for high power lab testing.

Key Features

Feature	Advantages				
Excellent Insertion Loss , 0.08 dB Typ*	With extremely low insertion loss, this coupler is ideal for critical high power applications.				
Ultra High Return Loss, 30 dB Typ	Outstanding Return loss makes this coupler ideal for sensitive power measurement and other signal distribution applications.				
High Power Handling, 250W	Up to 250W CW power handling, combined with low insertion loss and excellent VSWR support operation in high power applications such as transmitters, base stations and high power device characterization.				
Wide bandwidth	Covering 300-3000 MHz, the ZGDC20-33HP+ covers the most popular Cellular, PCS, DCS, WiMAX, and LTE bands.				
Excellent Directivity and Coupling Flatness	Typical 26 dB directivity and ±0.2 dB of Coupling flatness over the band of 700MHz to 3 GHz, this coupler provides accurate signal sampling of forward or reflected power.				
Passes DC Current, 3A	Capable of passing 3A current, input to output; this coupler is suited for application using remote antenna control or other remote motorized requirements.				
IP67 Weatherproof Case	With an Ingress Protection rating of IP67, the ZGDC20-33HP+ is designed to operate in harsh outdoor applications.				

^{*}Does not include coupling loss



For detailed performance specs & shopping online see web site

High Power Directional Coupler

ZGDC20-33HP+

50Ω

Up to 250W

300 to 3000 MHz

Maximum Ratings

Operating Temperature	-55°C to 100°C
Storage Temperature	-55°C to 100°C
DC Current	3A
Supplied Termination	5W*

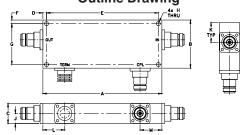
*Derate linearly by 0.18W°C from 70°C to 100°C

Permanent damage may occur if any of these limits are exceeded

Coaxial Connections

INPUT	IN
OUTPUT	OUT
COUPLED	CPL
TERMINATION (50Ω), INTERNAL	TERM

Outline Drawing



Outline Dimensions (inch)

2.140	E 5.215 132.46		C 1.00 25.40	B 2.50 63.50	A 5.58 141.73
wt grams		L 1.09		J .50	H .200
700.0				12.70	

IP protection classification: IP67

Features

- wide frequency range, 300-3000 MHz
- good coupling flatness, ±0.2 dB typ. over 700-3000 MHz
- high directivity, 25 dB typ.
- very good VSWR, 1.10:1 typ.
- high power, up to 250W
- DC current pass through input to output
- IP67 weather proof case

Applications

- PCN cellular
- lab use • ISM
- GSM WiMAX

CASE STYLE: HT1412

Connectors	Model	Price	Qty.
N-Type	ZGDC20-33HP+	\$189.95	(1-9)

+ RoHS compliant in accordance with EU Directive (2002/95/EC)

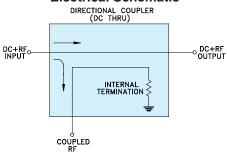
The +Suffix has been added in order to identify RoHS Compliance. See our web site for RoHS Compliance methodologies and qualifications.

Electrical Specifications at 25°C

Parameter	Frequency (MHz)	Min.	Тур.	Max.	Units	
Operating Frequency		300		3000	MHz	
	300-700	_	22.9±2.7	_		
Coupling	700-2700	_	20.4±0.6	_	dB	
	2000-3000	_	20.2±0.4	_		
	300-700	_	_	±3.0		
Coupling Flatness	700-2700	_	_	±0.75	dB	
	2000-3000	_	_	±0.5		
	300-700	_	0.03	0.2		
Mainline Loss ¹	700-2700	_	0.08	0.3	dB	
	2700-3000	_	0.14	0.35		
	300-700	20	28	_		
Directivity	700-2700	15	26	_	dB	
	2700-3000	15	24	_		
	300-700	_	1.05	_		
VSWR	700-2700	_	1.06	_	:1	
	2700-3000	_	1.14	_		
	300-700	_	_	250		
Input Power ²	700-2700	_	_	250	W	
	2700-3000	_	_	160		

- 1. Does not include coupling loss.
 2. At 25°C with no DC current. Derate linearly to 100W (380-2700 MHz) and to 64W (2700-3600 MHz) from 25°C to 100°C. Output load VSWR 2.0:1 max.

Electrical Schematic





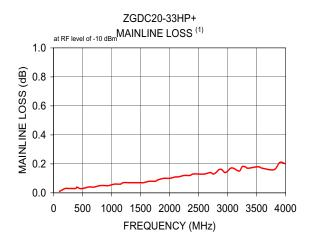
& shopping online see web site

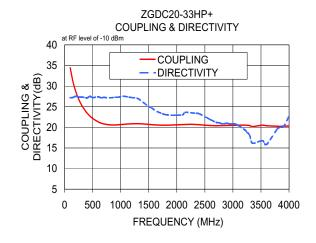
P.O. Box 350166, Brooklyn, New York 11235-0003 (718) 934-4500 Fax (718) 332-4661 The Design Engineers Search Engine Provides ACTUAL Data Instantly at minicipality.com

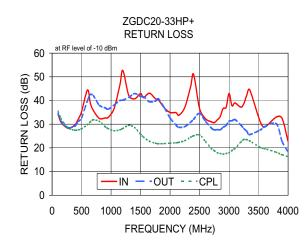
Typical Performance Data

Frequency (MHz)	Mainline Loss (1) (dB)	Coupling (dB)	Directivity (dB)	Return Loss (dB)		
,	In-Out	In-Cpl	, ,	In	Òuť	Cpl
300.0	0.03	25.49	27.36	28.29	28.46	28.05
400.0	0.04	23.48	27.12	30.05	29.54	27.47
700.0	0.04	20.83	27.24	35.80	42.03	31.80
800.0	0.05	20.61	27.14	32.42	38.00	31.21
1200.0	0.07	20.87	27.22	52.64	40.18	28.17
1650.0	0.08	20.57	23.84	43.07	39.46	22.81
2000.0	0.10	20.61	22.99	34.95	32.62	21.99
2400.0	0.13	20.64	23.30	50.98	32.08	25.11
2800.0	0.14	20.42	20.89	31.81	27.74	17.95
3000.0	0.15	20.49	20.88	42.95	31.23	17.94
3300.0	0.18	20.43	18.00	42.23	27.03	23.47
3525.0	0.18	20.53	16.77	31.22	27.49	20.20
3600.0	0.17	20.39	15.85	28.75	28.89	19.71
3800.0	0.16	20.26	19.71	33.00	30.17	18.16
4000.0	0.20	20.35	22.71	22.84	18.30	16.31

^{1.} Does not include coupling loss.









For detailed performance specs & shopping online see web site