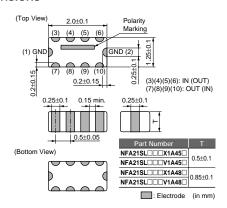
#### **Data Sheet**

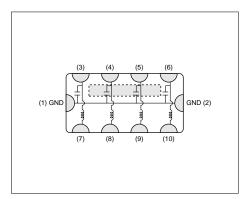
# EMIFIL® (LC Combined) Array

## NFA21SL\_V Series (0805 Size)

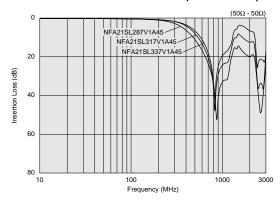
#### Dimensions



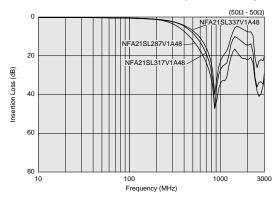
### **■** Equivalent Circuit



#### ■ Insertion Loss Characteristics (Main Items)



#### ■ Insertion Loss Characteristics (Main Items)



#### ■ Packaging

Code	Packaging	Minimum Quantity			
L	180mm Embossed Tape	4000			
В	Bulk(Bag)	1000			

#### ■ Rated Value (□: packaging code)

	· · · · · · · · · · · · · · · · · · ·									
Part Number	Nominal Cut-off Frequency	Insertion Loss (Cut-off Frequency)	Insertion Loss (800MHz) (min.)	Insertion Loss (900MHz) (min.)	Rated Voltage	Rated Current	Insulation Resistance (min.)	Withstand Voltage		
NFA21SL287V1A45□	280MHz	6dBmax	25dB	25dB	10Vdc	100mA	1000M ohm	30Vdc		
NFA21SL317V1A45□	310MHz	6dBmax	20dB	20dB	10Vdc	100mA	1000M ohm	30Vdc		
NFA21SL337V1A45□	330MHz	6dBmax	15dB	15dB	10Vdc	100mA	1000M ohm	30Vdc		
NFA21SL287V1A48□	280MHz	6dBmax	25dB	25dB	10Vdc	100mA	1000M ohm	30Vdc		
NFA21SL317V1A48□	310MHz	6dBmax	20dB	20dB	10Vdc	100mA	1000M ohm	30Vdc		
NFA21SL337V1A48□	330MHz	6dBmax	20dB	20dB	10Vdc	100mA	1000M ohm	30Vdc		

Operating Temperature Range: -55°C to +125°C Number of Circuits: 4

Continued on the following page.

This data sheet is applied for LC Combined CHIP EMIFIL® used for General Electronics equipment for your design.

- 1. This datasheet is downloaded from the website of Murata Manufacturing co., ltd. Therefore, it's specifications are subject to change or our products in it may be discontinued without advance notice. Please check with our sales representatives or product engineers before ordering.
- 2. This datasheet has only typical specifications because there is no space for detailed specifications. Therefore, please approve our product specifications or transact the approval sheet for product specifications before ordering.

Noise Suppression Products/EMI Suppression Filters > EMIFIL® (LC Combined) > Array

Data Sheet

2

☐ Continued from the preceding page.

☐ Caution/Notice

☐ Caution (Rating)

Do not use products beyond the rated current and rated voltage as this may create excessive heat and deteriorate the insulation resistance.

Notice

Solderability of Tin plating termination chip might be deteriorated when low temperature soldering profile where peak solder temperature is below the Tin melting point is used. Please confirm the solderability of Tin plating termination chip before use.

• This data sheet is applied for LC Combined CHIP EMIFIL® used for General Electronics equipment for your design.

#### **⚠ Note:**

- 1. This datasheet is downloaded from the website of Murata Manufacturing co., ltd. Therefore, it's specifications are subject to change or our products in it may be discontinued without advance notice. Please check with our sales representatives or product engineers before ordering.
- 2. This datasheet has only typical specifications because there is no space for detailed specifications. Therefore, please approve our product specifications or transact the approval sheet for product specifications before ordering.