

FFB20UP30DN Ultrafast Recovery Power Rectifier

Features

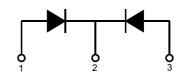
- Ultrafast with Soft Recovery : < 45ns(@I_F=10A)
- High Reverse Voltage : V_{RRM} = 300V
- · Avalanche Energy Rated
- Planar Construction

Applications

- · General purpose
- · Switching Mode Power Supply
- · Free-wheeling diode for motor application
- Power switching circuits



1.Anode 2.Cathode 3.Anode



1. Anode 2. Cathode 3. Anode

Absolute Maximum Ratings T_C = 25°C unless otherwise noted

Symbol	Parameter	Value	Units
V _{RRM}	Peak Repetitive Reverse Voltage	300	V
V _{RWM}	Working Peak Reverse Voltage	300	V
V _R	DC Blocking Voltage	300	V
I _{F(AV)}	Average Rectified Forward Current Rating for each diode I _{F(AV)} /2 @ T _C = 130°C	20	А
I _{FSM}	Non-repetitive Peak Surge Current 60Hz Single Half-Sine Wave	180	А
T _{J,} T _{STG}	Operating Junction and Storage Temperature	- 65 to +150	°C

Thermal Characteristics

Symbol	Parameter	Max	Units
$R_{\theta JC}$	Maximum Thermal Resistance, Junction to Case	2.0	°C/W

Package Marking and Ordering Information

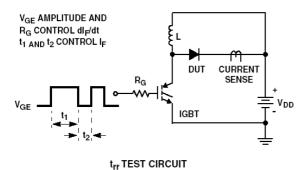
Device Marking	Device	Package	Reel Size	Tape Width	Quantity
F20UP30DN	FFB20UP30DNTM	TO-263AB/D2-PAK	13" Dia	-	800

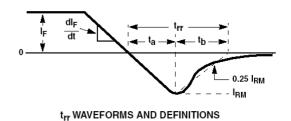
Electrical Characteristics (per diode) T_C = 25°C unless otherwise noted

Symbol	Parameter	Min.	Тур.	Max.	Units	
V _{FM} *	I _F = 10A I _F = 10A	T _C = 25 °C T _C = 150 °C	-	-	1.3 1.2	V V
I _{RM} *	V _R = 300V V _R = 300V	T _C = 25 °C T _C = 150 °C	-	-	1 500	μ Α μ Α
t _{rr}	I_F =0.5A, I_{rr} =1A, V_{CC} = 30V I_F =1A, di/dt = 100A/ μ s, V_{CC} = 30V I_F =10A, di/dt = 200A/ μ s, V_{CC} = 195V	$T_C = 25 ^{\circ}C$ $T_C = 25 ^{\circ}C$ $T_C = 25 ^{\circ}C$	- - -	- - -	30 35 45	ns ns ns
t _a t _b Q _{rr}	$I_F = 10A$, di/dt = 200A/ μ s, $V_{CC} = 195V$	$T_C = 25 ^{\circ}C$ $T_C = 25 ^{\circ}C$ $T_C = 25 ^{\circ}C$	- - -	11 13 20	- - -	ns ns nC
W _{AVL}	Avalanche Energy (L = 20mH)		20	-	-	mJ

^{*} Pulse Test: Pulse Width=300µs, Duty Cycle=2%

Test Circuit and Waveforms

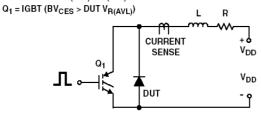




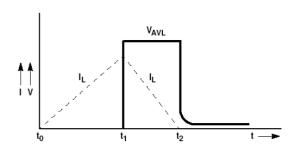


I_{MAX} = 1A L = 40mH

 $R < 0.1\Omega$ $E_{AVL} = 1/2LI^{2} [V_{R(AVL)}/(V_{R(AVL)} - V_{DD})]$



AVALANCHE ENERGY TEST CIRCUIT



AVALANCHE CURRENT AND VOLTAGE WAVEFORMS

Typical Performance Characteristics

Figure 1. Typical Forward Voltage Drop

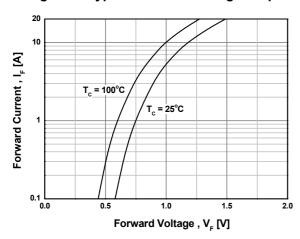


Figure 2. Typical Reverse Current

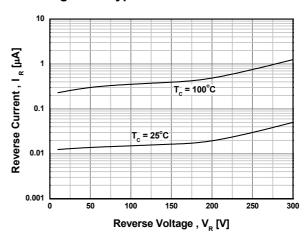


Figure 3. Typical Junction Capacitance

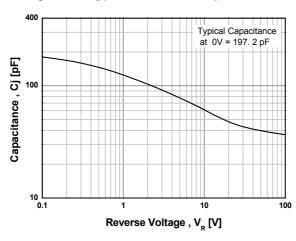


Figure 4. Typical Reverse Recovery Time

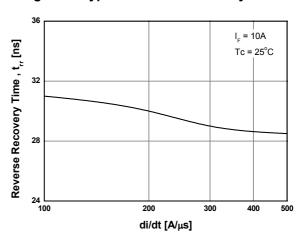


Figure 5. Typical Reverse Recovery Current

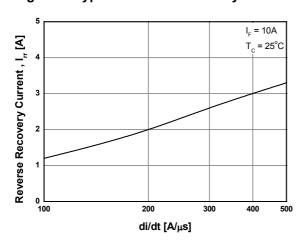
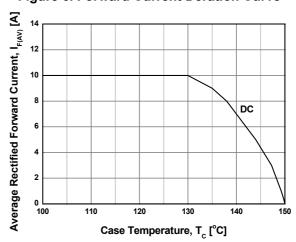



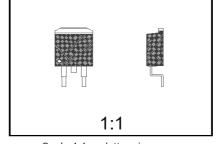
Figure 6. Forward Current Deration Curve



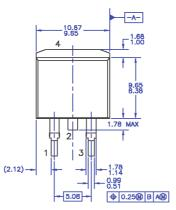
Package Demensions

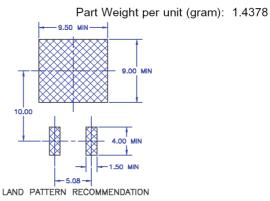
TO-263AB/D²-PAK

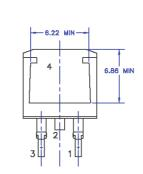


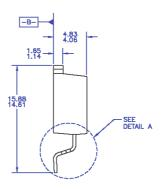


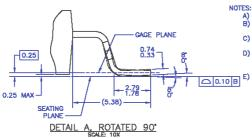
Scale 1:1 on letter size paper Dimensions shown below are in: millimeters











NOTES: UNLESS OTHERWISE SPECIFIED

A) ALL DIMENSIONS ARE IN MILLIMETERS.
B) REFERENCE JEDEC, TO-263, ISSUE D, VARIATION AB, DATED JULY 2003.
C) DIMENSIONING AND TOLERANCING PER ANSI Y14,5M — 1982.
D) LOCATION OF THE PIN HOLE MAY VARY (LOWER LEFT CORNER, LOWER CENTER AND CENTER OF THE PACKAGE).
PRESENCE OF TRIMMED CENTER LEAD IS OPTIONAL.

TO263A02REVD

Dimensions in Millimeters

Ultrafast Recovery Power Rectifier

TRADEMARKS

The following are registered and unregistered trademarks Fairchild Semiconductor owns or is authorized to use and is not intended to be an exhaustive list of all such trademarks.

ACEx™	FAST [®]	ISOPLANAR™	PowerSaver™	SuperSOT™-6
ActiveArray™	FASTr™	LittleFET™	PowerTrench [®]	SuperSOT™-8
Bottomless™	FPS™	MICROCOUPLER™	QFET [®]	SyncFET™
Build it Now™	FRFET™	MicroFET™	QS™	TCM™
CoolFET™	GlobalOptoisolator™	MicroPak™	QT Optoelectronics™	TinyLogic [®]
CROSSVOLT™	GTO™	MICROWIRE™	Quiet Series™	TINYOPTO™
DOME™	HiSeC™	MSX™	RapidConfigure™	TruTranslation™
EcoSPARK™	I ² C™	MSXPro™	RapidConnect™	UHC™
E ² CMOS™	i-Lo™	OCX™	μSerDes™	UltraFET [®]
EnSigna™	ImpliedDisconnect™	OCXPro™	Scalar Pump™	UniFET™
FACT™	IntelliMAX™	OPTOLOGIC [®]	SILENT SWITCHER®	VCX™
FACT Quiet Series™		OPTOPLANAR™	SMART START™	Wire™
Aaraaa tha baard Ara	and the aread TM	PACMAN™	SPM™	
Across the board. Aron	una the world. ""	DODTM	Stoolth TM	

The Power Franchise®

Programmable Active Droop™

POP™ Stealth™ Power247™ SuperFET™ PowerEdge™ SuperSOT™-3

DISCLAIMER

FAIRCHILD SEMICONDUCTOR RESERVES THE RIGHT TO MAKE CHANGES WITHOUT FURTHER NOTICE TO ANY PRODUCTS HEREIN TO IMPROVE RELIABILITY, FUNCTION OR DESIGN. FAIRCHILD DOES NOT ASSUME ANY LIABILITY ARISING OUT OF THE APPLICATION OR USE OF ANY PRODUCT OR CIRCUIT DESCRIBED HEREIN; NEITHER DOES IT CONVEY ANY LICENSE UNDER ITS PATENT RIGHTS, NOR THE RIGHTS OF OTHERS.

LIFE SUPPORT POLICY

FAIRCHILD'S PRODUCTS ARE NOT AUTHORIZED FOR USE AS CRITICAL COMPONENTS IN LIFE SUPPORT DEVICES OR SYSTEMS WITHOUT THE EXPRESS WRITTEN APPROVAL OF FAIRCHILD SEMICONDUCTOR CORPORATION.
As used herein:

1. Life support devices or systems are devices or systems which, (a) are intended for surgical implant into the body, or (b) support or sustain life, or (c) whose failure to perform when properly used in accordance with instructions for use provided in the labeling, can be reasonably expected to result in significant injury to the user

2. A critical component is any component of a life support device or system whose failure to perform can be reasonably expected to cause the failure of the life support device or system, or to affect its safety or effectiveness.

PRODUCT STATUS DEFINITIONS

Definition of Terms

Datasheet Identification	Product Status	Definition
Advance Information	Formative or In Design	This datasheet contains the design specifications for product development. Specifications may change in any manner without notice.
Preliminary	First Production	This datasheet contains preliminary data, and supplementary data will be published at a later date. Fairchild Semiconductor reserves the right to make changes at any time without notice in order to improve design.
No Identification Needed	Full Production	This datasheet contains final specifications. Fairchild Semiconductor reserves the right to make changes at any time without notice in order to improve design.
Obsolete	Not In Production	This datasheet contains specifications on a product that has been discontinued by Fairchild semiconductor. The datasheet is printed for reference information only.

5

Rev. I18

Go

Search:

Home >> Find products >>

FFB20UP30DN

Ultrafast Recovery Power Rectifier

Contents

Features

Qualification Support

- Applications
- Product status/pricing/packaging
- Order Samples

Features

- Ultrafast with Soft Recovery : < 45ns(@I_F=10A)
- High Reverse Voltage : V_{RRM} = 300V
- Avalanche Energy Rated
- Planar Construction

back to top

Applications

- General purpose
- Switching Mode Power Supply
- Free-wheeling diode for motor application
- Power switching circuits

back to top

Product status/pricing/packaging



BUY

Datasheet Download this datasheet



e-mail this datasheet



This page Print version

Related Links

Request samples

How to order products

Product Change Notices (PCNs)

Support

Sales support

Quality and reliability

Design center

Product	Product status	Pb-free Status	Pricing*	Package type	Leads	Packing method	Package Marking Convention**
FFB20UP30DNTM	Full Production	Full Production	\$1.20	TO-263(D2PAK)	2	TAPE REEL	Line 1: \$Y (Fairchild logo) & Z (Asm. Plant Code) &E& 3 (3-Digit Date Code) Line 2: F20UP30DN
							Line 1: \$Y (Fairchild logo)

FFB20UP30DNTPTM	Full Production	Full Production	\$1.08	TO-263(D2PAK)	2	TADE DEEL	& Z (Asm. Plant Code) &E& 3 (3-Digit Date Code) <u>Line 2:</u> F20UP30DN
-----------------	-----------------	--------------------	--------	---------------	---	-----------	--

^{*} Fairchild 1,000 piece Budgetary Pricing
** A sample button will appear if the part is available through Fairchild's on-line samples program. If there is no sample button, please contact a Fairchild distributor to obtain samples



Indicates product with Pb-free second-level interconnect. For more information click here.

Package marking information for product FFB20UP30DN is available. Click here for more information .

back to top

Qualification Support

Click on a product for detailed qualification data

Product
FFB20UP30DNTM
FFB20UP30DNTPTM

back to top

© 2007 Fairchild Semiconductor



Products | Design Center | Support | Company News | Investors | My Fairchild | Contact Us | Site Index | Privacy Policy | Site Terms & Conditions | Standard Terms & Conditions |