

SBR20A45CT SBR20A45CTF SBR20A45CTI SBR20A45CTB

Super Barrier Rectifier ™

Using state-of-the-art SBR IC process technology, the following features are made possible in a single device:

Major ratings and characteristics

major ramige arra erraractoriones		
Characteristics	Values	Units
I _{F(AV)} Rectangular Waveform	20	Α
V_{RRM}	45	V
V _F @10A, Tj=125 ^O C	0.41	V, typ
Tj (operating/storage)	-65 to 150	°C

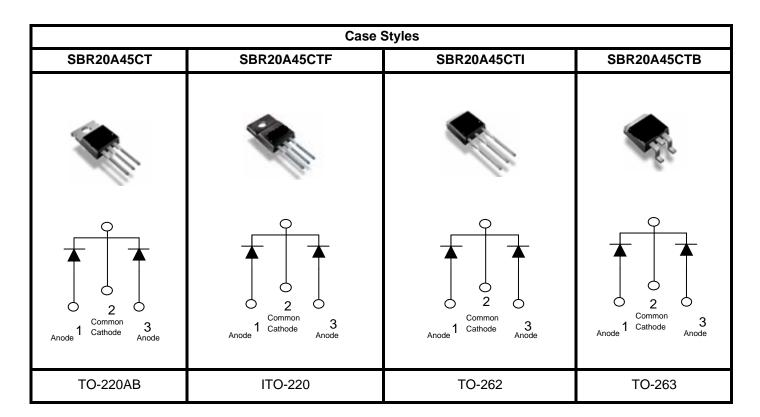
Device optimized for low forward voltage drop to maximize efficiency in Power Supply applications

ELECTRICAL:

- * Low Forward Voltage Drop
- * Reliable High Temperature Operation
- * Super Barrier Design
- * Softest, fast switching capability
- * 150°C Operating Junction Temperature

MECHANICAL:

* Molded Plastic TO-220AB, TO-262, TO-263, and ITO-220 packages





Maximum Ratings and Electrical Characteristics

SBR20A45CT SBR20A45CTF SBR20A45CTI SBR20A45CTB

Volts

mΑ

mΑ

V/uS

°C/W

οС

(at 25°C unless otherwise specified) SYMBOL **UNITS** DC Blocking Voltage V_{RM} Working Peak Reverse Voltage 45 Volts V_{RWM} Peak Repetitive Reverse Voltage V_{RRM} Average Rectified Forward Current (Rated V_R-20Khz Square Wave) - 50% duty I_{o} 20 **Amps** cycle Peak Forward Surge Current - 1/2 60hz 180 I_{FSM} **Amps** Peak Repetitive Reverse Surge Current 3 I_{RRM} Amps

 V_{F}

 I_R^*

dv/dt

 $R\theta_{JC}$

 T_J

Тур

Тур

Max

0.50

0.60

0.47

Max

0.5

100

10,000

2

4

-65 to +150

NOTE: Dice are available for customer applications.

Operating and Storage Junction Temperature

Maximum Thermal Resistance JC (per leg) Package = TO-220AB, TO-262, & TO-263

Instantaneous Forward Voltage (per leg)

Maximum Instantaneous Reverse Current at

Maximum Rate of Voltage Change

(2uS-1Khz)

Rated V_{RM}

 $T_1 = 25^{\circ}C$

 $T_{J} = 125^{\circ}C$

(at Rated V_R)

Package = ITO-220

 $I_F = 10A; T_J = 25^{\circ}C$

 $I_F = 20A; T_J = 25^{\circ}C$

 $I_F = 10A; T_J = 125^{\circ}C$

^{*} Pulse width < 300 uS, Duty cycle < 2%



SBR20A45CT SBR20A45CTF SBR20A45CTI SBR20A45CTB

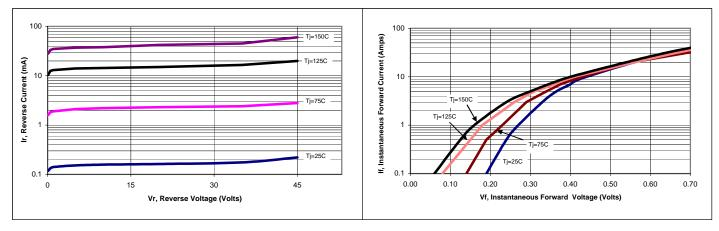


Figure 1: Typical Reverse Current

Figure 2: Typical Forward Voltage

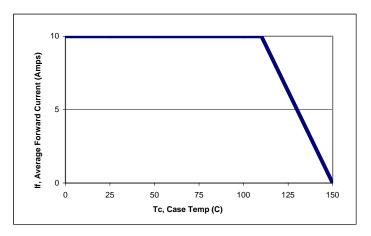


Figure 3: Current Derating, Case

APD SEMICONDUCTOR reserves the right to make changes without further notice to any products herein. APD SEMICONDUCTOR makes no warranty, representation or guarantee regarding the suitability of its products for any particular purpose, nor does APD SEMICONDUCTOR assume any liability arising out of the application or use of any product or circuit, and specifically disclaims any and all liability, including without limitation special, consequential or incidental damages. "Typical" parameters which may be provided in APD SEMICONDUCTOR data sheets and/or specifications can and do vary in different applications and actual performance may vary over time. All operating parameters, including "Typicals" must be validated for each customer application by customer's technical experts. APD SEMICONDUCTOR does not convey any license under its patent rights nor the rights of others. APD SEMICONDUCTOR products are not designed, intended, or authorized for use as components in systems intended for surgical implant into the body, or other applications intended to support or sustain life, or for any other application in which the failure of the APD SEMICONDUCTOR product could create a situation where personal injury or death may occur. Should Buyer purchase or use APD SEMICONDUCTOR products for any such unintended or unauthorized application, Buyer shall indemnify and hold APD SEMICONDUCTOR and its officers, employees, subsidiaries, affiliates, and distributors harmless against all claims, costs, damages, and expenses, and reasonable attorney fees arising out of, directly or indirectly, any claim of personal injury or death associated with such unintended or unauthorized use, even if such claim alleges that APD SEMICONDUCTOR was negligent regarding the design or manufacture of the part.



1 Lagoon Drive, Suite 410, Redwood City, CA 94065, USA Ph: 650 508 8896 FAX: 650 508 8865 Homepage: www.apdsemi.com email: info@apdsemi.com